



Round of 16 - Match 42 30 January 2024 19:00 Kick Off Education City Stadium

POST MATCH SUMMARY REPORT

Match Summary - Teams

·對近期的

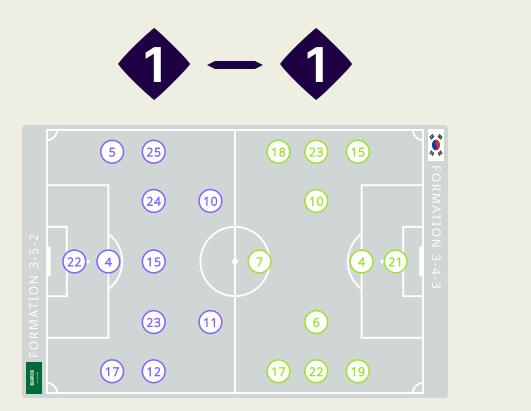
Saudi Arabia

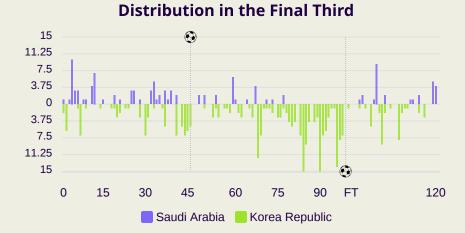
STARTING

- 22 GK AHMED ALKASSAR **95'** 4 DF ALI LAJAMI
 5 DF ALI ALBULAYHI
- 🙁 10 FW SALEM ALDAWSARI (C) 🛛 🖊 84'
- 🙁 11 FW SALEH ALSHEHRI 🛛 🖊 45'
- 12 DF SAUD ABDULHAMID
- 🙁 15 MF ABDULLAH ALKHAIBARI 🛛 🖊 105'
- 🙁 17 DF HASSAN ALTAMBAKTI 🔰 108'
- 23 MF MOHAMED KANNO
- 24 MF NASSER ALDAWSARI + 72'
- 🙁 25 MF MOHAMMED ALBURAYK 🛛 🖊 89' 📒 121'

SUBSTITUTES

- S 1 GK MOHAMMED ALYAMI
 21 GK RAGHED NAJJAR
- 🙁 2 DF FAWAZ ALYAMI
- 3 DF AWN ALSALULI 105'
- 🕙 🥚 6 MF EID ALMUWALLAD 👚 72' 📒 113'
- Ø 7 MF MUKHTAR ALI
- 8 MF ABDULELAH ALMALKI
- 9 FW FERAS ALBRIKAN
- 🙁 13 DF HASSAN KADESH 1 1 1 1 1
- 14 FW TALAL HAJI
- 🙁 16 MF SAMI ALNAJI (🕇 108')
- 🙁 18 FW ABDULRAHMAN GHAREEB 🕇 84'
- 19 DF RAYAN HAMED
- 🙁 20 FW ABDULLAH RADIF 1 🔂 45' 🚱 46'
- 26 MF FAISAL ALGHAMDI





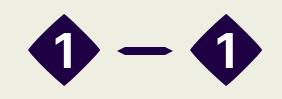


STARTING JO Hyeonwoo GK 21 🙁 **↓ 117'** KIM Minjae DF 4 \bigotimes **4 104'** HWANG Inbeom MF 6 (C) SON Heungmin MF 7 \bigotimes **↓ 64'** LEE Jaesung MF 10 \otimes JUNG Seunghyun DF 15 **↓** 64' JEONG Wooyeong MF 17 🙁 **↓** 54' **114'** LEE Kangin MF 18 🙁 KIM Younggwon DF 19 (48' SEOL Youngwoo DF 22 (🔍 KIM Taehwan DF 23 🙁

SUBSTITUTES

KIM Seunggyu GK 1 SONG Bumkeun GK 12 LEE Kije DF 2 (\otimes) KIM Jinsu DF 3 \bigotimes ↑ 64' PARK Yongwoo MF 5 \bigotimes HONG Hyunseok MF 8 **104** CHO Guesung FW 9 ⊕ 90+9' **1** 64' (\otimes) HWANG Heechan MF 11 **↑** 54' \otimes LEE Soonmin MF 13 MOON Seonmin MF 14 PARK Jinseob MF 16 **117** OH Hyeongyu FW 20 \otimes KIM Jusung DF 24 8 KIM Jisoo DF 25 YANG Hyunjun MF 26

Match Summary - Key Statistics

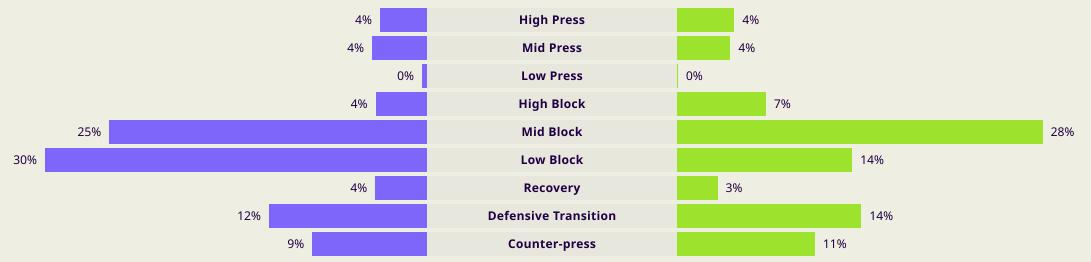




	Po	ssession	
Total	39.9% 10.1%	50%	Total
1		Goals	1
14 (4)	Attempts	at Goal (On Target)	21 (7)
564 (453)	Total Pa	sses (Complete)	750 (647)
80 %	Pass	Completion %	86 %
71	Comple	ted Line Breaks	139
1	Defens	ive Line Breaks	22
81	Reception	s in the Final Third	233
10		Crosses	41
9	Ball	Progressions	8
355 (55)	Defensive Pressure	s Applied (Direct Pressures)	220 (50)
91	Forc	ed Turnovers	71
85	Se	cond Balls	110
152.6 km	Total D	stance Covered	151 km
7.9 km	Zone 4 – Low Spe	ed Sprinting: 20-25 km/h	8 km



OUT OF POSSESSION



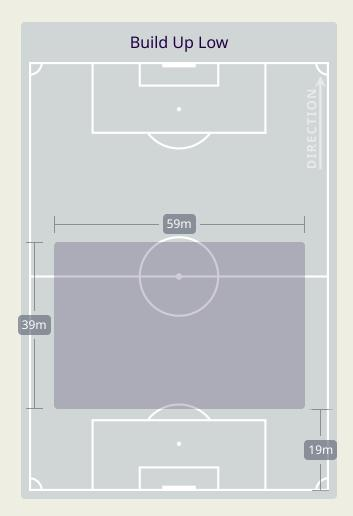


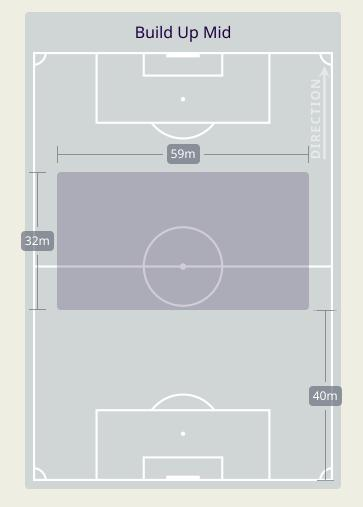
IN POSSESSION

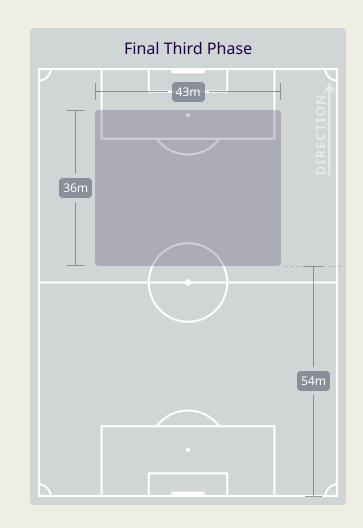
Saudi Arabia v Korea Republic



In Possession Line Height & Team Length

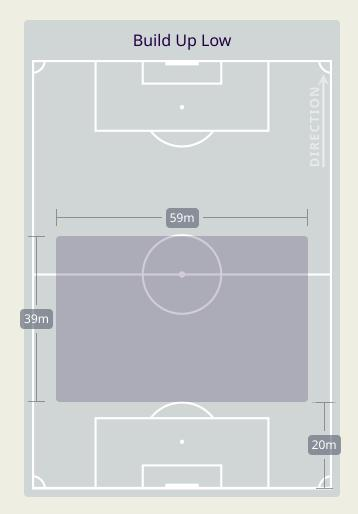


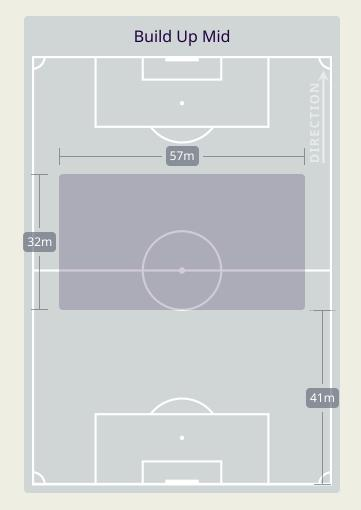


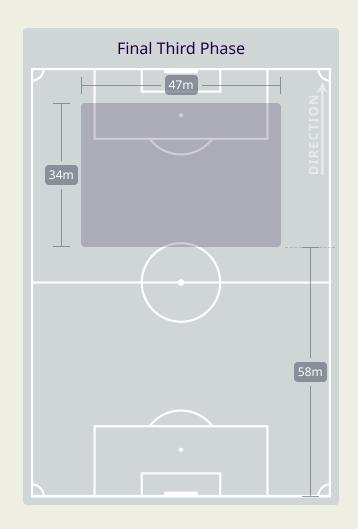


In Possession Line Height & Team Length



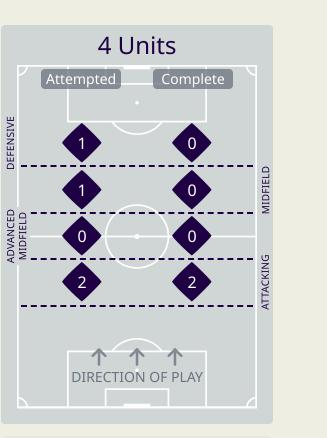




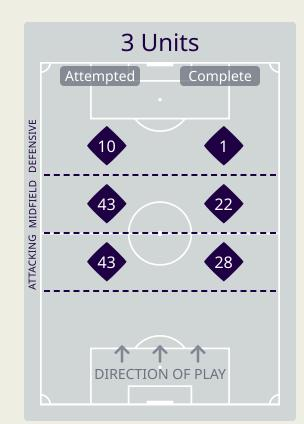


Line Breaks

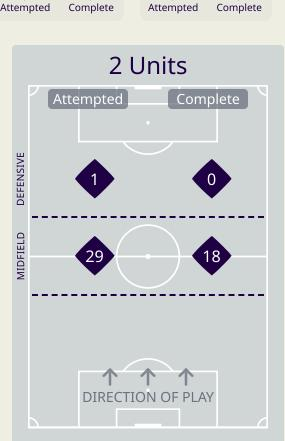
Saudi Arabia



Attempted Line Breaks	4
Inside Shape	4
Outside Shape	0



Attempted Line Breaks	96
Inside Shape	72
Outside Shape	24



Attempted Line Breaks	30
Inside Shape	23
Outside Shape	7

Attempted Line Breaks

37 21 Attempted Complete Attempted

52 14 Attempted Complete

36

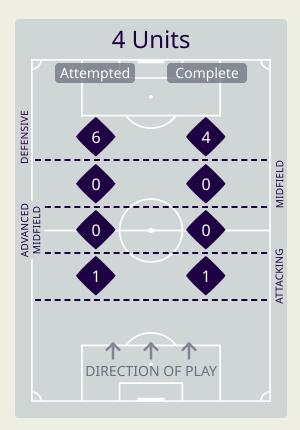
Λ

Attempted Line Breaks

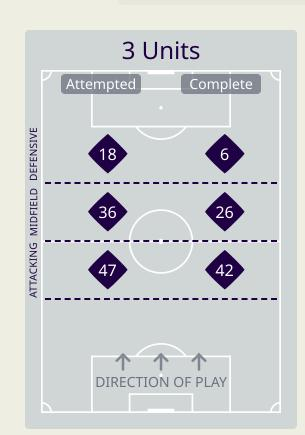
187

Line Breaks

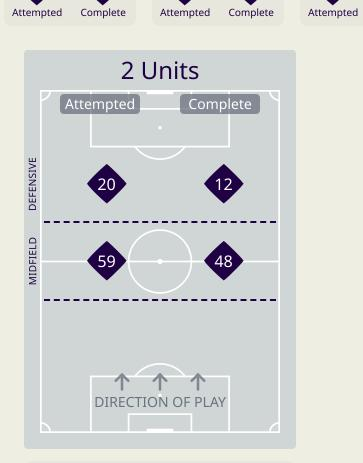




reaks 7
3
4



Attempted Line Breaks	101
Inside Shape	50
Outside Shape	51



83

38

75

Λ

26

Complete

57

Attempted Line Breaks	79
Inside Shape	31
Outside Shape	48

Line Breaks

						4 U	nits		3 Units			2 L	nits	Direction			Distribution Type		
#	Player	Line Breaks Attempted	Line Breaks Completed	Line Break Completion %	Attacking Line	Attacking Midfield Line	Midfield Line	Defensive Line	Attacking Line	Midfield Line	Defensive Line	Midfield Line	Defensive Line	Through	Around	Over	Pass	Cross	Ball Progression
22	AHMED ALKASSAR	13	3	23%	1				5	5		2			2	11	13		
4	ALI LAJAMI	8	6	75%					5	1		2		2	3	3	7		1
5	ALI ALBULAYHI	32	22	68%	1				15	8	1	7		9	15	8	30		2
10	SALEM ALDAWSARI	7	6	85%				1		5	1			4	3		6		1
11	SALEH ALSHEHRI	1							1					1			1		
12	SAUD ABDULHAMID	6	1	16%			1		1	2	1		1	2		4	6		
15	ABDULLAH ALKHAIBARI	17	11	64%					7	4		6		7	5	5	17		
17	HASSAN ALTAMBAKTI	10	5	50%					4	3	1	2			5	5	10		
23	MOHAMED KANNO	7	3	42%					1	2	2	2		5		2	7		
24	NASSER ALDAWSARI	5	2	40%						2	1	2		2	2	1	4	1	
25	MOHAMMED ALBURAYK	17	8	47%					3	6	3	5		3	4	10	16	1	
3	AWN ALSALULI																		
6	EID ALMUWALLAD	1	1	100%								1		1			1		
13	HASSAN KADESH	3								3				1		2	3		
16	SAMI ALNAJI	1	1	100%					1						1		1		
18	ABDULRAHMAN GHAREEB	1	1	100%						1						1	1		
20	ABDULLAH RADIF	1	1	100%						1					1		1		

Line Breaks



						4 U	nits		3 Units			2 U	nits	Direction			Distribution Type		
#	Player	Line Breaks Attempted	Line Breaks Completed	Line Break Completion %		Attacking Midfield Line	Midfield Line	Defensive Line	Attacking Line	Midfield Line	Defensive Line	Midfield Line	Defensive Line	Through	Around	Over	Pass	Cross	Ball Progression
21	JO Hyeonwoo	2	1	50%					1			1			1	1	2		
4	KIM Minjae	22	19	86%	1				14	1	1	5		6	11	5	22		
6	HWANG Inbeom	34	25	73%				1	5	8	3	17		11	10	13	33		1
7	SON Heungmin	11	9	81%				1		4		4	2	3	7	1	10	1	
10	LEE Jaesung	2	2	100%						1		1		1	1		2		
15	JUNG Seunghyun	16	10	62%					6	4	2	2	2		10	6	16		
17	JEONG Wooyeong	3	1	33%							3			2	1		3		
18	LEE Kangin	12	7	58%						1	1	4	6	3	3	6	8	4	
19	KIM Younggwon	26	22	84%				1	12	3	3	7		6	16	4	26		
22	SEOL Youngwoo	16	11	68%					3	2	1	3	7	6	6	4	16		
23	KIM Taehwan	20	13	65%				2	1	9	3	5		1	8	11	18	1	1
5	PARK Yongwoo	10	9	90%					2	1		6	1	4	3	3	10		
8	HONG Hyunseok																		
9	CHO Guesung																		
11	HWANG Heechan	13	10	76%				1	3	2	1	4	2	4	6	3	13		
16	PARK Jinseob																		

Passing Networks

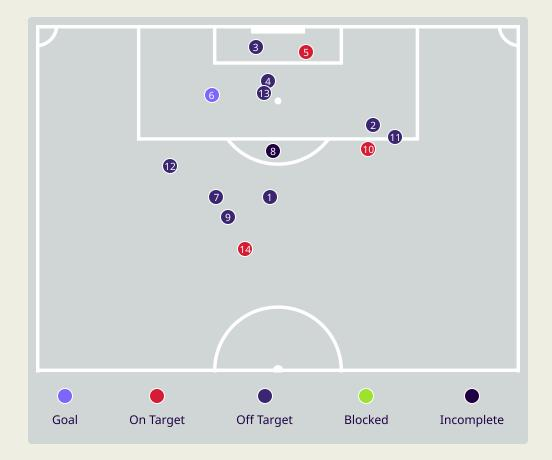
# Passes From \downarrow to \rightarrow	AHMED ALKASSAR	ALI LAJAMI	ALI ALBULAYHI	SALEM ALDAWSARI	SALEH	SAUD ABDULHAMID	ABDULLAH	HASSAN ALTAMBAKTI	MOHAMED KANNO	NASSER ALDAWSARI	MOHAMMED ALBURAYK	AWN ALSALULI	EID ALMUWALLAD	HASSAN KADESH	SAMI ALNAJI	ABDULRAHMAN GHAREEB		Τοι	p 5 Player to Player Passers	
	ALKASSAR			ALDAWSARI	ALSHEHRI	ABDULHAMID	ALKHAIBARI	ALTAMBAKTI	KANNO	ALDAWSARI	ALBURAYK		ALMUWALLAD	KADESH			RADIF	Player	Passed To	% of Total Team Passes
22 AHMED ALKASSAR		12	12			1	1	4		1		5			1			ALI LAJAMI	ALI ALBULAYHI	4.8%
4 ALI LAJAMI	6		21		2	5	8	20	4	1	1							HASSAN		4.00/
5 ALI ALBULAYHI	5	13		2			13	1	2	8	10		3	4		2		ALTAMBAKTI	ALI LAJAMI	4.8%
10 SALEM ALDAWSARI			0		3	3	1	1	4		4						3	ALI LAJAMI	HASSAN ALTAMBAKTI	4.6%
11 SALEH ALSHEHRI				2		0	1	1		1								ALI ALBULAYHI	ABDULLAH	29/
12 SAUD ABDULHAMID		1		1	0		2	7	8							3		ALI ALDULAT HI	ALKHAIBARI	3%
15 ABDULLAH ALKHAIBARI	1	7	10	4	2	2		2	4	2	6		3	1		1	1	ALI ALBULAYHI	ALI LAJAMI	3%
17 HASSAN ALTAMBAKTI	3	21	2	2		3	3		2				1							
23 MOHAMED KANNO	2	4		3	1	9	8	4		2	0		1	1	2	2				
24 NASSER ALDAWSARI		1	4			1	4		1		7									
25 MOHAMMED ALBURAYK		2	7	4			5		2	4							1			
3 AWN ALSALULI			1			1					0		0							
6 EID ALMUWALLAD			4			1	2	1	2		0	0		3		1				
13 HASSAN KADESH		1	3				3		1				2		1	4				
16 SAMI ALNAJI									1			1	0	1		1	1			
18 ABDULRAHMAN GHAREEB		1	1			3			3				2	3	1					
20 ABDULLAH RADIF				2			1						1			0				

Passing Networks



# Passes From \downarrow to \rightarrow	JO	KIM Minjae	HWANG	SON	LEE	JUNG	JEONG	LEE Kangin	КІМ	SEOL	кім	PARK	HONG	сно	HWANG	PARK	Т	Top 5 Player to Player Passers	
	Hyeonwoo		Inbeom	Heungmin	Jaesung		Wooyeong	<u> </u>	founggwon		Taehwan	Yongwoo	Hyunseok	Guesung	Heechan	Jinseob	Player	Passed To	% of Total Team Passes
21 JO Hyeonwoo		9	0			2			6	3	1	1					KIM Minjae	KIM	3.7%
4 KIM Minjae	3		11	6	6	10	1	8	23	2	8	4			2		Rivi Willijae	Younggwon	3.776
6 HWANG Inbeom		3		7	6	4	6	7	9	12	9	9			6		KIM Younggwon	KIM Minjae	2.9%
7 SON Heungmin			12		1			4	1	3	7	2		1	4		KIM	SEOL	0.19/
10 LEE Jaesung		6	8	1		5	1	2	5	2	1						Younggwon	Youngwoo	2.1%
15 JUNG Seunghyun		10	1	1	1		0	11			4						PARK Yongwoo	KIM Taehwan	2.1%
17 JEONG Wooyeong	1		12		2			0	3	4							HWANG	SEOL	1.09/
18 LEE Kangin		4	3	3	5	6	0		3	4	9	3			4		Inbeom	Youngwoo	1.9%
19 KIM Younggwon	8	18	4	2	3	2	7	1		13		6	4		10				
22 SEOL Youngwoo		5	9	3	5		6	4	7		1	7	2	2	7				
23 KIM Taehwan	1	5	2	8	2	1		11	1	1		3	1	3		2			
5 PARK Yongwoo	1	8	5	2				7	6	9	13		1		2				
8 HONG Hyunseok				1				1	3	1		3		0	0				
9 CHO Guesung			3								1	1	1		1	0			
11 HWANG Heechan		1	2	4	1			2	1	9	1			2		0			
16 PARK Jinseob	1								1				1						





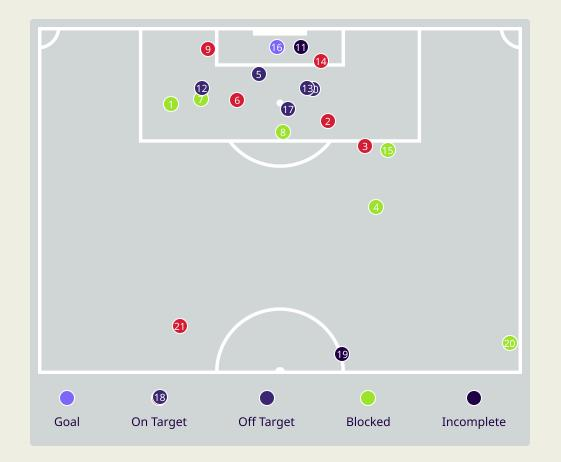






Time	Player	Outcome	Body Part	Delivery Type
12	15 ABDULLAH ALKHAIBARI	Off Target	Left Foot	Loose Ball
28	11 SALEH ALSHEHRI	Off Target	Right Foot	Pass
40	11 SALEH ALSHEHRI	Off Target	Head	Corner
40	4 ALI LAJAMI	Off Target	Head	Loose Ball
40	10 SALEM ALDAWSARI	On Target - Goal Prevented	Head	Other
45	20 ABDULLAH RADIF	On Target - Goal	Left Foot	Pass
49	25 MOHAMMED ALBURAYK	Deflected Off Target - Defensive Event	Right Foot	Freekick
49	24NASSER ALDAWSARI	Incomplete	Right Foot	Loose Ball
53	23 MOHAMED KANNO	Off Target	Right Foot	Pass
61	15 ABDULLAH ALKHAIBARI	On Target - Saved	Right Foot	Loose Ball
67	20 ABDULLAH RADIF	Off Target	Right Foot	Pass
78	23 MOHAMED KANNO	Off Target	Right Foot	Pass
103	20 ABDULLAH RADIF	Off Target	Right Foot	Cross
122	20 ABDULLAH RADIF	On Target - Saved	Right Foot	Pass





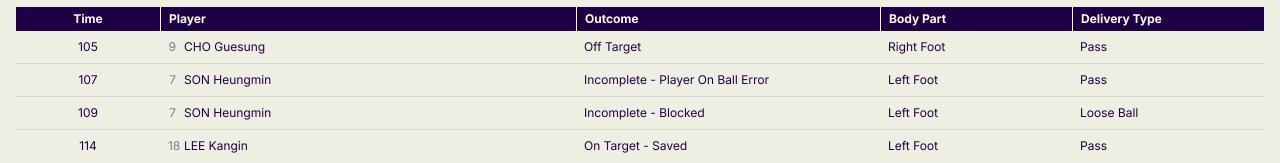






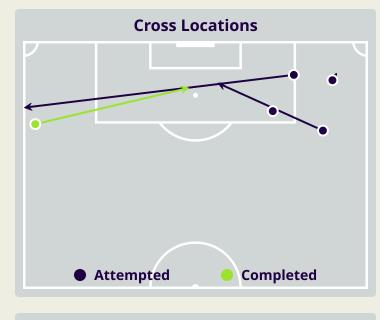
Time	Player	Outcome	Body Part	Delivery Type
19	7 SON Heungmin	Incomplete - Blocked	Right Foot	Pass
25	7 SON Heungmin	On Target - Saved	Right Foot	Pass
30	7 SON Heungmin	On Target - Saved	Right Foot	Loose Ball
37	18 LEE Kangin	Incomplete - Blocked	Left Foot	Pass
81	4 KIM Minjae	Off Target	Head	Corner
85	6 HWANG Inbeom	On Target - Saved	Right Foot	Cross
85	22 SEOL Youngwoo	Incomplete - Blocked	Right Foot	Cross
85	7 SON Heungmin	Incomplete - Blocked	Left Foot	Loose Ball
86	22 SEOL Youngwoo	On Target - Saved	Head	Cross
88	5 PARK Yongwoo	Off Target	Head	Cross
92	9 CHO Guesung	Incomplete	Head	Cross
94	11 HWANG Heechan	Off Target	Left Foot	Pass
95	5 PARK Yongwoo	Off Target	Right Foot	Freekick
97	4 KIM Minjae	On Target - Saved	Head	Corner
98	7 SON Heungmin	Incomplete - Blocked	Left Foot	Pass
98	9 CHO Guesung	On Target - Goal	Head	Pass
102	11 HWANG Heechan	Off Target	Left Foot	Cross





5

Crosses (Open Play)



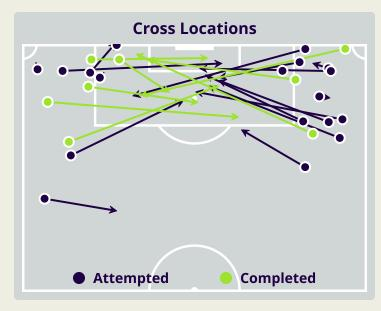


Delivery Type Inswing Outswing 1 Driven Lofted 3 Cutback Push Cross 1 Total 2 0 1 3 4 Attempted Completed **Most Crosses Attempted** 3 SAUD ABDULHAMID RIGHT MIDFIELD

#	Player	Inswing	Outswing	Driven	Lofted	Cutback	Push Cross	Total Attempted
22	AHMED ALKASSAR							
4	ALI LAJAMI							
5	ALI ALBULAYHI							
10	SALEM ALDAWSARI							
11	SALEH ALSHEHRI							
12	SAUD ABDULHAMID				2		1	3
15	ABDULLAH ALKHAIBARI							
17	HASSAN ALTAMBAKTI							
23	MOHAMED KANNO							
24	NASSER ALDAWSARI				1			1
25	MOHAMMED ALBURAYK							
3	AWN ALSALULI							
6	EID ALMUWALLAD							
13	HASSAN KADESH		1					1
16	SAMI ALNAJI							
18	ABDULRAHMAN GHAREEB							
20	ABDULLAH RADIF							

Saudi Arabia

Crosses (Open Play)





Inswing 8 Outswing 4 Driven 4 Lofted 6 Cutback Push Cross 5 Total 14 21 28 0 7 Attempted Completed 28 8 **Most Crosses Attempted**

Delivery Type

LEE Kangin RIGHT WINGER

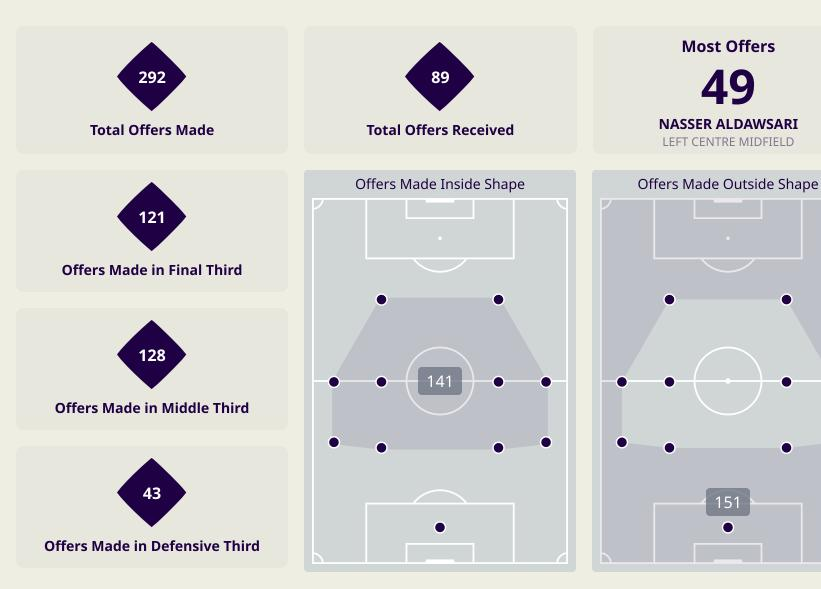
		NUI	ea	ĸe	pu	DIIC	Į,	
#	Player	Inswing	Outswing	Driven	Lofted	Cutback	Push Cross	Total Attempted
21	JO Hyeonwoo							
4	KIM Minjae							
6	HWANG Inbeom		1					1
7	SON Heungmin	2						2
10	LEE Jaesung							
15	JUNG Seunghyun							
17	JEONG Wooyeong							
18	LEE Kangin	4	1		1		1	7
19	KIM Younggwon							
22	SEOL Youngwoo	1	1	1	2			5
23	KIM Taehwan	1		3	3			7
5	PARK Yongwoo		1					1
8	HONG Hyunseok							
9	CHO Guesung						2	2
11	HWANG Heechan					1	2	3
16	PARK Jinseob							

Korea Republic



Offering to Receive

Saudi Arabia



#	Player	Offers Made	Offers Received	% Made & Received
22	AHMED ALKASSAR	4	4	100%
4	ALI LAJAMI	1	1	100%
5	ALI ALBULAYHI	4	2	50%
10	SALEM ALDAWSARI	36	10	27.8%
11	SALEH ALSHEHRI	25	5	20%
12	SAUD ABDULHAMID	21	7	33.3%
15	ABDULLAH ALKHAIBARI	26	11	42.3%
17	HASSAN ALTAMBAKTI	4	2	50%
23	MOHAMED KANNO	27	8	29.6%
24	NASSER ALDAWSARI	49	7	14.3%
25	MOHAMMED ALBURAYK	34	11	32.4%
3	AWN ALSALULI	0	0	0%
6	EID ALMUWALLAD	8	2	25%
13	HASSAN KADESH	8	5	62.5%
16	SAMI ALNAJI	13	3	23.1%
18	ABDULRAHMAN GHAREEB	13	7	53.8%
20	ABDULLAH RADIF	19	4	21.1%

Offering to Receive

Korea Republic

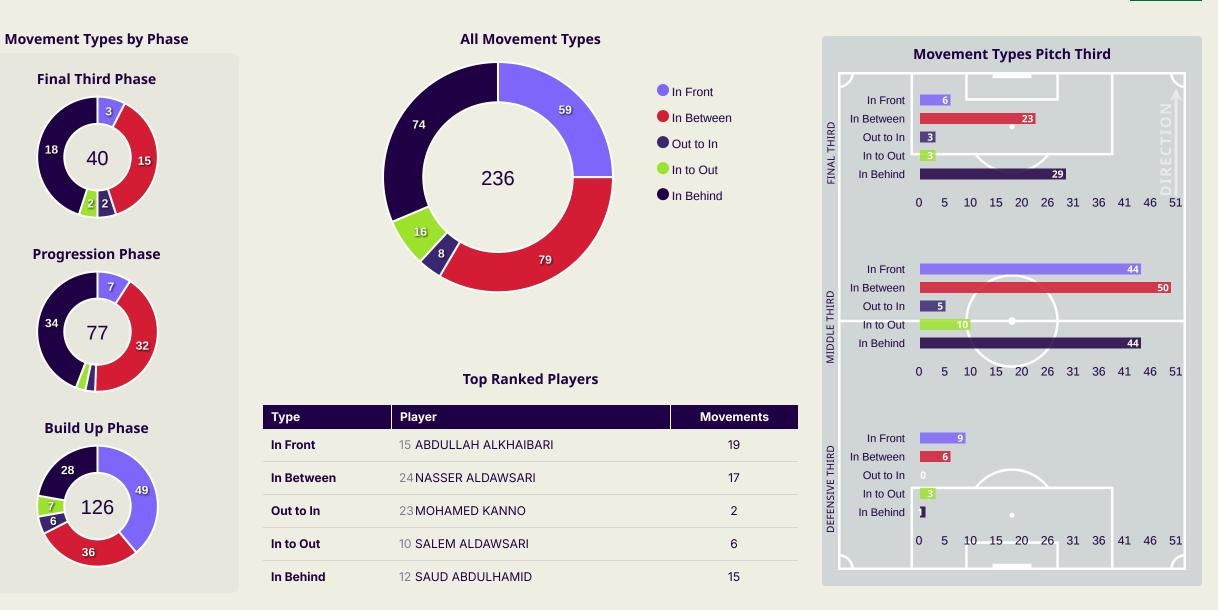


		Most Offers	# Player	Offers Made	Offers Received	% Made & Received
465	189	84	21 JO Hyeonwoo	7	3	42.9%
		HWANG Inbeom	4 KIM Minjae	7	4	57.1%
Total Offers Made	Total Offers Received	LEFT CENTRE MIDFIELD	6 HWANG Inbeom	84	40	47.6%
	Offers Made Inside Shape	Offers Made Outside Shape	7 SON Heungmin	49	18	36.7%
237			10 LEE Jaesung	24	10	41.7%
			15 JUNG Seunghyun	3	2	66.7%
Offers Made in Final Third			17 JEONG Wooyeong	43	18	41.9%
	• •	• •	18 LEE Kangin	55	24	43.6%
100			19 KIM Younggwon	5	3	60%
190	-• • <u>229</u> • •		22 SEOL Youngwoo	48	23	47.9%
Offers Made in Middle Third			23 KIM Taehwan	13	3	23.1%
	• • •	• • • •	5 PARK Yongwoo	24	12	50%
			8 HONG Hyunseok	15	2	13.3%
38		236	9 CHO Guesung	25	5	20%
Offers Made in Defensive Third			11 HWANG Heechan	62	22	35.5%
			16 PARK Jinseob	1	0	0%

Movement to Receive

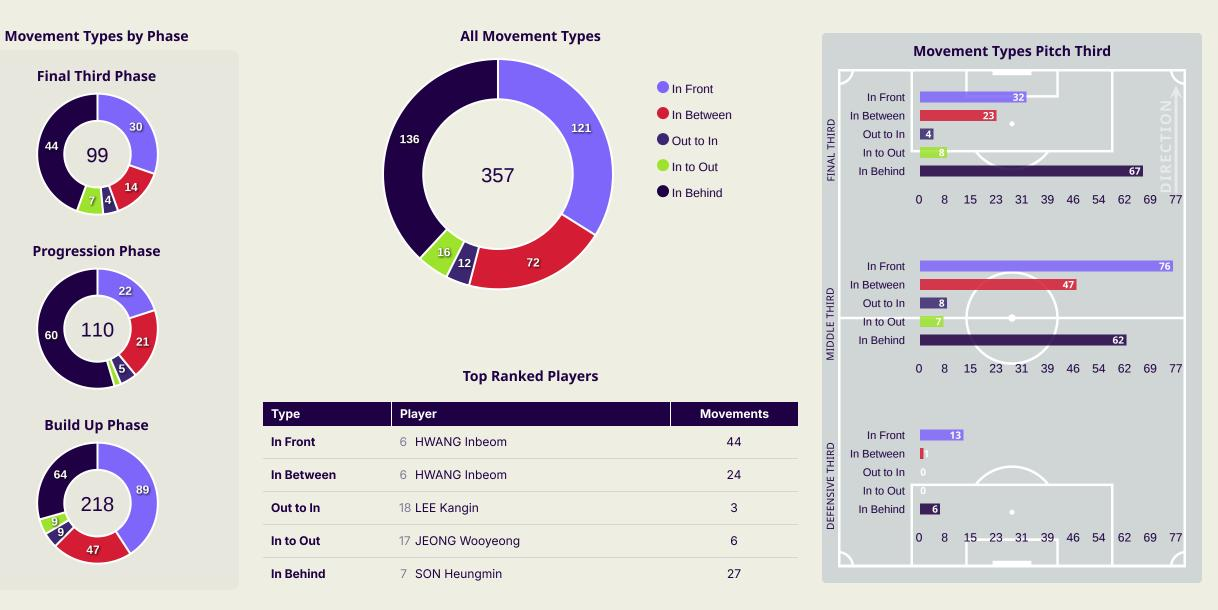
18

SENNI SENNI Saudi Arabia



Movement to Receive



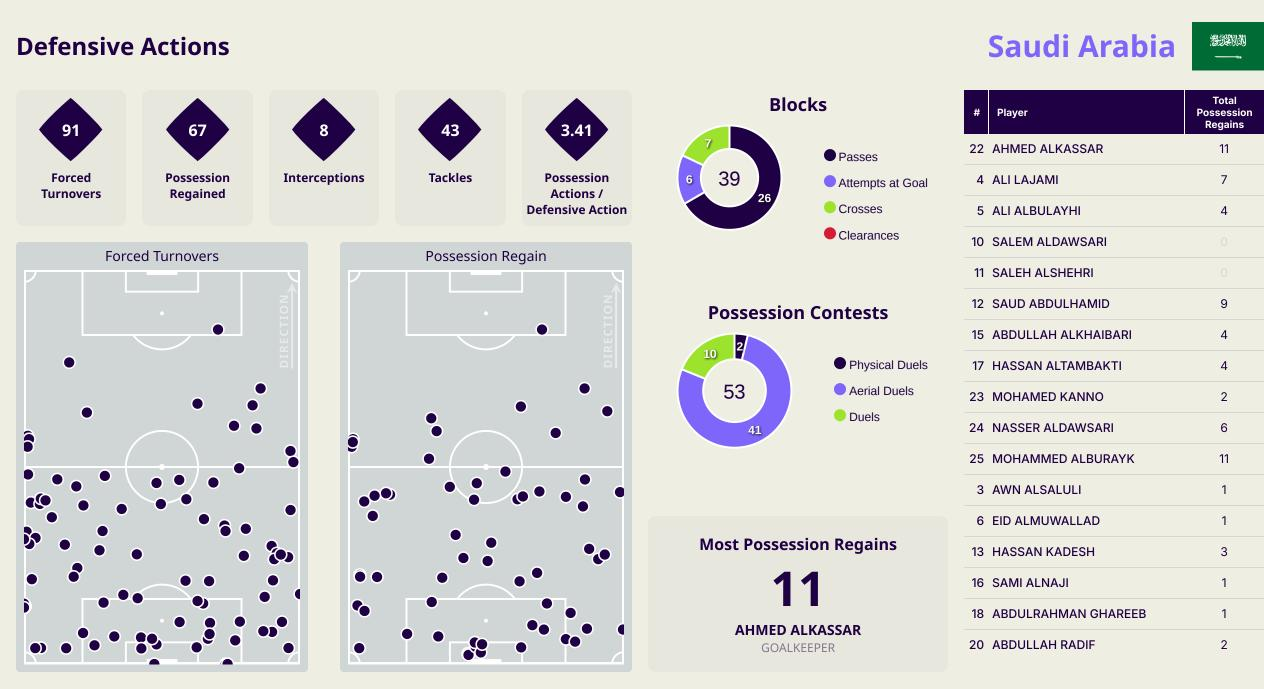




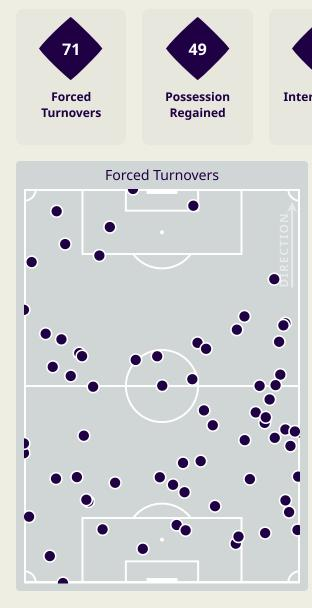
OUT OF POSSESSION

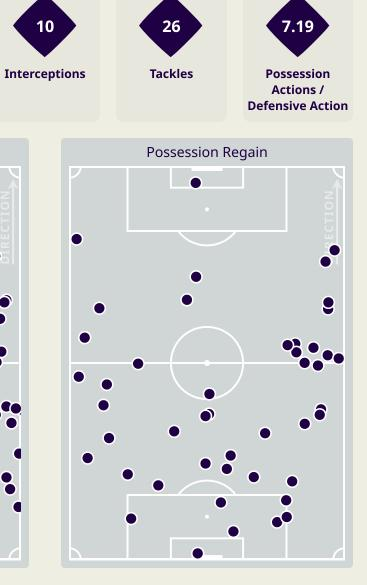
Saudi Arabia v Korea Republic





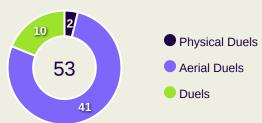
Defensive Actions







Possession Contests



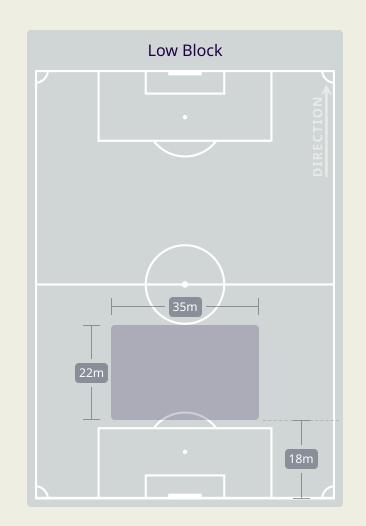
Most Possession Regains

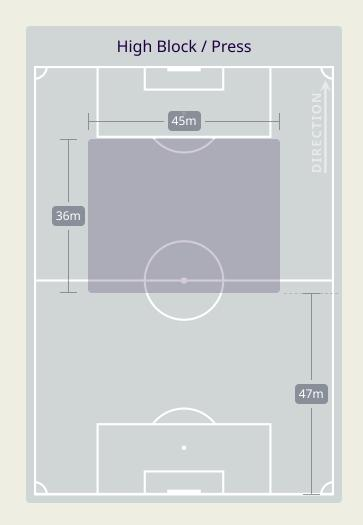
10 KIM Minjae CENTRE BACK

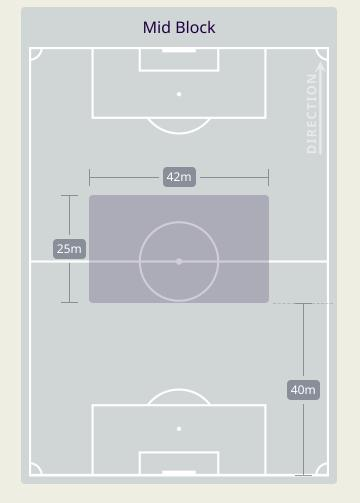
#	Player	Total Possession Regains
21	JO Hyeonwoo	4
4	KIM Minjae	10
6	HWANG Inbeom	2
7	SON Heungmin	
10	LEE Jaesung	4
15	JUNG Seunghyun	7
17	JEONG Wooyeong	
18	LEE Kangin	2
19	KIM Younggwon	7
22	SEOL Youngwoo	4
23	KIM Taehwan	3
5	PARK Yongwoo	4
8	HONG Hyunseok	
9	CHO Guesung	
11	HWANG Heechan	2
16	PARK Jinseob	

Korea Republic

Defensive Line Height & Team Length

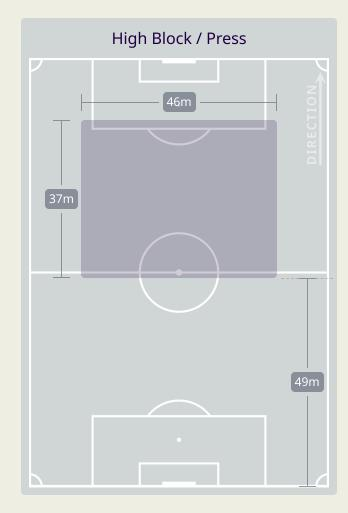


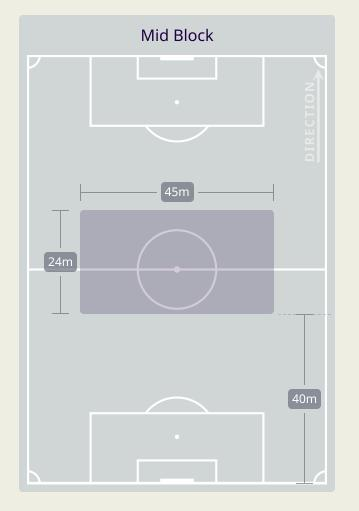


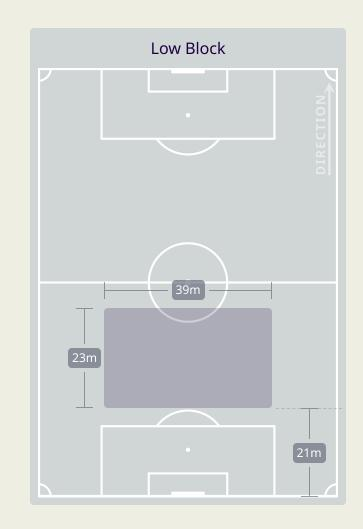


Defensive Line Height & Team Length





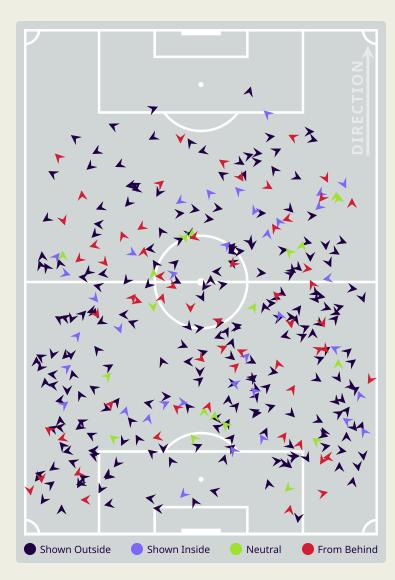




Defensive Pressure

Saudi Arabia



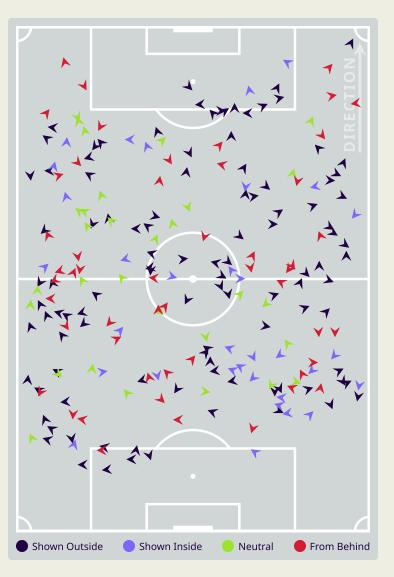




Most Direct Pressures 8 HASSAN ALTAMBAKTI RIGHT BACK

Most Direct Pressures

B LEE Kangin RIGHT WINGER





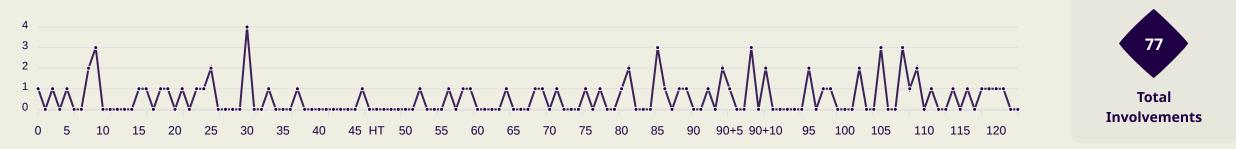
GOALKEEPING

Saudi Arabia v Korea Republic

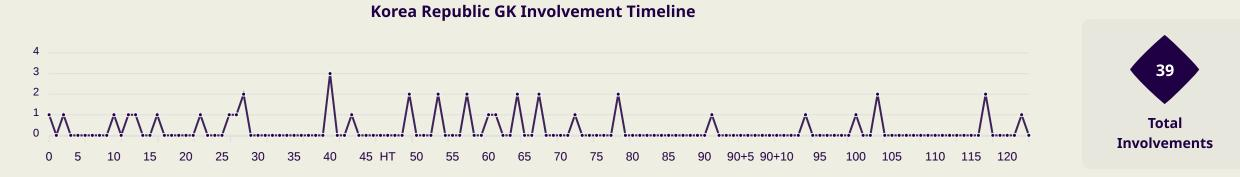


Goalkeeping Involvement



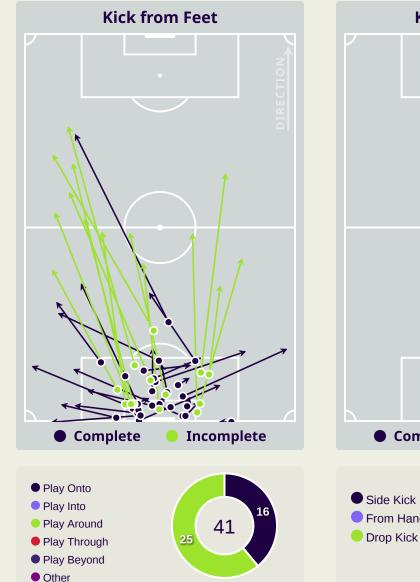




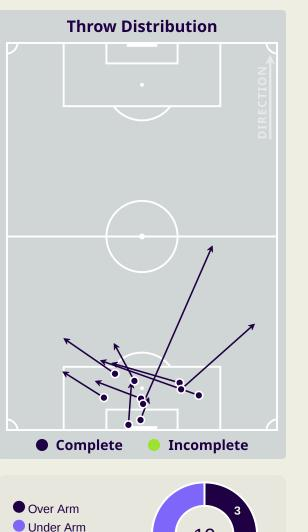


Goalkeeping Distribution

Saudi Arabia



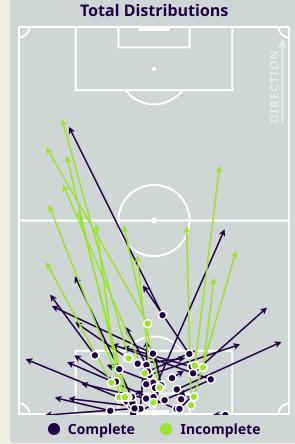




10

Side Arm

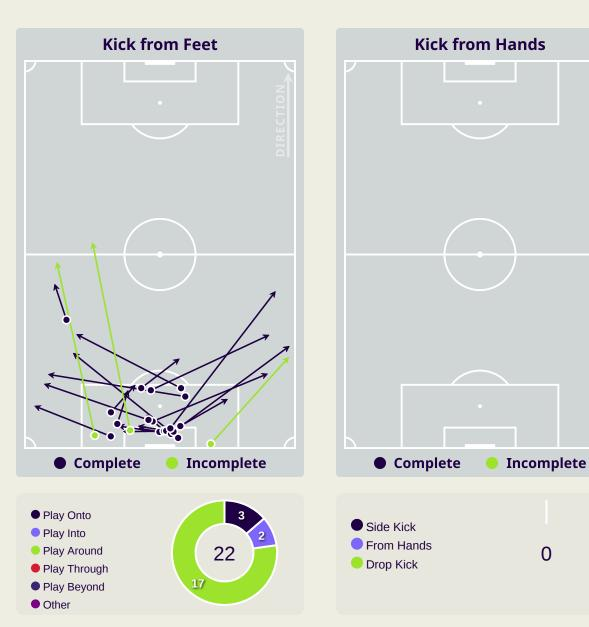
Chest

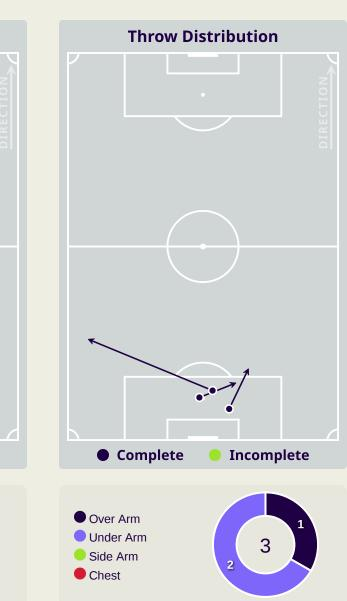


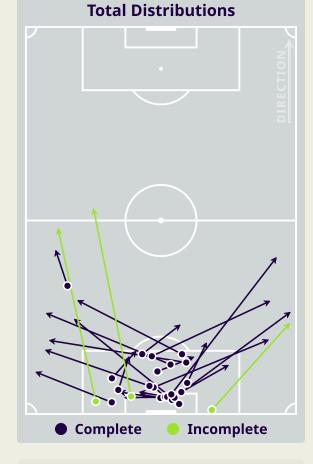


Goalkeeping Distribution



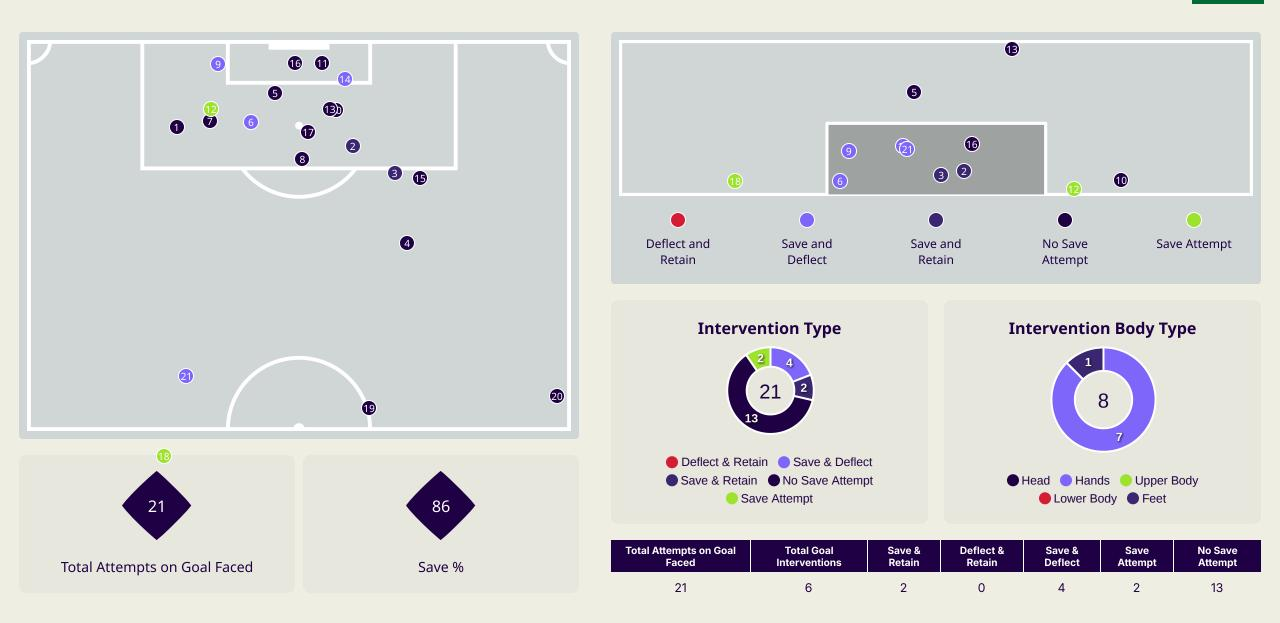






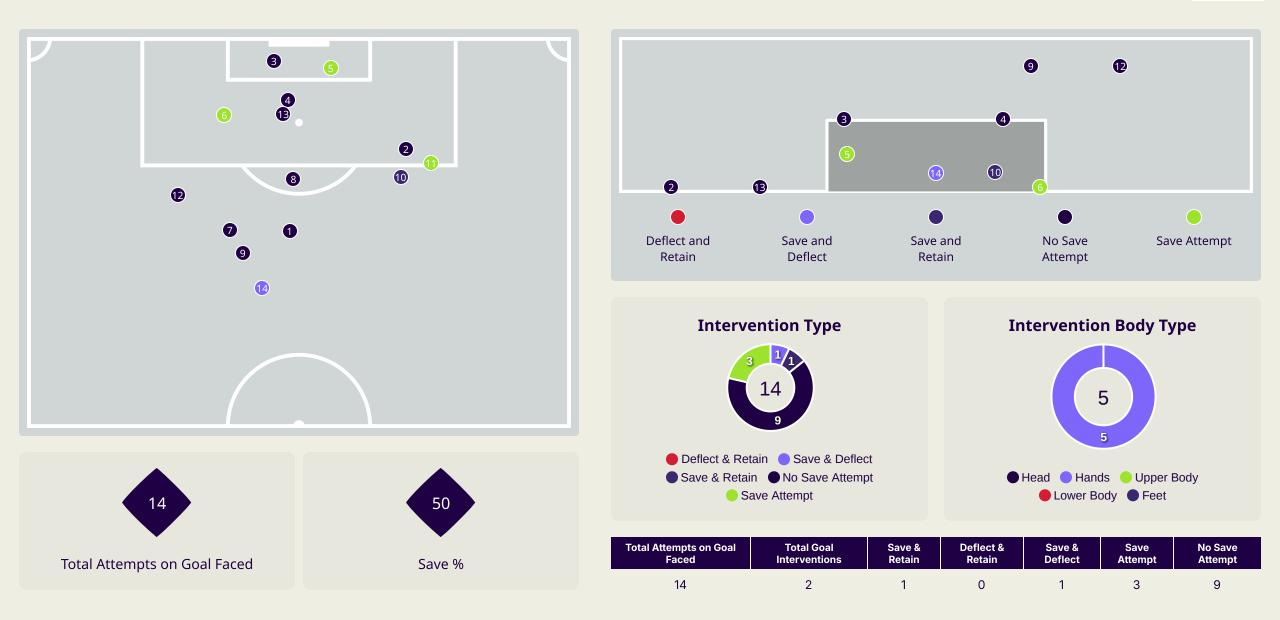


Goal Prevention



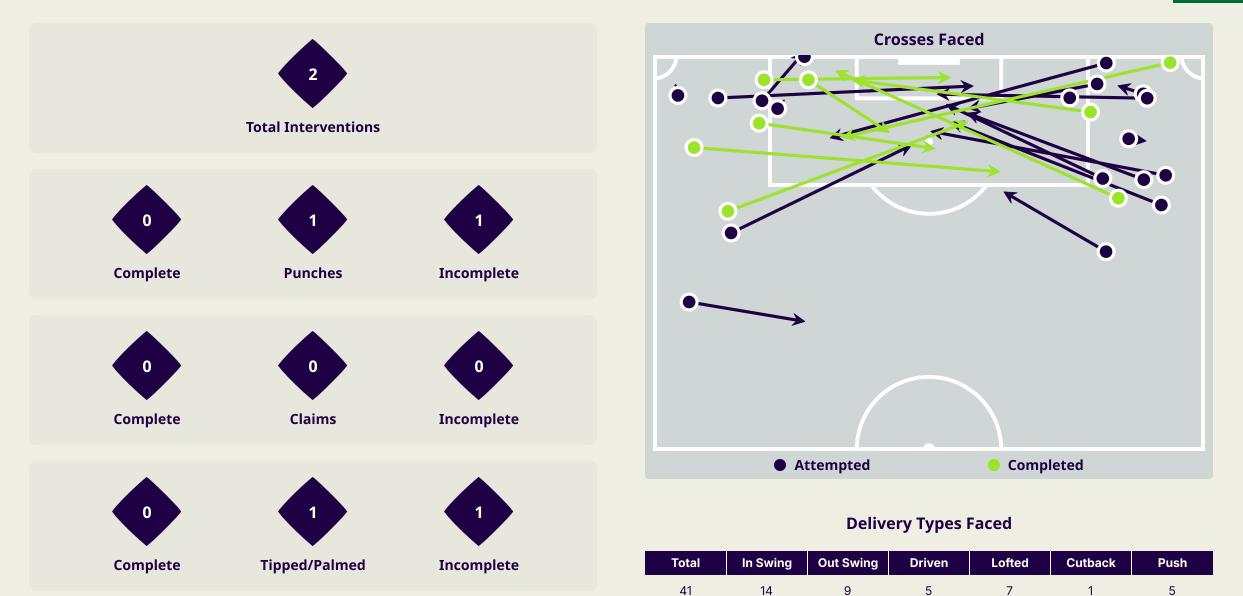
Goal Prevention





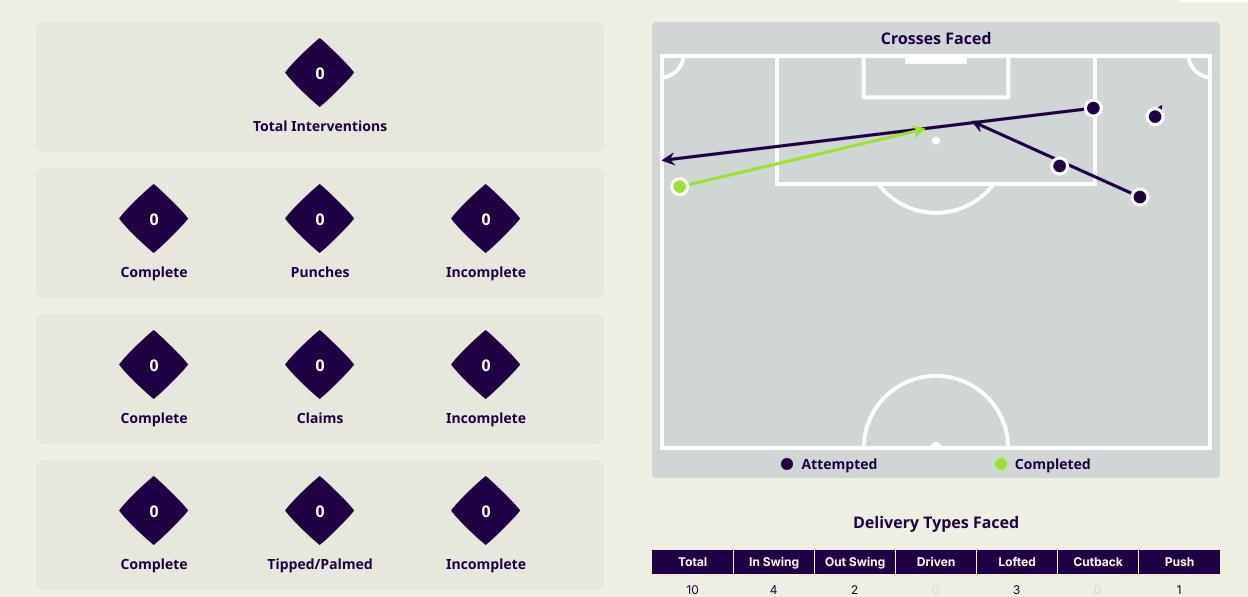
Aerial Control





Aerial Control







SET PLAYS

Saudi Arabia v Korea Republic



Set Plays



Free Kick	s
Туре	Total
Direct	13
Direct (on target)	
Direct (off target)	1
Indirect	6

Corners										
Delivery Type	From Left Side	From Right Side	Total							
Direct to Area	3	1	4							
Short		1	1							
Edge of Penalty Area										

Corners	
Delivery Style	Total
Inswing	3
Outswing	1
Driven	

Set Plays



Free Kic	ks
Туре	Total
Direct	10
Direct (on target)	
Direct (off target)	
Indirect	2

Korea Republic



Corners										
Delivery Type	From Left Side	From Right Side	Total							
Direct to Area	8	2	10							
Short		1	1							
Edge of Penalty Area										

Corners	
Delivery Style	Total
Inswing	3
Outswing	5
Driven	1



INDIVIDUAL DATA IN POSSESSION





In Possession - Distributions

Saudi Arabia	想近期期
Sauui Alabia	

#	Player	Passes Attempted	Passes Completed	Pass Completion %	Switches of Play	Crosses Attempted	Crosses Completed	Line Breaks Attempted	Line Breaks Completed	Line Break Completion %	Ball Progressions	Take Ons	Step Ins	Attempts at Goal	Goals
22	AHMED ALKASSAR	52	38	73%	0	0	0	13	3	23%	0	0	0	0	0
4	ALI LAJAMI	76	68	89%				8	6	75%	1		1	1	
5	ALI ALBULAYHI	78	63	81%				32	22	68%	5		5		
10	SALEM ALDAWSARI	23	19	83%	1			7	6	85%	1		1	1	
11	SALEH ALSHEHRI	8	5	62%				1						2	
12	SAUD ABDULHAMID	38	29	76%		3		6	1	16%	1	1			
15	ABDULLAH ALKHAIBARI	57	47	82%				17	11	64%				2	
17	HASSAN ALTAMBAKTI	45	37	82%				10	5	50%					
23	MOHAMED KANNO	45	39	87%				7	3	42%				2	
24	NASSER ALDAWSARI	24	19	79%		1		5	2	40%	1		1	1	
25	MOHAMMED ALBURAYK	46	32	70%		4	1	17	8	47%				1	
3	AWN ALSALULI	7	3	43%											
6	EID ALMUWALLAD	16	14	88%				1	1	100%					
13	HASSAN KADESH	22	17	77%		1	1	3							
16	SAMI ALNAJI	5	5	100%				1	1	100%					
18	ABDULRAHMAN GHAREEB	18	14	78%		1		1	1	100%					
20	ABDULLAH RADIF	4	4	100%				1	1	100%				4	1

In Possession - Offers & Receptions

				S	audi Ara	
		Offer move	ment types		_	
nt	In Between	Out to In	In to Out	In Behind	No Movement	Offers Received
	0	0	0	0	4	4
					1	1
					3	2
	13	1	6	11	1	10
	11	1		11		5
			1	15	3	7

#	Player	Total Offers	In Front	In Between	Out to In	In to Out	In Behind	No Movement	Offers Received
22	AHMED ALKASSAR	4	0	0	0	0	0	4	4
4	ALI LAJAMI	1						1	1
5	ALI ALBULAYHI	4	1					3	2
10	SALEM ALDAWSARI	36	4	13	1	6	11	1	10
11	SALEH ALSHEHRI	25	2	11	1		11		5
12	SAUD ABDULHAMID	21	2			1	15	3	7
15	ABDULLAH ALKHAIBARI	26	19	4				3	11
17	HASSAN ALTAMBAKTI	4	1					3	2
23	MOHAMED KANNO	27	6	10	2	2	5	2	8
24	NASSER ALDAWSARI	49	9	17	2	5	7	9	7
25	MOHAMMED ALBURAYK	34	5	2	1		7	19	11
3	AWN ALSALULI								0
6	EID ALMUWALLAD	8	3	1		2		2	2
13	HASSAN KADESH	8	3				1	4	5
16	SAMI ALNAJI	13	1	10			1	1	3
18	ABDULRAHMAN GHAREEB	13	3	8	1		1		7
20	ABDULLAH RADIF	19		3			15	1	4

In Possession - Distributions



#	Player	Passes Attempted	Passes Completed	Pass Completion %	Switches of Play	Crosses Attempted	Crosses Completed	Line Breaks Attempted	Line Breaks Completed	Line Break Completion %	Ball Progressions	Take Ons	Step Ins	Attempts at Goal	Goals
21	JO Hyeonwoo	25	22	88%	0	0	0	2	1	50%	0	0	0	0	0
4	KIM Minjae	89	85	96%	1			22	19	86%				2	
6	HWANG Inbeom	92	78	85%	3	3	1	34	25	73%	2		2	1	
7	SON Heungmin	40	35	88%	1	2		11	9	81%	1	1		7	
10	LEE Jaesung	37	31	84%	1			2	2	100%					
15	JUNG Seunghyun	34	28	82%				16	10	62%					
17	JEONG Wooyeong	24	22	92%				3	1	33%	1	1			
18	LEE Kangin	56	44	79%	2	18	7	12	7	58%	1	1		2	
19	KIM Younggwon	85	78	92%				26	22	84%					
22	SEOL Youngwoo	82	69	84%		5	1	16	11	68%				2	
23	KIM Taehwan	75	59	79%	2	7	2	20	13	65%	2	1	1		
5	PARK Yongwoo	59	54	92%	3	1		10	9	90%				2	
8	HONG Hyunseok	11	9	82%											
9	CHO Guesung	7	7	100%		2								3	1
11	HWANG Heechan	31	23	74%		3	1	13	10	76%	1	1		2	
16	PARK Jinseob	3	3	100%											

In Possession - Offers & Receptions



			Offer movement types								
#	Player	Total Offers	In Front	In Between	Out to In	In to Out	In Behind	No Movement	Offers Received		
21	JO Hyeonwoo	7						7	3		
4	KIM Minjae	7	1					6	4		
6	HWANG Inbeom	84	44	24	1	2	5	8	40		
7	SON Heungmin	49	7	4	1	1	27	9	18		
10	LEE Jaesung	24	12	8		1	2	1	10		
15	JUNG Seunghyun	3	1					2	2		
17	JEONG Wooyeong	43	8	6	2	6	9	12	18		
18	LEE Kangin	55	10	7	3	1	16	18	24		
19	KIM Younggwon	5	2					3	3		
22	SEOL Youngwoo	48	9	1	1	2	22	13	23		
23	KIM Taehwan	13					11	2	3		
5	PARK Yongwoo	24	15	5		1	1	2	12		
8	HONG Hyunseok	15	3	3		1	5	3	2		
9	CHO Guesung	25		2	2		20	1	5		
11	HWANG Heechan	62	9	12	2	1	18	20	22		
16	PARK Jinseob	1						1			



INDIVIDUAL DATA OUT OF POSSESSION





Out of Possession

Saudi Arabia

#	Player	Tackles Made / Won	Blocks	Interceptions	Pressing Direct	Pressing Indirect	Duels Won - Aerial	Duels Won - Physical	Possession Contests won	Clearances	Loose Ball Receptions	Pushing On	Pushing On into Pressing	Possession Regains	Possession Interrupted
22	AHMED ALKASSAR									3	9			11	2
4	ALI LAJAMI	2 / 0	1	2	3	13	2		2	8	11	9	9	7	2
5	ALI ALBULAYHI	1/0	6	3	4	2	1	1	2	8	4	15	3	4	9
10	SALEM ALDAWSARI		1		2	30			1		4	26	15		
11	SALEH ALSHEHRI	1/0			1	28	2		3		1	31	19		
12	SAUD ABDULHAMID	7 / 0	5		7	14	4		5	5	7	23	10	9	5
15	ABDULLAH ALKHAIBARI	4 / 0	4	1	6	24	1		1		8	30	13	4	2
17	HASSAN ALTAMBAKTI	3 / 0	6		8	6	1		1	6	3	39	5	4	7
23	MOHAMED KANNO	4 / 0	4		4	46	3		3	5	10	56	20	2	5
24	NASSER ALDAWSARI	6 / 0	2	2	4	23	1		2	1	8	36	19	6	3
25	MOHAMMED ALBURAYK	7 / 1	7		4	7	2		3	7	4	17	9	11	7
3	AWN ALSALULI	1/0								1				1	
6	EID ALMUWALLAD	1/0	2		5	47				2	4	41	27	1	3
13	HASSAN KADESH	2 / 1	1		2	6				5	2	6	5	3	4
16	SAMI ALNAJI	1/0				4				1		7	2	1	1
18	ABDULRAHMAN GHAREEB	1/0			1	23	1		1		2	14	10	1	
20	ABDULLAH RADIF	2 / 0			4	27	2	1	3	3	1	35	16	2	2

Out of Possession



#	Player	Tackles Made / Won	Blocks	Interceptions	Pressing Direct	Pressing Indirect	Duels Won - Aerial	Duels Won - Physical	Possession Contests won	Clearances	Loose Ball Receptions	Pushing On	Pushing On into Pressing	Possession Regains	Possession Interrupted
21	JO Hyeonwoo	0 / 0	0	0	0	0	0	0	0	1	2	0	0	4	0
4	KIM Minjae	1/0	4	5	1	4	6		6	8	11	8	2	10	6
6	HWANG Inbeom	2 / 0	1		2	18				4	11	20	7	2	5
7	SON Heungmin		1		2	15					12	24	10		1
10	LEE Jaesung	3 / 0	4	1	7	23			2	1	3	19	6	4	5
15	JUNG Seunghyun	4 / 0	5	1	4	5	2		2	4		15	3	7	6
17	JEONG Wooyeong	4 / 0			4	24			1		2	17	12		1
18	LEE Kangin	4 / 1	5		8	13			1		10	18	8	2	2
19	KIM Younggwon	2/0	2	1	7	2	2		2	6	8	11	5	7	3
22	SEOL Youngwoo	1/0	4		3	15	2		4	3	9	24	8	4	5
23	KIM Taehwan	1/0	1	1	6	6					9	16	3	3	
5	PARK Yongwoo	2 / 1	2		1	7	5		5	1	9	9	1	4	2
8	HONG Hyunseok					2					1	1	1		
9	CHO Guesung		1		1	26	3		3	1	4	18	9		2
11	HWANG Heechan	2/0	1	1	4	10						16	11	2	2
16	PARK Jinseob						1		1	3		1			2



INDIVIDUAL DATA PHYSICAL





Physical Data

#	Player	Total Distance (m)	Zone 1: 0-7 km/h (m)	Zone 2: 7-15 km/h (m)	Zone 3: 15-20 km/h (m)	Zone 4: 20-25 km/h (m)	Zone 5: 25+ km/h (m)	High Speed Runs (Zone 4)	Sprints (Zone 5)	Top Speed (km/h)
22	AHMED ALKASSAR	6120.3	5088.8	884.5	120.2	26.8	0	5.0	0	24.2
4	ALI LAJAMI	12572.2	5687.3	5228.3	997.4	378.2	280.9	59.0	20.0	34.2
5	ALI ALBULAYHI	14232.9	6057.4	5771.6	1570.1	591.1	242.7	75.0	17.0	32.8
10	SALEM ALDAWSARI	9930.5	3420.4	4049.5	1424.2	739.4	297.1	97.0	26.0	30.7
11	SALEH ALSHEHRI	5989.4	1709.8	2794.4	1063.9	357.9	63.4	40.0	8.0	30.1
12	SAUD ABDULHAMID	13794.5	5158.8	5673.4	1602.4	793.2	566.6	118.0	31.0	33.1
15	ABDULLAH ALKHAIBARI	14251.3	4327.9	6931.9	2490.4	423.8	77.3	62.0	9.0	30.4
17	HASSAN ALTAMBAKTI	11750.3	4468.3	5177.9	1419.8	485.4	198.9	69.0	16.0	32.8
23	MOHAMED KANNO	13982.0	6033.4	5038.0	1731.1	856.6	322.9	116.0	25.0	34.0
24	NASSER ALDAWSARI	9090.8	2768.4	3669.0	1660.8	729.4	263.1	89.0	20.0	28.9
25	MOHAMMED ALBURAYK	9565.8	3230.3	4416.3	1100.1	540.4	278.6	75.0	19.0	31.0
3	AWN ALSALULI	1682.1	691.4	611.2	191.3	139.9	48.4	15.0	4.0	30.0
6	EID ALMUWALLAD	7831.9	2409.6	2820.8	1825.9	612.0	163.5	67.0	12.0	30.1
13	HASSAN KADESH	4699.7	1560.9	2154.9	648.0	291.2	44.6	28.0	4.0	28.9
16	SAMI ALNAJI	2158.4	601.2	873.0	386.9	202.7	94.5	25.0	7.0	29.8
18	ABDULRAHMAN GHAREEB	5636.4	1650.2	2670.8	999.1	279.8	36.5	29.0	4.0	27.2
20	ABDULLAH RADIF	9298.9	3650.0	3593.8	1288.8	482.3	284.1	77.0	21.0	34.5

Physical Data



#	Player	Total Distance (m)	Zone 1: 0-7 km/h (m)	Zone 2: 7-15 km/h (m)	Zone 3: 15-20 km/h (m)	Zone 4: 20-25 km/h (m)	Zone 5: 25+ km/h (m)	High Speed Runs (Zone 4)	Sprints (Zone 5)	Top Speed (km/h)
21	JO Hyeonwoo	8707.1	7012.0	1586.5	90.1	18.4				24.8
4	KIM Minjae	12652.5	4965.9	5318.2	1571.5	528.4	268.5	79.0	21.0	33.1
6	HWANG Inbeom	13873.9	3662.1	7311.1	2075.4	661.3	164.0	75.0	16.0	29.3
7	SON Heungmin	13423.0	5337.8	5005.8	1600.7	872.6	606.2	129.0	36.0	34.6
10	LEE Jaesung	8201.3	2139.3	4057.5	1522.2	359.0	123.2	43.0	10.0	30.6
15	JUNG Seunghyun	6790.9	2650.0	3040.9	770.5	260.8	68.7	42.0	11.0	27.7
17	JEONG Wooyeong	6572.1	2205.1	2989.9	762.0	446.5	168.5	65.0	14.0	32.7
18	LEE Kangin	12716.9	5470.7	4570.2	1545.2	819.6	311.3	102.0	24.0	29.8
19	KIM Younggwon	12729.5	5947.8	4867.2	1288.7	471.4	154.4	59.0	10.0	32.1
22	SEOL Youngwoo	14631.5	5768.6	5732.5	1814.3	950.9	365.2	122.0	31.0	31.3
23	KIM Taehwan	12502.0	5755.3	4613.1	1351.5	568.3	213.7	74.0	18.0	31.3
5	PARK Yongwoo	8223.8	2958.8	3408.5	1263.9	419.2	173.4	54.0	11.0	30.0
8	HONG Hyunseok	2746.7	839.1	953.0	573.0	309.0	72.5	30.0	6.0	27.6
9	CHO Guesung	7765.7	2883.6	3004.1	843.6	699.6	334.8	95.0	30.0	30.3
11	HWANG Heechan	8501.6	3513.4	3276.2	951.9	550.4	209.6	68.0	18.0	32.1
16	PARK Jinseob	942.9	289.5	333.0	187.3	87.1	46.1	12.0	3.0	31.2



