

Quarter-final - Match 48 03 February 2024 18:30 Kick Off Al Bayt Stadium

POST MATCH SUMMARY REPORT

03 February 2024 - Al Bayt Stadium - 18:30

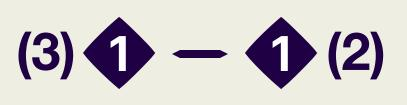


Qatar



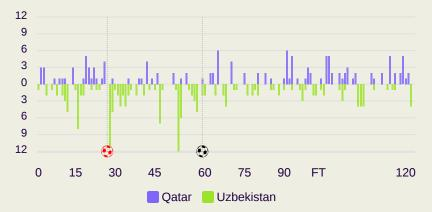
STARTING

- GK MESHAAL BARSHAM 46' 22 DF PEDRO MIGUEL | 105' 6 2 6 DF ALMAHDI ALI 3 6 4 MF MOHAMMED WAAD 4 108' DF TAREK SALMAN 🛛 4 90' 6 5 10 MF HASSAN ALHAYDOS (C) 🕹 54' 6 6 11 FW AKRAM AFIF 8 12 DF LUCAS MENDES FW ALMOEZ ALI 6 19 6 MF AHMED FATHY 📕 104' 20 6 24 DF JASSEM GABER 480' SUBSTITUTES
- SAAD ALSHEEB
 21 GK SALAH ZAKARIA
- 🙁 6 MF ABDULAZIZ HATEM 🕇 80'
- 7 FW AHMED ALAAELDIN
- 🙁 8 MF ALI ASAD
- 9 FW YUSUF ABDURISAG
- 🙁 13 FW KHALID MUNEER (🕇 54') 📒 89'
- 14 DF HOMAM AHMED
- 15 DF BASSAM ALRAWI
- 16 DF BOUALEM KHOUKHI
- 🙁 17 MF ISMAIL MOHAMAD 🕇 90'
- 🙁 18 DF SULTAN ALBRAKE 🚹 108'
- 🙁 23 MF MOUSTAFA TAREK 🚹 104'
- 25 FW AHMED ALGANEHI
- 26 MF KHALED MOHAMMED





Distribution in the Final Third



Uzbekistan

		NG
😔 27' YUSUPOV Utkir	GK 1	0
99' SAYFIEV Farrukh	DF 4	8
90' ASHURMATOV Rustam	DF 5	8
69' SHUKUROV Otabek	MF 7	8
😔 59' HAMROBEKOV Odiljon	MF 9	8
(C) MASHARIPOV Jaloliddin	MF 10	8
4 75' URUNOV Oston	MF 11	8
ESHMURODOV Umar	DF 15	8
ABDULLAEV Abdulla	DF 18	0
105' TURGUNBOEV Azizbek	MF 19	0
114' FAYZULLAEV Abbosbek	MF 22	0

SUBSTITUTES

(.::::

CTADTINIC

- NEMATOV Abduvohid GK 12
 - ERGASHEV Botirali GK 16 (
- 105' KHAMRALIEV Mukhammadkodir DF 2
 - ALIJONOV Khojiakbar DF 3 (
 - KHOLMATOV Diyor MF 6
 - ISKANDEROV Jamshid MF 8 (S) NASRULLAEV Sherzod DF 13 (S)
 - BOLTABOEV Jamshid MF 14
 - ABDIKHOLIKOV Bobur FW 17
 - 114' ERKINOV Khojimat MF 20
 - SERGEEV Igor FW 21

 (\otimes)

- 175' UMAROV Shokhboz MF 23 🙁
 - AMONOV Azizbek FW 24 🙁
- 🕈 99' ABDIRAKHMATOV Zafarmurod DF 26 🔇

03 February 2024 - Al Bayt Stadium - 18:30

Match Summary - Key Statistics

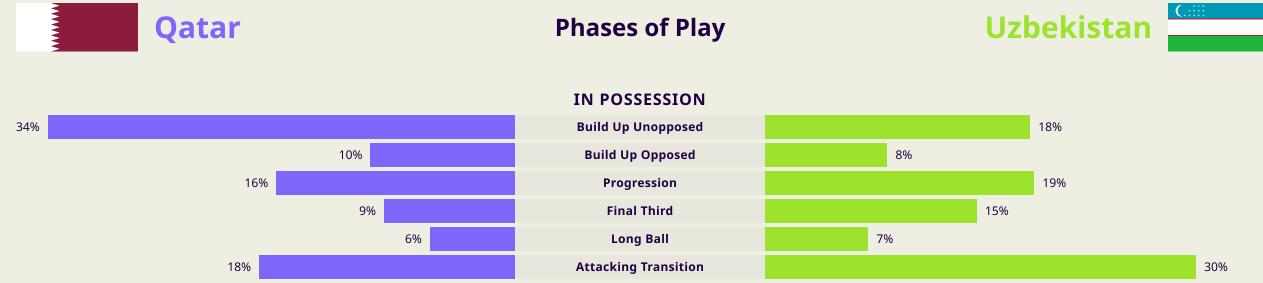
\geq	
5	Qatar
	Quiui



Uzbekistan

Possession													
Total		45%	19.4%	35.6%	Total								
1			1										
10 (3)			14 (4)										
571 (456)			496 (367)										
80 %			74 %										
109			111										
13			15										
88			Receptions in the Final Third		131								
19			Crosses		21								
7			Ball Progressions		16								
268 (66)		De	fensive Pressures Applied (Direct Pressur	res)	245 (68)								
97			Forced Turnovers		83								
101			Second Balls		125								
149.5 km			Total Distance Covered		153.5 km								
7.9 km			Zone 4 – Low Speed Sprinting: 20-25 km/ł	h	8 km								

03 February 2024 - Al Bayt Stadium - 18:30





Counter Attack

Set Piece

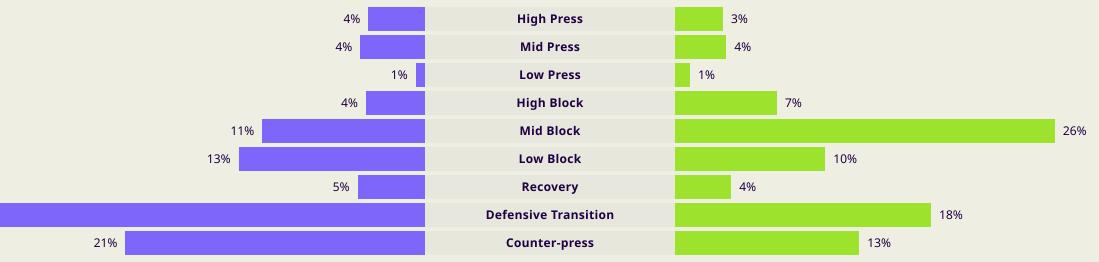
2%

7%

30%

3%

11%





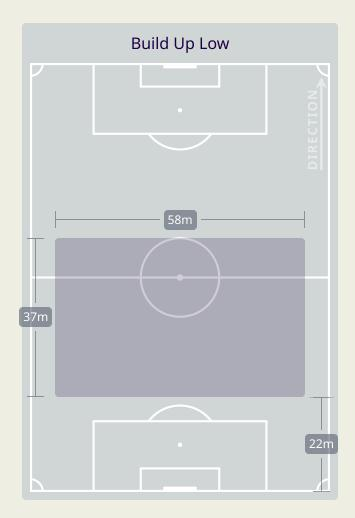
IN POSSESSION

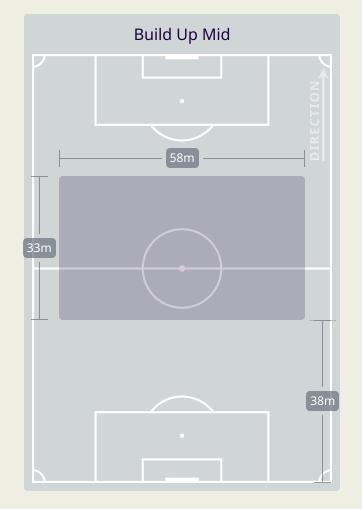


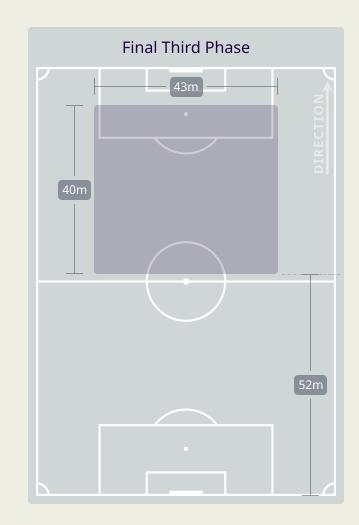


In Possession Line Height & Team Length



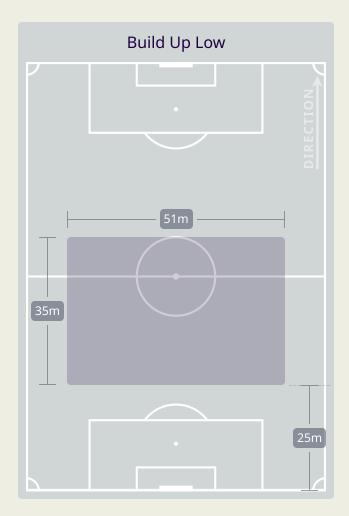


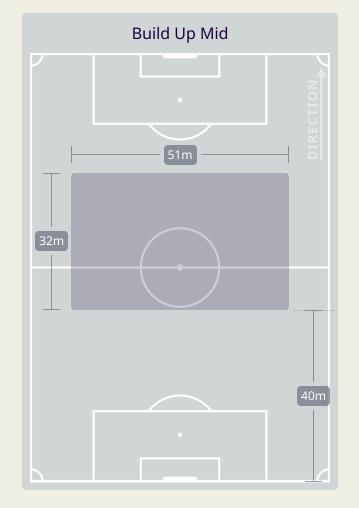


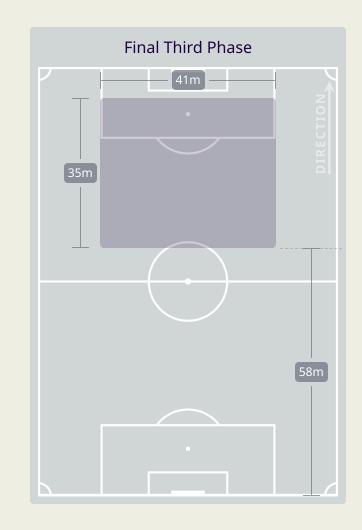


In Possession Line Height & Team Length



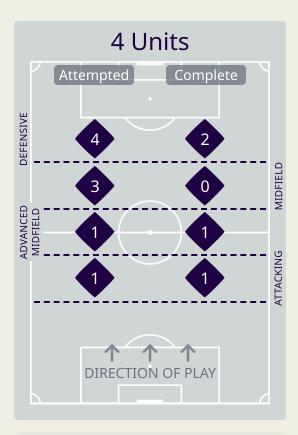




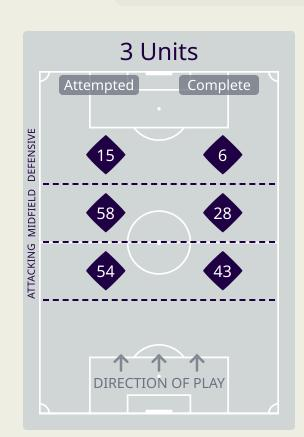


Line Breaks

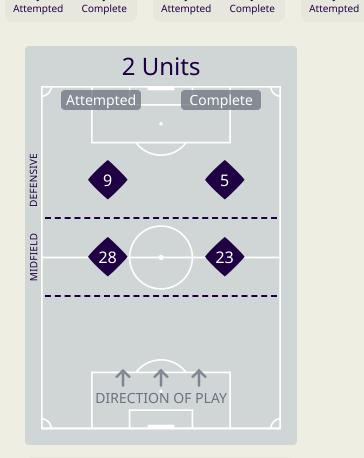
Qatar



Attempted Line Breaks	9
Inside Shape	7
Outside Shape	2



Attempted Line Breaks	127
Inside Shape	76
Outside Shape	51



Λ

43

Complete

94

36

40

Attempted Line Breaks	37
Inside Shape	27
Outside Shape	10

39

30

Attempted Line Breaks

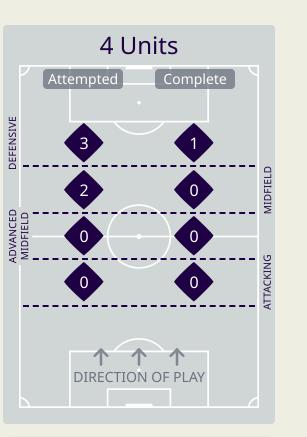
173

Attempted Line Breaks

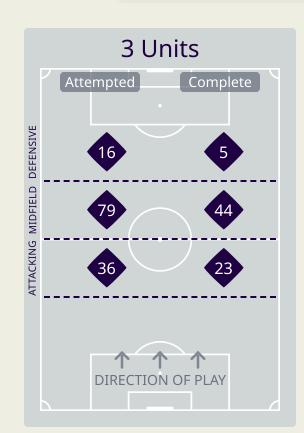
190

Line Breaks

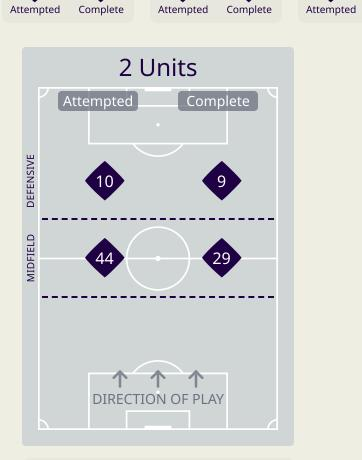
Uzbekistan



Attempted Line Breaks	5
Inside Shape	4
Outside Shape	1



Attempted Line Breaks	131
Inside Shape	94
Outside Shape	37



50

39

28

42

Attempted Line Breaks	54
Inside Shape	35
Outside Shape	19

Complete

Line Breaks



						4 U	nits			3 Units		2 L	Inits		Direction		D	Гуре	
#	Player	Line Breaks Attempted	Line Breaks Completec	Line Break Completion %	Attacking Line	Attacking Midfield Line	Midfield Line	Defensive Line	Attacking Line	Midfield Line	Defensive Line	Midfield Line	Defensive Line	Through	Around	Over	Pass	Cross	Ball Progression
22	MESHAAL BARSHAM	22	11	50%	1		1		9	8		3		1		21	22		
2	PEDRO MIGUEL	11	6	54%		1			3	3	2	1	1		5	6	10	1	
3	ALMAHDI ALI	16	10	62%					7	6	1	1	1	6		10	16		
4	MOHAMMED WAAD	18	9	50%			1	1	5	7	1	3		2	4	12	17	1	
5	TAREK SALMAN	20	12	60%				1	7	7	1	3	1	6	7	7	19	1	
10	HASSAN ALHAYDOS	7	6	85%						3	2	2		3	3	1	7		
11	AKRAM AFIF	10	6	60%						4	1	3	2	4	1	5	8	2	
12	LUCAS MENDES	32	22	68%			1	1	17	8	1	3	1	6	12	14	32		
19	ALMOEZ ALI	3	3	100%								2	1	1	2		3		
20	AHMED FATHY	14	13	92%				1	6	3	2	2		7	2	5	14		
24	JASSEM GABER	4	3	75%						1	1	2		1	1	2	4		
6	ABDULAZIZ HATEM	6	3	50%						2	1	2	1	1	1	4	6		
13	KHALID MUNEER	3	2	66%						3				1	1	1	3		
17	ISMAIL MOHAMAD	3	1	33%						1	1		1		1	2	2	1	
18	SULTAN ALBRAKE	2	1	50%						1		1				2	2		
23	MOUSTAFA TAREK	2	1	50%						1	1					2	2		

Line Breaks





					4 Units				3 Units			2 L	Jnits	Direction			Distribution Type		
#	Player	Line Breaks Attempted	Line Breaks Completed	Line Break Completion %	Attacking Line	Attacking Midfield Line	Midfield Line	Defensive Line	Attacking Line	Midfield Line	Defensive Line	Midfield Line	Defensive Line	Through	Around	Over	Pass	Cross	Ball Progression
1	YUSUPOV Utkir	29	6	20%					7	16		6		1		28	29		
4	SAYFIEV Farrukh	20	15	75%					1	9	3	6	1	4	4	12	20		
5	ASHURMATOV Rustam	21	13	61%			1	2	9	4	3	2		3	8	10	21		
7	SHUKUROV Otabek	20	14	70%				1	2	10	1	5	1	8	6	6	18		2
9	HAMROBEKOV Odiljon	21	17	80%					1	10	1	7	2	8	3	10	20	1	
10	MASHARIPOV Jaloliddin	17	12	70%						8	4	3	2	4	5	8	15	1	1
11	URUNOV Oston	5	3	60%						2		2	1	3	2		4		1
15	ESHMURODOV Umar	6	3	50%					2	1		3			1	5	6		
18	ABDULLAEV Abdulla	19	14	73%			1		10	4		3	1	5	10	4	19		
19	TURGUNBOEV Azizbek	15	6	40%					2	8		5			5	10	13		2
22	FAYZULLAEV Abbosbek	7	3	42%						2	2	1	2	2	2	3	7		
2	KHAMRALIEV Mukhammadkodir	5	2	40%					1	2	1	1			1	4	5		
20	ERKINOV Khojimat																		
23	UMAROV Shokhboz	3	1	33%						2	1			1	1	1	2		1
26	ABDIRAKHMATOV Zafarmurod	2	2	100%					1	1					2		2		

Passing Networks



# Passes From \downarrow to \rightarrow	MESHAAL BARSHAM	PEDRO MIGUEL	ALMAHDI		TAREK SALMAN	HASSAN ALHAYDOS	AKRAM AFIF	LUCAS MENDES	ALMOEZ	AHMED FATHY	JASSEM GABER	ABDULAZIZ HATEM	KHALID MUNEER	ISMAIL MOHAMAD	SULTAN	MOUSTAFA TAREK		Top 5 Player to Player Passers	
	BARSHAM	MIGUEL		WAAD		ALHAYDOS	AFIF		ALI		GABER	HATEM	MUNEER				Player	Passed To	% of Total Team Passes
22 MESHAAL BARSHAM		1	12	4	5	1		4	1	2		1			1		ALMAHDI	LUCAS MENDES	6.4%
2 PEDRO MIGUEL	2		8		3		2	2	1	1	1	2		3			ALI	LOONO MENDEO	0.470
3 ALMAHDI ALI	14	4		0	22	2	1	27	1	6	4	2			1		LUCAS MENDES	ALMAHDI ALI	5.5%
4 MOHAMMED WAAD	1		1			5	6	9	2	2		1	3				ALMAHDI		E 00/
5 TAREK SALMAN	5	6	18	0		0	3	2	1	1	4						ALI	TAREK SALMAN	5.2%
10 HASSAN ALHAYDOS			1	5	1		5	1	1	2	1						TAREK SALMAN	ALMAHDI ALI	4.3%
11 AKRAM AFIF		4	1	3	2	1		4	2	1	1		2	3			ALMAHDI	MESHAAL	2.29/
12 LUCAS MENDES	4	2	23	12	3	3	2		0	5	1	1		1	5		ALI	BARSHAM	3.3%
19 ALMOEZ ALI		3		1	1	1	3			1	1	3	1	3	1				
20 AHMED FATHY		2	4	3	2	6	4	8	4		2	1	2						
24 JASSEM GABER	1		1			1	4		2	1		0	1						
6 ABDULAZIZ HATEM		3	1					1	2	1	0		2	2		1			
13 KHALID MUNEER			1	3				1				1			1	1			
17 ISMAIL MOHAMAD		5					1		1			0	0		0	1			
18 SULTAN ALBRAKE								3	2			4		0		0			
23 MOUSTAFA TAREK							1							1	0				

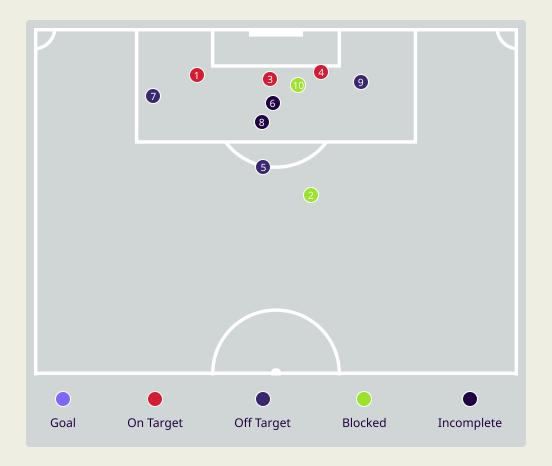
Passing Networks





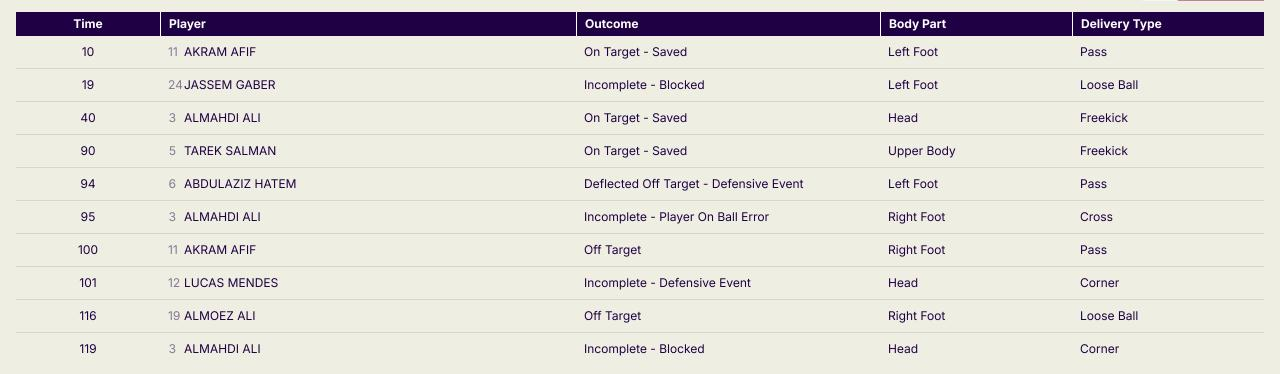
# Passes From \bigvee to \rightarrow	YUSUPOV	SAYFIEV	ASHURMATOV Rustam	SHUKUROV Otabek	HAMROBEKOV Odiljon	MASHARIPOV Jaloliddin	URUNOV Oston	ESHMURODO	/ ABDULLAEV Abdulla	TURGUNBOEV Azizbek		KHAMRALIEV Mukhammadkodir	ERKINOV Khojimat	UMAROV Shokhboz	ABDIRAKHMATOV	Top 5 Player to Player Passers		
	Utkir	Farrukh	Rustam	Otabek	Calijon	Jaloliddin	Oston	Umar	Abdulla	AZIZDEK ADDOSDE	Abbosbek	ek Mukhammadkodir	Knojimat	Snokhboz	Zafarmurod	Player	Passed To	% of Total Team Passes
1 YUSUPOV Utkir		1	5	1		1	1		2	1				1		SHUKUROV Otabek	MASHARIPOV Jaloliddin	3.8%
4 SAYFIEV Farrukh			5	3	3	3	1		2		7							
5 ASHURMATOV Rustam	1	8		8	1	5	1	5	1		2					ABDULLAEV Abdulla	TURGUNBOEV Azizbek	2.9%
7 SHUKUROV Otabek	1	1	7		5	12	1	2	2	3	4			2		ASHURMATOV Rustam	SHUKUROV Otabek	2.5%
9 HAMROBEKOV Odiljon		3	7	7		8	1	4	5	5	8			1	1			2.5%
10 MASHARIPOV Jaloliddin		3	2	5	6		7	1	4	4	5	2		2		ASHURMATOV Rustam	SAYFIEV Farrukh	2.5%
11 URUNOV Oston		1		2	2	2		2		4						HAMROBEKOV Odiljon	MASHARIPOV Jaloliddin	2.5%
15 ESHMURODOV Umar	4		5	3			0		7			1		1				
18 ABDULLAEV Abdulla	6		1	3	3	2		5		9	4	1						
19 TURGUNBOEV Azizbek			2	1	7	3		1	5		1							
22 FAYZULLAEV Abbosbek	1	1			4	6				3		0			1			
2 KHAMRALIEV Mukhammadkodir						2					0							
20 ERKINOV Khojimat				1								0		0				
23 UMAROV Shokhboz			1			1					1	0	0		0			
26 ABDIRAKHMATOV Zafarmurod				1					1					3				



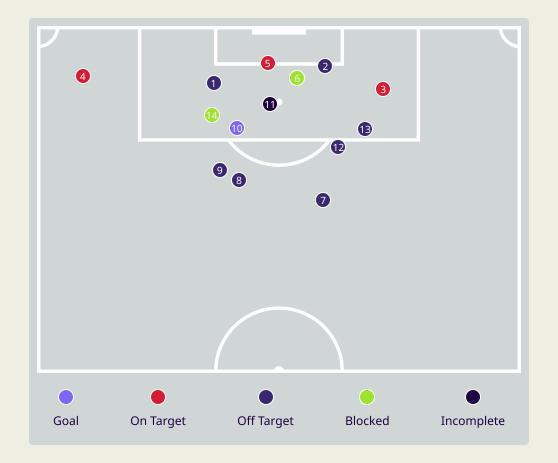












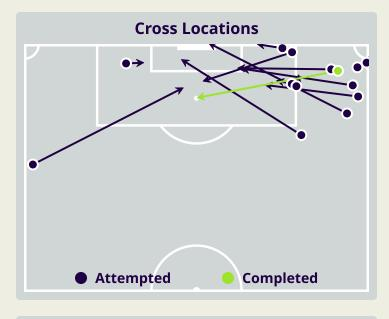






Time	Player	Outcome	Body Part	Delivery Type
30	7 SHUKUROV Otabek	Deflected Off Target - Defensive Event	Left Foot	Pass
35	19 TURGUNBOEV Azizbek	Deflected Off Target - Defensive Event	Left Foot	Pass
41	11 URUNOV Oston	On Target - Saved	Right Foot	Pass
47	10 MASHARIPOV Jaloliddin	On Target - Saved	Right Foot	Freekick
47	7 SHUKUROV Otabek	On Target - Saved	Head	Other
47	9 HAMROBEKOV Odiljon	Incomplete - Blocked	Head	Cross
52	9 HAMROBEKOV Odiljon	Off Target	Right Foot	Loose Ball
54	10 MASHARIPOV Jaloliddin	Off Target	Left Foot	Loose Ball
57	7 SHUKUROV Otabek	Off Target	Right Foot	Pass
58	9 HAMROBEKOV Odiljon	On Target - Goal	Left Foot	Other
60	5 ASHURMATOV Rustam	Incomplete - Referee Event	Head	Freekick
98	22 FAYZULLAEV Abbosbek	Off Target	Right Foot	Pass
101	23UMAROV Shokhboz	Off Target	Right Foot	Pass
105	19 TURGUNBOEV Azizbek	Incomplete - Blocked	Left Foot	Pass

Crosses (Open Play)





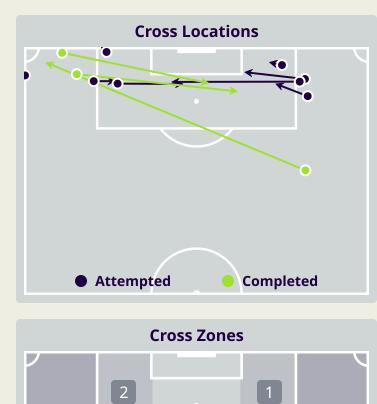
Delivery Type Inswing 1 Outswing 2 Driven 3 Lofted 6 Cutback Push Cross 2 Total 12 8 16 0 4 Attempted Completed 14 **Most Crosses Attempted** 5 **ISMAIL MOHAMAD** BENCH

							<u> </u>	
#	Player	Inswing	Outswing	Driven	Lofted	Cutback	Push Cross	Total Attempted
22	MESHAAL BARSHAM							
2	PEDRO MIGUEL	1	1	1	1			4
3	ALMAHDI ALI							
4	MOHAMMED WAAD		1					1
5	TAREK SALMAN				1			1
10	HASSAN ALHAYDOS			1				1
11	AKRAM AFIF						1	1
12	LUCAS MENDES							
19	ALMOEZ ALI			1				1
20	AHMED FATHY							
24	JASSEM GABER							
6	ABDULAZIZ HATEM							
13	KHALID MUNEER							
17	ISMAIL MOHAMAD				4		1	5
18	SULTAN ALBRAKE							
23	MOUSTAFA TAREK							

Qatar

Crosses (Open Play)

4



4

Delivery Type								
Inswing								
Outswing	1							
Driven	2							
Lofted		3						
Cutback								
Push Cross		!	5					
Total				11				
	0	3	6	9	12			
Attempted 11			Co	mpleted 3				
Most Crosses Attempted								
MASHARIPOV Jaloliddin CENTRE FORWARD								

Push Total Player Outswing Driven Lofted Inswing Cutback Cross Attempted 1 YUSUPOV Utkir 4 SAYFIEV Farrukh 2 1 1 5 ASHURMATOV Rustam 7 SHUKUROV Otabek 2 1 1 9 HAMROBEKOV Odiljon 1 2 1 10 MASHARIPOV Jaloliddin 2 3 1 11 URUNOV Oston 1 1 15 ESHMURODOV Umar 18 ABDULLAEV Abdulla 19 TURGUNBOEV Azizbek 22 FAYZULLAEV Abbosbek 1 1 KHAMRALIEV 2 Mukhammadkodir **ERKINOV** Khojimat 20 23 UMAROV Shokhboz ABDIRAKHMATOV 26 Zafarmurod

Uzbekistan

Offering to Receive

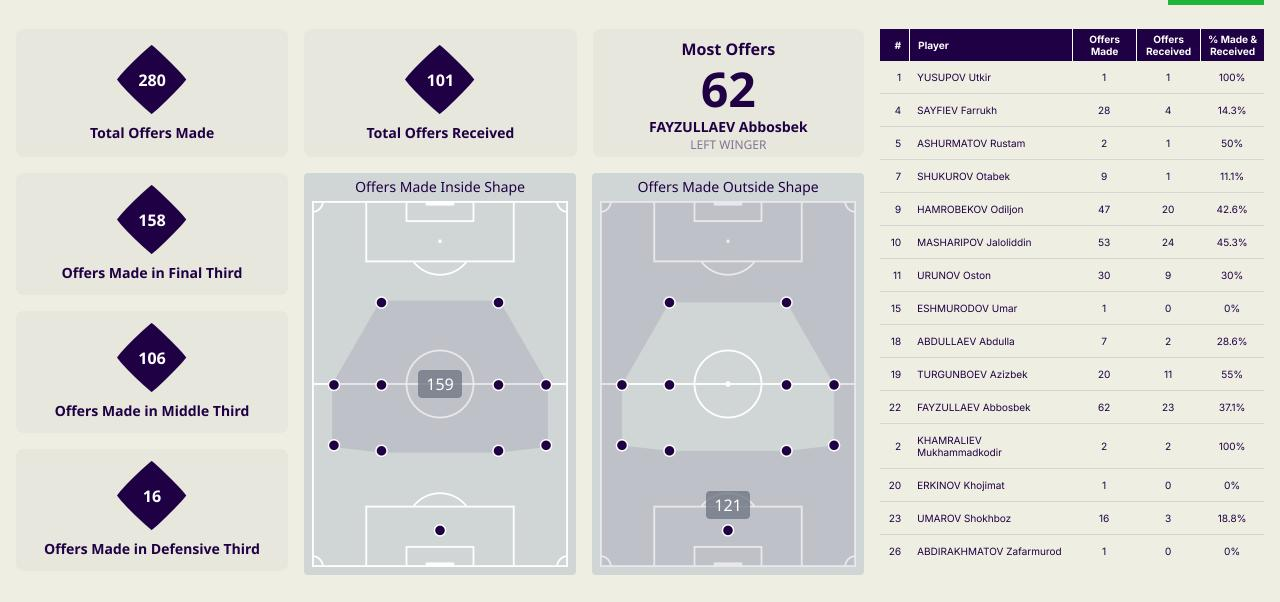
Qatar

		Most Offers	# Player	Offers Made	Offers Received	% Made & Received
358	106	77	22 MESHAAL BARSHAM	10	4	40%
		AKRAM AFIF	2 PEDRO MIGUEL	29	3	10.3%
Total Offers Made	Total Offers Received	CENTRE FORWARD RIGHT	3 ALMAHDI ALI	1	1	100%
	Offers Made Inside Shape	Offers Made Outside Shape	4 MOHAMMED WAAD	58	16	27.6%
150			5 TAREK SALMAN	3	2	66.7%
			10 HASSAN ALHAYDOS	28	8	28.6%
Offers Made in Final Third			11 AKRAM AFIF	77	24	31.2%
	• •	• •	12 LUCAS MENDES	11	5	45.5%
178			19 ALMOEZ ALI	42	10	23.8%
1/6	- • • 1 75 • •		20 AHMED FATHY	21	8	38.1%
Offers Made in Middle Third			24 JASSEM GABER	10	6	60%
	• • •	• • • •	6 ABDULAZIZ HATEM	7	4	57.1%
			13 KHALID MUNEER	36	7	19.4%
30		183	17 ISMAIL MOHAMAD	8	4	50%
Offers Made in Defensive Third			18 SULTAN ALBRAKE	9	2	22.2%
			23 MOUSTAFA TAREK	8	2	25%

Offering to Receive

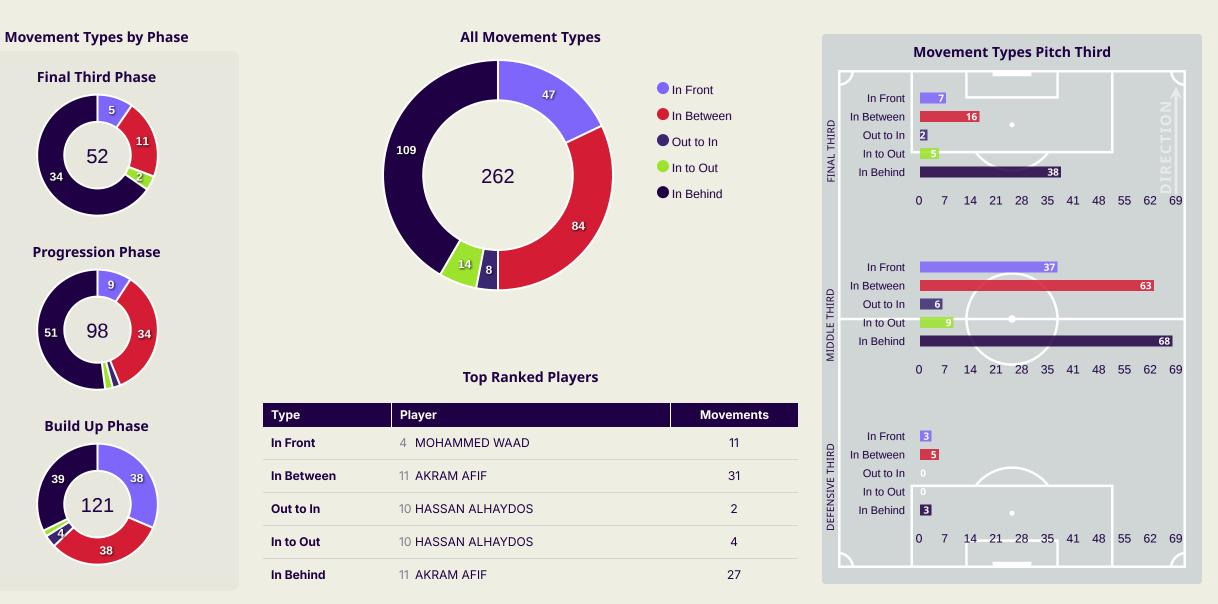
Uzbekistan





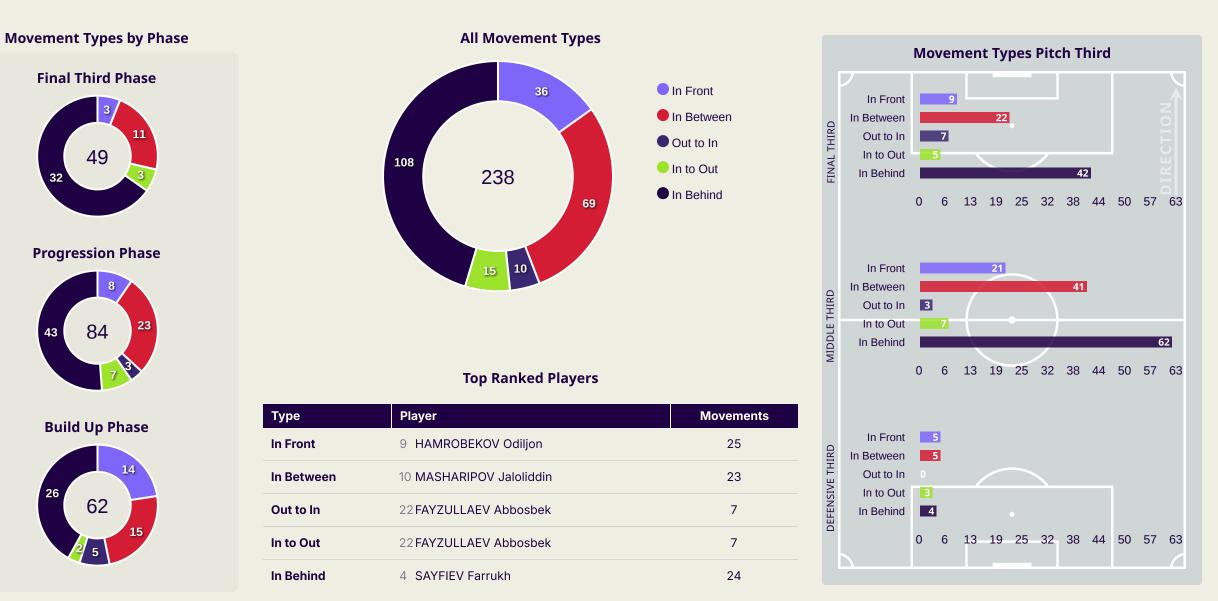
Movement to Receive





Movement to Receive

Uzbekistan

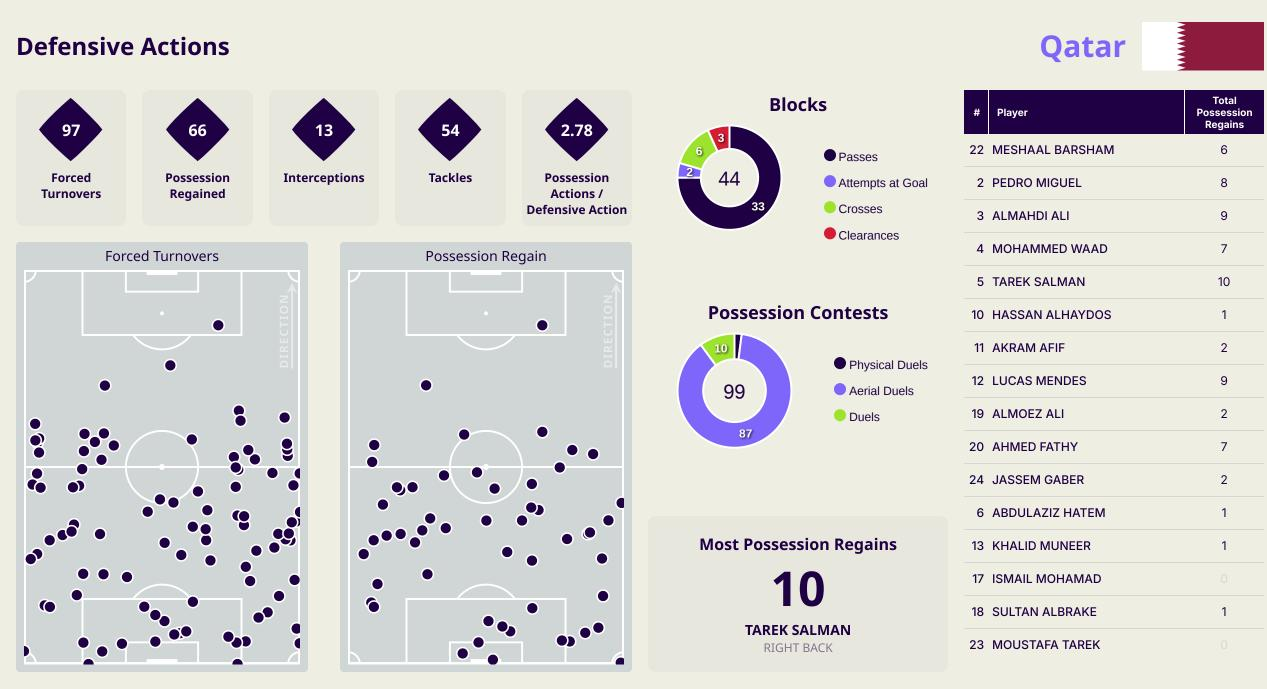


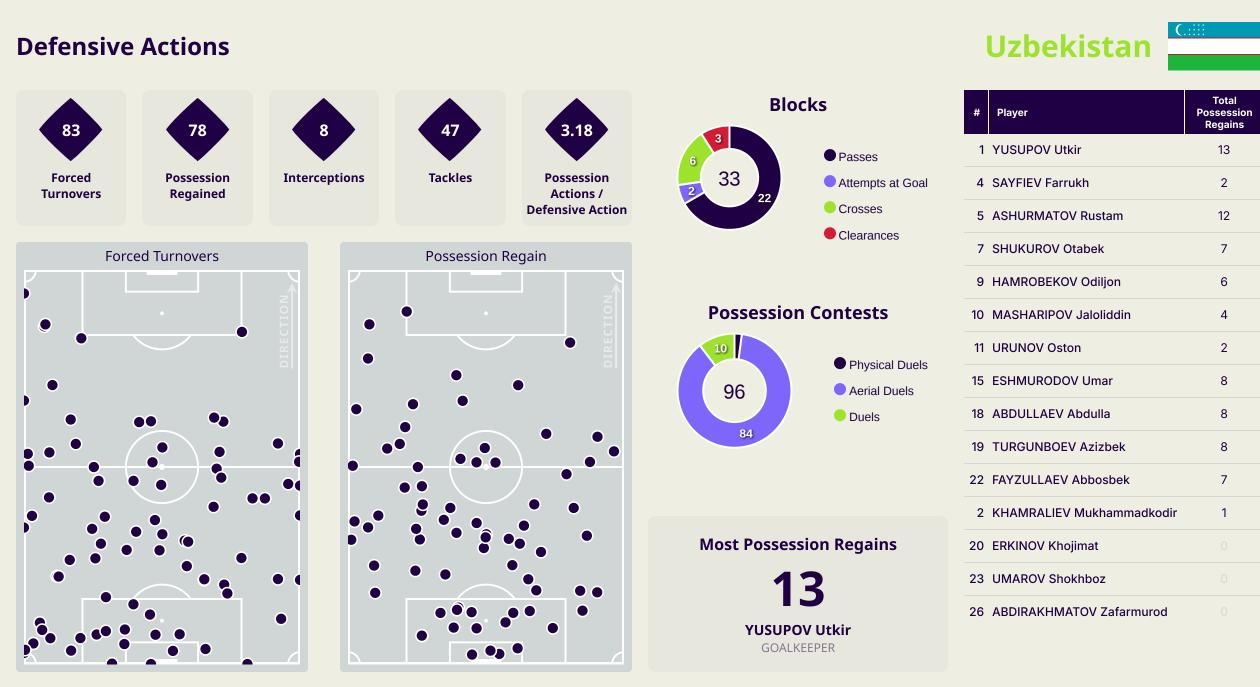


OUT OF POSSESSION

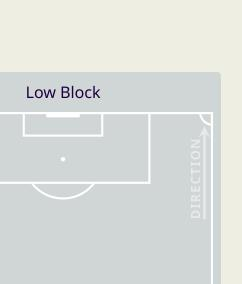


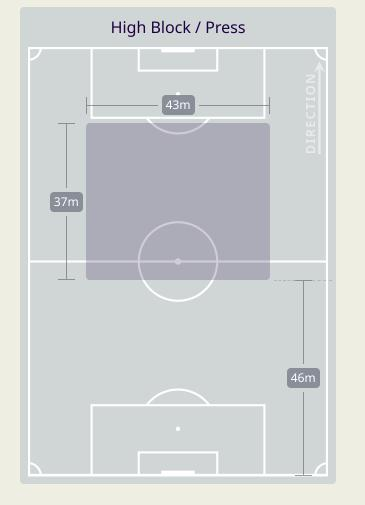


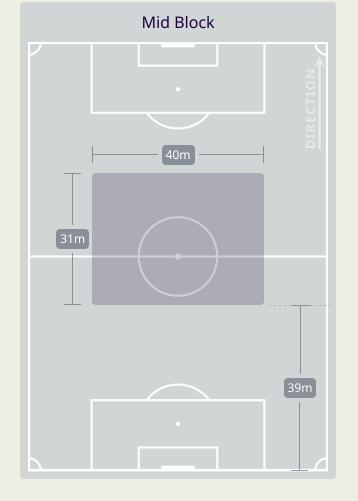


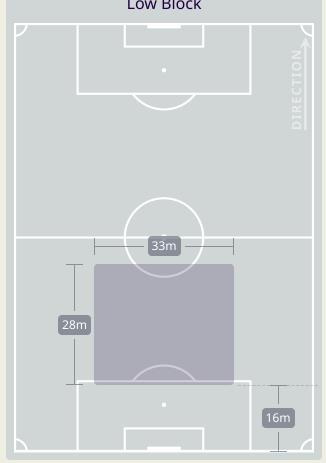


Defensive Line Height & Team Length





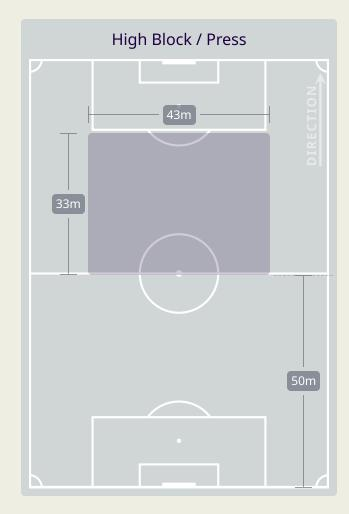


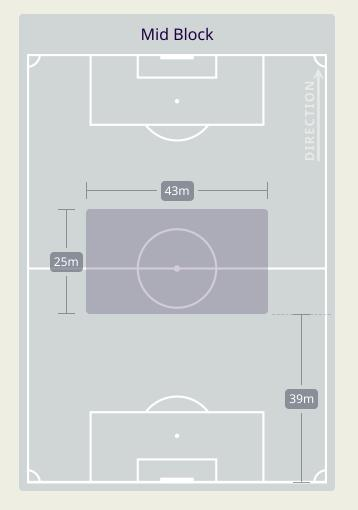


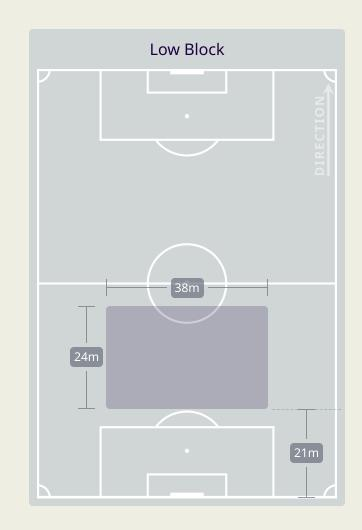
Qatar

Defensive Line Height & Team Length









Defensive Pressure

Qatar





Most Direct Pressures

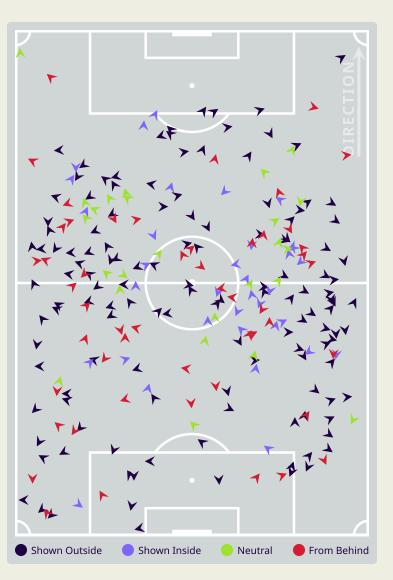
13 AHMED FATHY CENTRE MIDFIELD

Most Direct Pressures

12 MASHARIPOV Jaloliddin CENTRE FORWARD









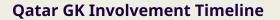
GOALKEEPING

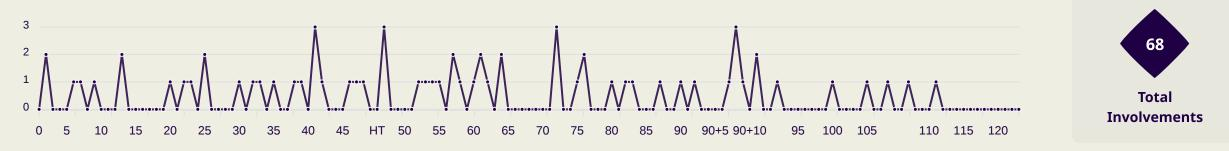




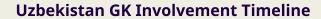
Goalkeeping Involvement

Qatar





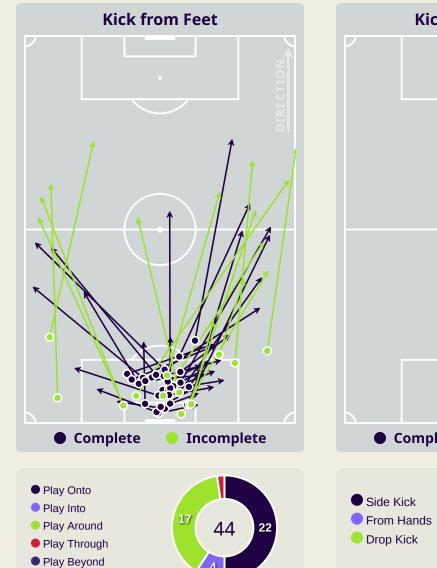




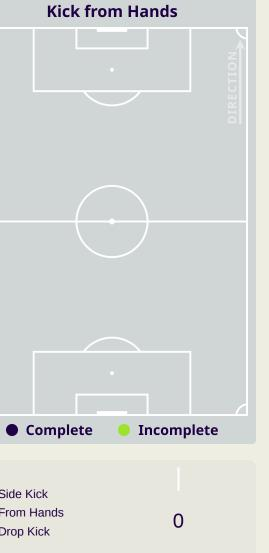


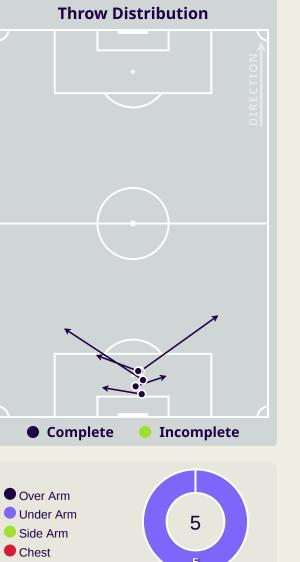
Goalkeeping Distribution

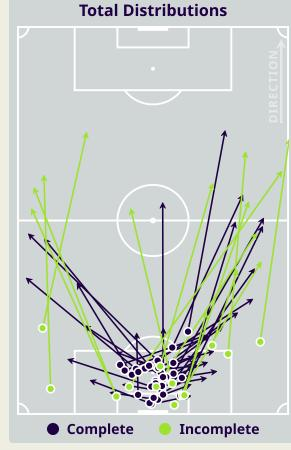




Other



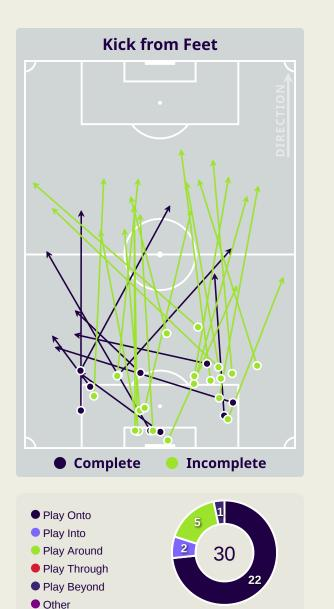


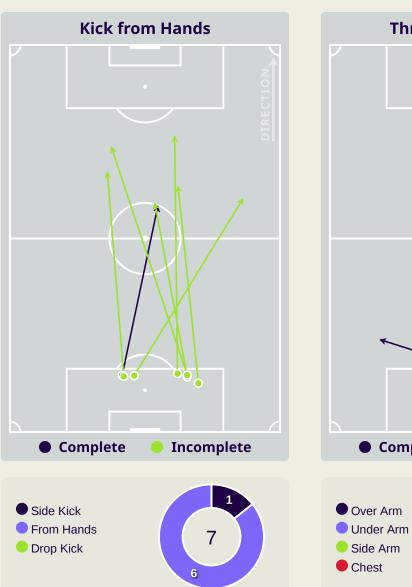


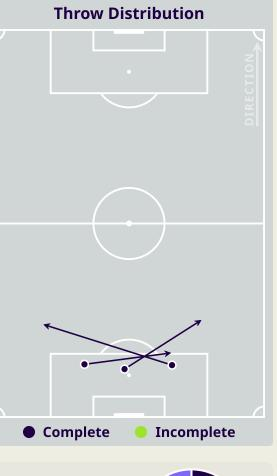


Goalkeeping Distribution

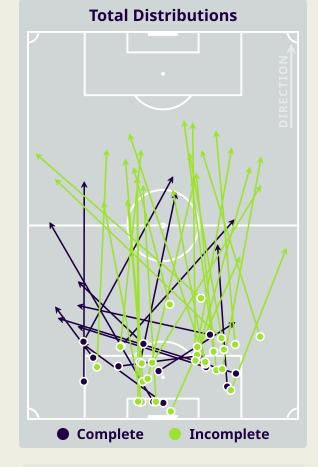








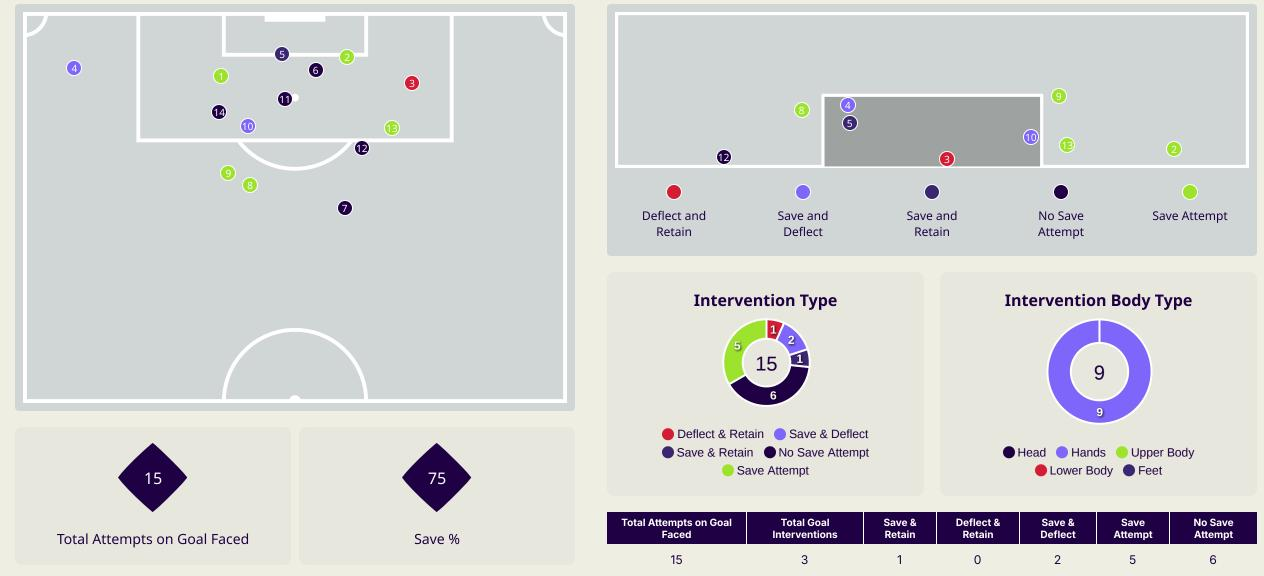
3





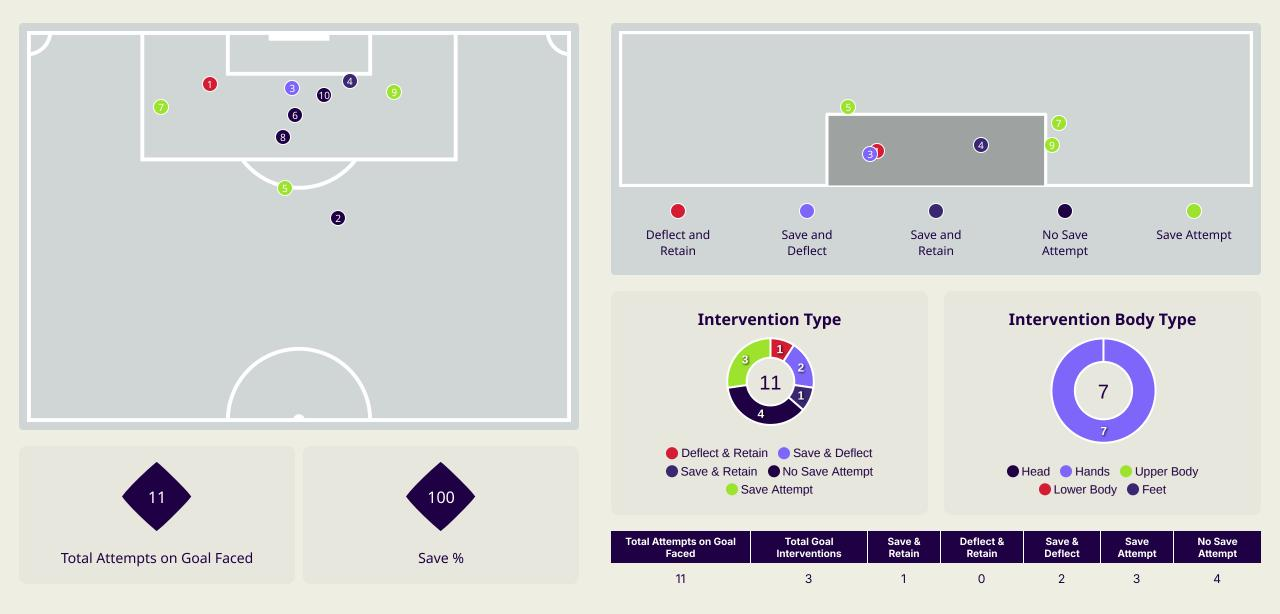
Goal Prevention





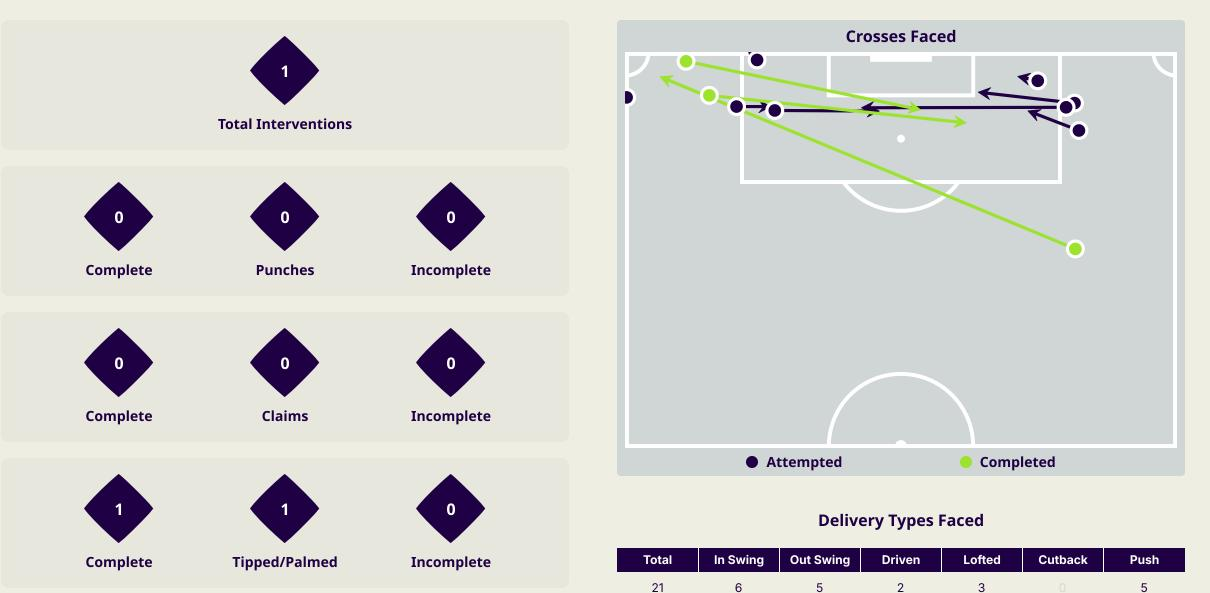
Goal Prevention





Aerial Control

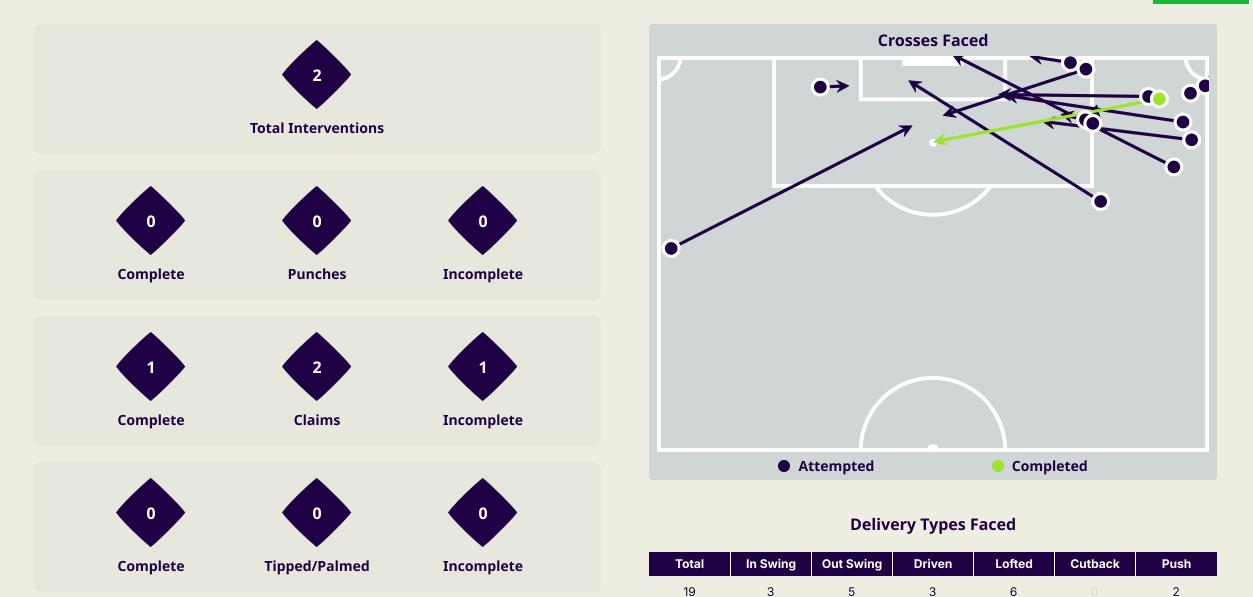




Aerial Control









SET PLAYS





Set Plays



Free Kick	<s< th=""></s<>
Туре	Total
Direct	24
Direct (on target)	
Direct (off target)	
Indirect	5

Corners											
Delivery Type	From Left Side	From Right Side	Total								
Direct to Area	1	2	3								
Short	1		1								
Edge of Penalty Area											

Corners	
Delivery Style	Total
Inswing	1
Outswing	2
Driven	

Qatar

Set Plays



Free Kick	s
Туре	Total
Direct	16
Direct (on target)	1
Direct (off target)	
Indirect	4

Corr	ners		
Delivery Type	From Left Side	From Right Side	Total
Direct to Area	6	3	9
Short			
Edge of Penalty Area			

Corners	
Delivery Style	Total
Inswing	6
Outswing	3
Driven	

Uzbekistan





INDIVIDUAL DATA IN POSSESSION





In Possession - Distributions



#	Player	Passes Attempted	Passes Completed	Pass Completion %	Switches of Play	Crosses Attempted	Crosses Completed	Line Breaks Attempted	Line Breaks Completed	Line Break Completion %	Ball Progressions	Take Ons	Step Ins	Attempts at Goal	Goals
22	MESHAAL BARSHAM	50	36	72%	0	0	0	22	11	50%	0	0	0	0	0
2	PEDRO MIGUEL	41	31	76%	1	4		11	6	54%	2	1	1		
3	ALMAHDI ALI	92	84	91%				16	10	62%				3	
4	MOHAMMED WAAD	44	36	82%		1		18	9	50%	2	2			
5	TAREK SALMAN	51	43	84%		1		20	12	60%				1	
10	HASSAN ALHAYDOS	22	17	77%		1		7	6	85%					
11	AKRAM AFIF	31	24	77%		6	4	10	6	60%	2	1	1	2	
12	LUCAS MENDES	79	66	84%	1			32	22	68%				1	
19	ALMOEZ ALI	32	20	62%		1		3	3	100%				1	
20	AHMED FATHY	45	38	84%				14	13	92%					
24	JASSEM GABER	15	11	73%				4	3	75%	1		1	1	
6	ABDULAZIZ HATEM	18	13	72%				6	3	50%				1	
13	KHALID MUNEER	12	8	67%				3	2	66%					
17	ISMAIL MOHAMAD	23	16	70%		5	1	3	1	33%					
18	SULTAN ALBRAKE	12	11	92%				2	1	50%					
23	MOUSTAFA TAREK	4	2	50%				2	1	50%					

In Possession - Offers & Receptions



		Offer movement types								
# Player	Total Offers	In Front	In Between	Out to In	In to Out	In Behind	No Movement	Offers Received		
22 MESHAAL BARSHAM	10	0	0	0	0	0	10	4		
2 PEDRO MIGUEL	29			1	1	13	14	3		
3 ALMAHDI ALI	1						1	1		
4 MOHAMMED WAAD	58	11	1	1		25	20	16		
5 TAREK SALMAN	3						3	2		
10 HASSAN ALHAYDOS	28	5	9	2	4	4	4	8		
11 AKRAM AFIF	77	7	31	1	1	27	10	24		
12 LUCAS MENDES	11	1				1	9	5		
19 ALMOEZ ALI	42		13	1	4	22	2	10		
20 AHMED FATHY	21	9	8				4	8		
24 JASSEM GABER	10	1	3		1		5	6		
6 ABDULAZIZ HATEM	7	3	2				2	4		
13 KHALID MUNEER	36	5	16	2	1	9	3	7		
17 ISMAIL MOHAMAD	8	2				6		4		
18 SULTAN ALBRAKE	9	1				2	6	2		
23 MOUSTAFA TAREK	8	2	1		2		3	2		

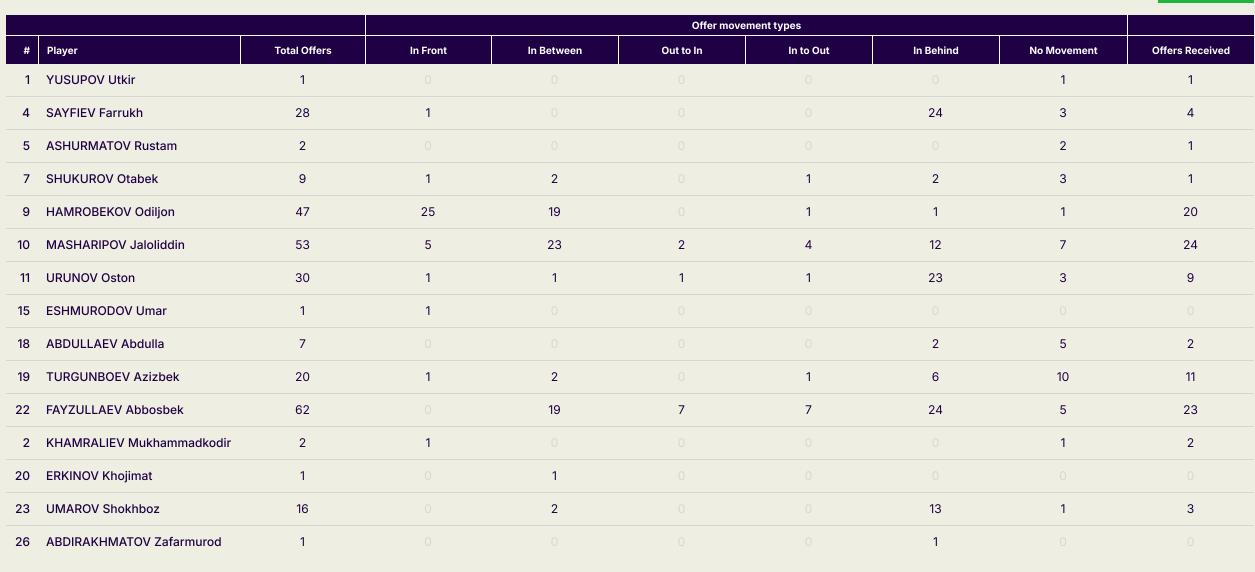
In Possession - Distributions



#	Player	Passes Attempted	Passes Completed	Pass Completion %	Switches of Play	Crosses Attempted	Crosses Completed	Line Breaks Attempted	Line Breaks Completed	Line Break Completion %	Ball Progressions	Take Ons	Step Ins	Attempts at Goal	Goals
1	YUSUPOV Utkir	40	14	35%	5	0	0	29	6	20%	0	0	0	0	0
4	SAYFIEV Farrukh	53	45	85%		2	1	20	15	75%					
5	ASHURMATOV Rustam	49	34	69%	1			21	13	61%				1	
7	SHUKUROV Otabek	50	40	80%		2	1	20	14	70%	3	1	2	3	
9	HAMROBEKOV Odiljon	66	51	77%		2	1	21	17	80%				3	1
10	MASHARIPOV Jaloliddin	53	42	79%	1	13	2	17	12	70%	3	2	1	2	
11	URUNOV Oston	16	14	88%		1		5	3	60%	1	1		1	
15	ESHMURODOV Umar	27	21	78%	1			6	3	50%					
18	ABDULLAEV Abdulla	41	34	83%				19	14	73%	1		1		
19	TURGUNBOEV Azizbek	56	42	75%	1			15	6	40%	2	1	1	2	
22	FAYZULLAEV Abbosbek	25	17	68%		1		7	3	42%	3	3		1	
2	KHAMRALIEV Mukhammadkodir	8	4	50%				5	2	40%					
20	ERKINOV Khojimat	1	1	100%											
23	UMAROV Shokhboz	6	3	50%				3	1	33%	3	2	1	1	
26	ABDIRAKHMATOV Zafarmurod	5	5	100%				2	2	100%					

In Possession - Offers & Receptions







INDIVIDUAL DATA OUT OF POSSESSION





Out of Possession



#	Player	Tackles Made / Won	Blocks	Interceptions	Pressing Direct	Pressing Indirect	Duels Won - Aerial	Duels Won - Physical	Possession Contests won	Clearances	Loose Ball Receptions	Pushing On	Pushing On into Pressing	Possession Regains	Possession Interrupted
22	MESHAAL BARSHAM	1/0	0	0	0	0	0	0	0	0	3	0	0	6	0
2	PEDRO MIGUEL	6 / 0	10		6	17	6		6	7	7	36	13	8	8
3	ALMAHDI ALI	6 / 0	1	1	8	7	11		11	10	10	19	3	9	11
4	MOHAMMED WAAD	4 / 0	4	1	1	13	3		3	9	5	24	11	7	10
5	TAREK SALMAN	3 / 0	7	3	6	4	2		3	7	4	9	6	10	8
10	HASSAN ALHAYDOS	2 / 1	2		3	20				3	4	23	15	1	2
11	AKRAM AFIF	4 / 0	1		2	29	2		3	2	4	29	13	2	4
12	LUCAS MENDES	2 / 1	8	3	3	6	7	1	9	21	8	18	1	9	20
19	ALMOEZ ALI	4 / 0	3		5	31	10		10	2	6	12	8	2	2
20	AHMED FATHY	7 / 1	5	3	13	21	7		9	10	12	23	8	7	12
24	JASSEM GABER	5 / 0	1		8	23	3		3	2	8	16	8	2	4
6	ABDULAZIZ HATEM	2/0			3	7			1	2	7	3	3	1	3
13	KHALID MUNEER	4 / 0	1	1	5	18	2		2	2	1	17	9	1	3
17	ISMAIL MOHAMAD	3 / 0	3	1	2	2	1		1		6	8	1		3
18	SULTAN ALBRAKE	1/1				2						4	1	1	
23	MOUSTAFA TAREK				1	2					1	1			

Out of Possession





#	Player	Tackles Made / Won	Blocks	Interceptions	Pressing Direct	Pressing Indirect	Duels Won - Aerial	Duels Won - Physical	Possession Contests won	Clearances	Loose Ball Receptions	Pushing On	Pushing On into Pressing	Possession Regains	Possession Interrupted
1	YUSUPOV Utkir	0 / 0	0	0	0	0	0	0	0	0	7	0	0	13	0
4	SAYFIEV Farrukh	1/0	2		5	8	2		2	5	10	22	5	2	6
5	ASHURMATOV Rustam	1/0	4	2	1	6	6		6	17	6	8	1	12	14
7	SHUKUROV Otabek	7 / 1	4		8	6	3		5	2	11	19	12	7	4
9	HAMROBEKOV Odiljon	7 / 1	2	3	7	32	1		1	5	21	41	20	6	5
10	MASHARIPOV Jaloliddin	10 / 0	5		12	25	2		2	2	10	21	7	4	5
11	URUNOV Oston		1		3	16					4	5	3	2	
15	ESHMURODOV Umar	1/0	5		3	3	2		2	12	6	19	3	8	10
18	ABDULLAEV Abdulla	4 / 1	1	1	7	8	2		3	15	4	20	9	8	11
19	TURGUNBOEV Azizbek	6 / 0	4	1	6	13	10		11	2	13	20	7	8	4
22	FAYZULLAEV Abbosbek	8 / 2	3	1	9	38	1		1	1	5	30	21	7	4
2	KHAMRALIEV Mukhammadkodir										3	2		1	
20	ERKINOV Khojimat	1/0			2	3					1	4	4		
23	UMAROV Shokhboz		1		4	17	1	1	2	1	1	8	7		1
26	ABDIRAKHMATOV Zafarmurod	1/0	2		1	2				2	1	4	1		2



INDIVIDUAL DATA PHYSICAL





Physical Data



#	Player	Total Distance (m)	Zone 1: 0-7 km/h (m)	Zone 2: 7-15 km/h (m)	Zone 3: 15-20 km/h (m)	Zone 4: 20-25 km/h (m)	Zone 5: 25+ km/h (m)	High Speed Runs (Zone 4)	Sprints (Zone 5)	Top Speed (km/h)
22	MESHAAL BARSHAM	6643.3	4826.0	1651.6	121.4	32.9	11.4	5.0	1.0	27.8
2	PEDRO MIGUEL	13241.9	6257.2	4481.2	1527.9	650.7	324.9	83.0	23.0	33.6
3	ALMAHDI ALI	12693.2	6334.3	4318.1	1471.1	449.4	120.3	54.0	10.0	33.0
4	MOHAMMED WAAD	13275.7	5098.8	4874.7	1784.5	1004.8	512.9	134.0	34.0	31.8
5	TAREK SALMAN	10916.1	4373.9	4628.1	1164.9	510.6	238.6	72.0	16.0	32.9
10	HASSAN ALHAYDOS	6526.8	2056.5	2674.9	1192.3	485.1	117.9	56.0	9.0	29.6
11	AKRAM AFIF	13224.8	6406.9	3934.7	1454.9	798.5	629.7	119.0	36.0	33.4
12	LUCAS MENDES	13219.8	5740.5	5120.1	1592.5	583.2	183.4	74.0	14.0	29.8
19	ALMOEZ ALI	14422.3	6406.4	5369.5	1478.9	774.9	392.6	114.0	34.0	33.9
20	AHMED FATHY	13335.7	4552.0	5187.8	2814.4	645.9	135.6	75.0	10.0	31.0
24	JASSEM GABER	9132.3	3410.8	3853.5	1371.5	443.1	53.4	48.0	5.0	30.0
6	ABDULAZIZ HATEM	6078.3	2234.0	2533.8	816.1	368.6	125.9	42.0	9.0	29.7
13	KHALID MUNEER	8868.1	3790.0	3012.4	1325.5	587.2	153.0	74.0	13.0	29.2
17	ISMAIL MOHAMAD	3703.0	1621.5	1169.8	480.6	284.0	147.1	43.0	12.0	29.9
18	SULTAN ALBRAKE	1788.0	545.7	688.2	315.3	201.3	37.6	22.0	4.0	29.3
23	MOUSTAFA TAREK	2456.4	929.5	1015.1	380.9	115.4	15.5	18.0	2.0	29.9

Physical Data

Uzbekistan



#	Player	Total Distance (m)	Zone 1: 0-7 km/h (m)	Zone 2: 7-15 km/h (m)	Zone 3: 15-20 km/h (m)	Zone 4: 20-25 km/h (m)	Zone 5: 25+ km/h (m)	High Speed Runs (Zone 4)	Sprints (Zone 5)	Top Speed (km/h)
1	YUSUPOV Utkir	7231.0	5967.6	1030.5	178.7	54.2				24.4
4	SAYFIEV Farrukh	11936.3	4978.2	4163.1	1532.0	809.3	453.7	102.0	28.0	31.4
5	ASHURMATOV Rustam	13886.7	5281.9	6105.1	1548.6	699.1	251.9	88.0	16.0	30.3
7	SHUKUROV Otabek	15115.2	5794.6	6855.7	1735.1	589.1	140.7	71.0	12.0	30.5
9	HAMROBEKOV Odiljon	15907.9	5217.7	6545.8	3000.8	1003.5	140.0	107.0	13.0	29.5
10	MASHARIPOV Jaloliddin	15753.7	6052.0	6293.0	2427.2	807.3	174.3	110.0	19.0	29.1
11	URUNOV Oston	8610.8	3398.4	3402.7	1001.2	347.3	461.1	66.0	24.0	33.6
15	ESHMURODOV Umar	13354.7	5370.5	6014.3	1151.9	563.3	254.6	69.0	18.0	30.5
18	ABDULLAEV Abdulla	12878.9	5518.3	5115.1	1389.9	613.9	241.6	77.0	13.0	32.3
19	TURGUNBOEV Azizbek	12569.3	4913.3	4985.6	1703.2	764.4	202.8	90.0	15.0	31.8
22	FAYZULLAEV Abbosbek	13605.7	5346.4	5080.8	1874.6	937.7	366.1	125.0	29.0	31.8
2	KHAMRALIEV Mukhammadkodir	1766.0	624.8	672.2	343.7	95.6	29.7	16.0	2.0	29.2
20	ERKINOV Khojimat	1178.9	302.6	493.9	269.8	82.2	30.3	11.0	2.0	29.3
23	UMAROV Shokhboz	7063.2	2776.5	2687.7	937.9	439.1	222.0	62.0	14.0	32.8
26	ABDIRAKHMATOV Zafarmurod	2687.5	1076.8	1018.0	346.8	184.7	61.2	20.0	5.0	29.7



