



## United Arab Emirates 3 - 1 Hong Kong, China

Group C - Match 6 14 January 2024 17:30 Kick Off Khalifa International Stadium

# POST MATCH SUMMARY REPORT

#### Match Summary - Teams

## **United Arab Emirates**

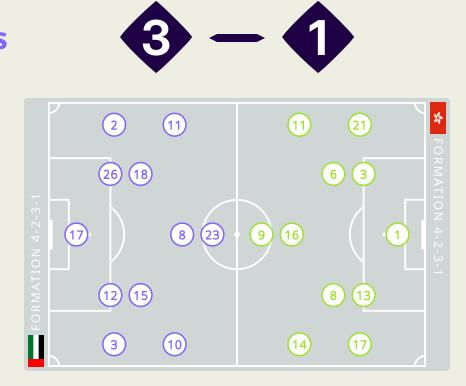
#### STARTING

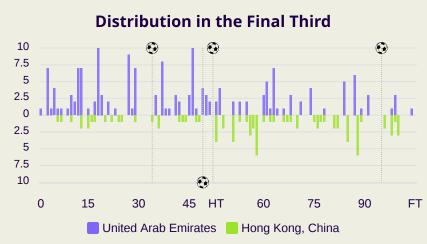
$\otimes$	17	GK	KHALID EISA (C)
$\otimes$	2	FW	ABDULLA IDREES <b>22'</b>
$\bigcirc$	3	DF	ZAYED SULTAN 💿 52' 🖡 88
$\bigcirc$	8	MF	TAHNOON ALZAABI 🛛 🖊 68'
$\bigcirc$	10	FW	FABIO LIMA 🛛 🖊 68'
$\otimes$	11	FW	CAIO CANEDO
$\otimes$	12	DF	KHALIFA ALHAMMADI
$\bigcirc$	15	MF	YAHIA NADER 🛛 🖊 81'
$\bigcirc$	18	MF	ABDALLA RAMADAN 🛛 🖊 89'
$\bigcirc$	23	FW	SULTAN ADIL 💿 34'
$\bigcirc$	26	DF	BADER NASSER

#### SUBSTITUTES

$\otimes$	1	GK	ALI KHASEIF
$\otimes$	22	GK	HASSAN HAMZA
$\otimes$	4	DF	KHALID ALHASHMI 👔 🚹 89'
$\bigcirc$	5	MF	ALI SALMIN 🕇 81'
$\otimes$	6	MF	MAJID RASHID
$\otimes$	7	FW	ALI MABKHOUT
$\odot$	9	FW	ALI SALEH
$\otimes$	13	DF	MOHAMAD ALATTAS
$\otimes$	14	MF	ABDULLA SALMEEN 🔒 🕇 68'
$\otimes$	16	MF	MOHAMMED ABBAS
$\otimes$	19	DF	KHALED ALDHANHANI
$\otimes$	20	FW	YAHYA ALGHASSANI 🛛 🕇 68'
$\otimes$	21	FW	HARIB ABDALLA
$\otimes$	24	DF	AHMAD JAMIL 🚹 88'
$\bigcirc$	25	DF	ABDULRAHMAN SALEH

**⊙** 90+5'





## Hong Kong, China

	ST	'ARTI	NG
(C) YAPP Hung Fai	GK	1	8
<b>31'</b> GERBIG Oliver	DF	3	0
WU Chun Ming	MF	6	8
<b>↓ 90+1'</b> TAN Chun Lok	MF	8	8
ORR Matt	FW	9	8
EVERTON CAMARGO	FW	11	8
<b> 90+1'</b> LI Ngai Hoi	DF	13	8
🔸 67' POON Pui Hin	FW	14	0
<b>478' 😌 49'</b> CHAN Philip	MF	16	8
CHAN Shinichi	DF	17	8
<b>↓ 67' 27'</b> YUE Tze Nam	DF	21	8

#### SUBSTITUTES

SF.

	NC	5 Wai Him	GK	18	8
	TS	E Ka Wing	GK	19	8
	TSE	Ka Keung	DF	2	8
1 90	<b>)+1'</b> VA	AS NUNEZ	DF	4	8
		HELIO	DF	5	0
	LAW	' Tsz Chun	FW	7	8
1	• <b>78'</b> W	/ONG Wai	MF	10	0
	LAN	1 Hin Ting	MF	12	8
	CHAN	IG Hei Yin	MF	15	0
<b>67'</b> UDE	BULUZO	R Michael	FW	20	8
1	90+1'	YU Jesse	MF	22	8
	SUN	Ming Him	FW	23	8
	J	lU Yingzhi	MF	24	0
	<b>1</b> 67'	STEFAN	FW	25	8
		JUNINHO	FW	26	8

14 January 2024 - Khalifa International Stadium - 17:30

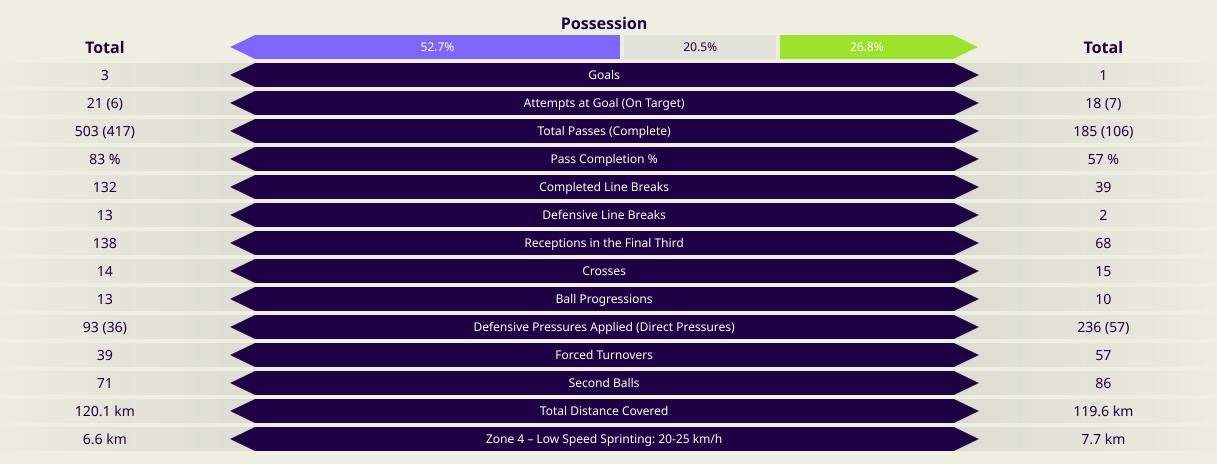
#### **Match Summary - Key Statistics**

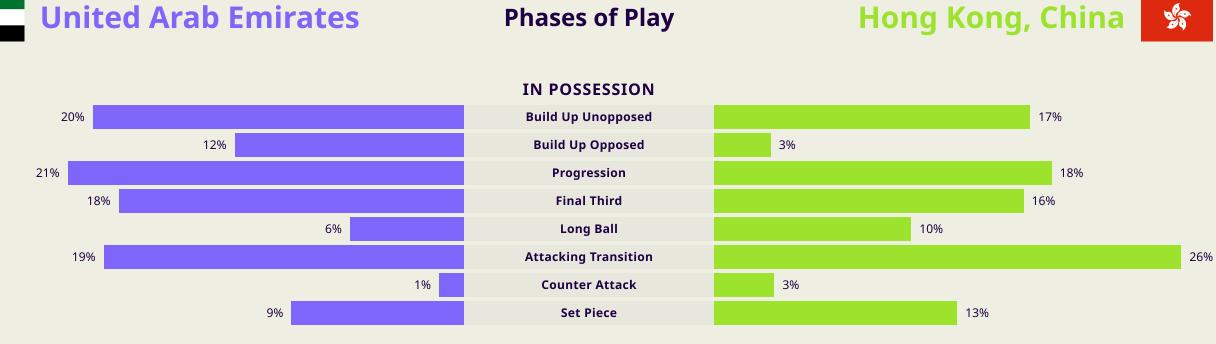
## **United Arab Emirates**



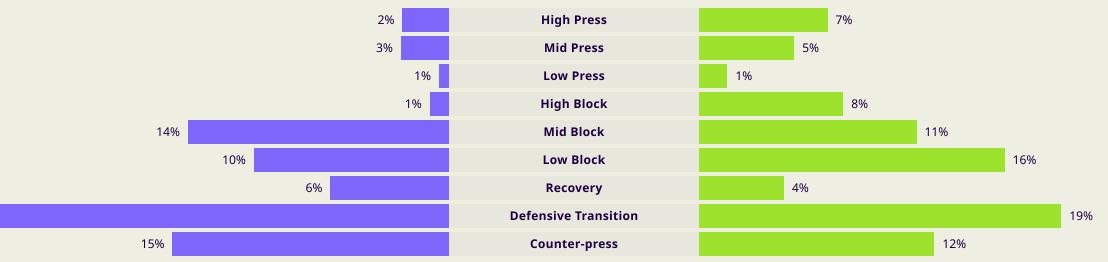


S.





**OUT OF POSSESSION** 



26%



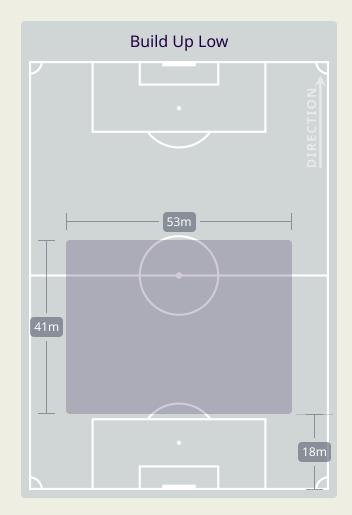
# **IN POSSESSION**

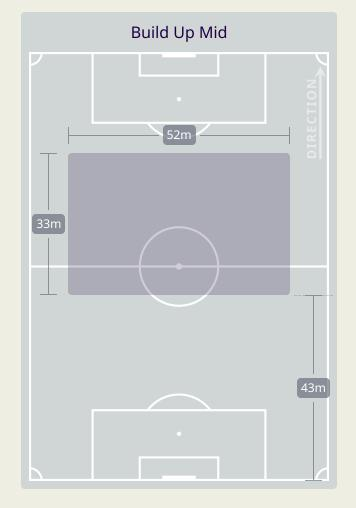
# United Arab Emirates v Hong Kong, China

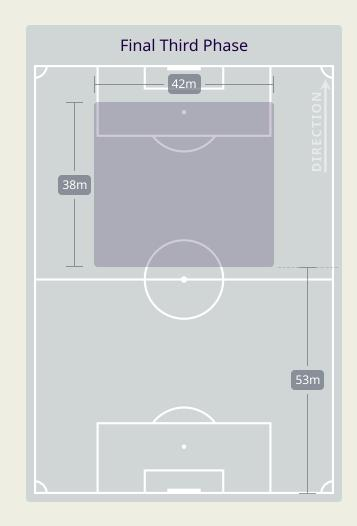


### In Possession Line Height & Team Length





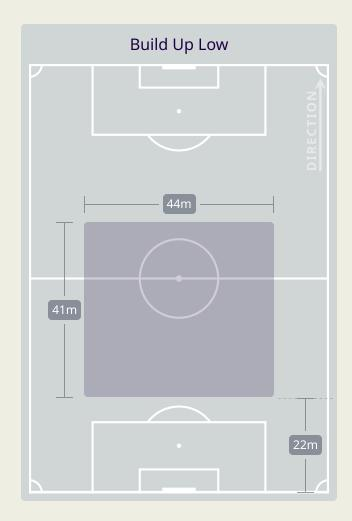


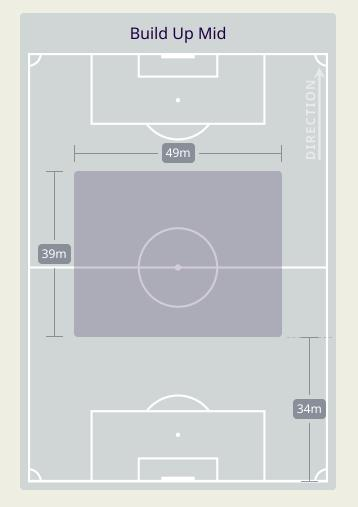


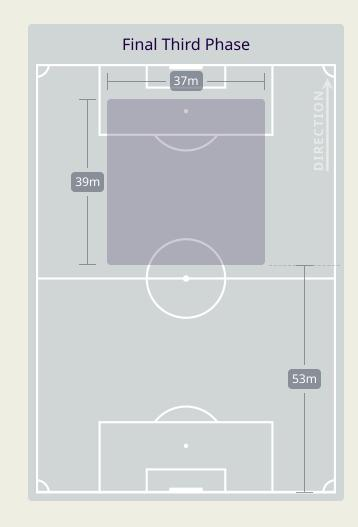
#### In Possession Line Height & Team Length

#### Hong Kong, China S.



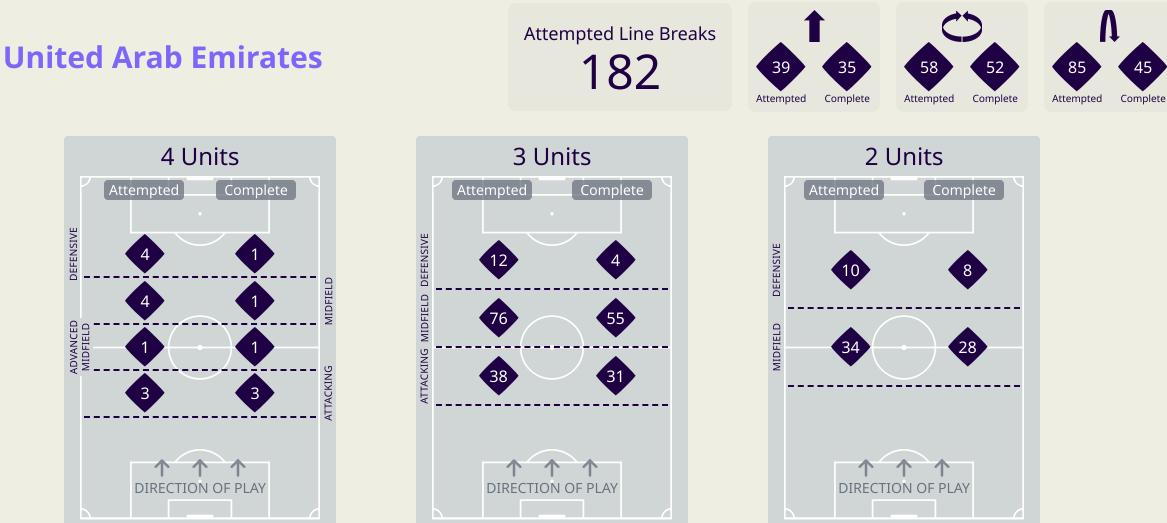






45

#### **Line Breaks**



Attempted Line Breaks	12
Inside Shape	7
Outside Shape	5

Attempted Line Breaks	126
Inside Shape	65
Outside Shape	61

Attempted Line Breaks

Inside Shape

Outside Shape

44

28

16

#### **Line Breaks**

#### Attempted Line Breaks Hong Kong, China SF. 89 9 Attempted Complete Attempted 3 Units 4 Units Complete Complete Attempted Attempted Attempted DEFENSIVE ATTACKING MIDFIELD DEFENSIVE DEFENSIVE $\mathbf{0}$ 5 MIDFIELD 0 32 ADVANCED MIDFIELD MIDFIELD 0 0 ATTACKING 0 0

Attempted Line Breaks
Incide Chane
Inside Shape
Outside Shape
•

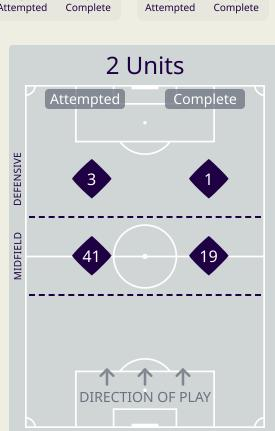
DIRECTION OF PLAY

1

1

0





Λ

25

Complete

69

Attempted

Attempted Line Breaks	44
Inside Shape	38
Outside Shape	6

#### Line Breaks



						4 U	nits		3 Units			2 L	Inits	Direction			Distribution Type		
#	Player	Line Breaks Attempted	Line Breaks Completed	Line Break Completion %	Attacking Line	Attacking Midfield Line	Midfield Line	Defensive Line	Attacking Line	Midfield Line	Defensive Line	Midfield Line	Defensive Line	Through	Around	Over	Pass	Cross	Ball Progression
17	KHALID EISA	28	14	50%	1	1	1		3	17	1	4		1		27	28		
2	ABDULLA IDREES	17	14	82%				1	5	5		4	2	2	5	10	17		
3	ZAYED SULTAN	13	10	76%					5	6	1	1		1	8	4	13		
8	TAHNOON ALZAABI	14	10	71%					1	5	3	3	2	5	5	4	10	2	2
10	FABIO LIMA	12	10	83%				1		6	2	3			6	6	12		
11	CAIO CANEDO	5	4	80%						2		1	2		3	2	5		
12	KHALIFA ALHAMMADI	19	14	73%	2		1		11	5				3	8	8	18		1
15	YAHIA NADER	11	10	90%					3	4		4		6	3	2	11		
18	ABDALLA RAMADAN	27	23	85%			1	1		15	1	9		14	10	3	27		
23	SULTAN ADIL	8	3	37%			1	1		1	1	1	3	3	2	3	7		1
26	BADER NASSER	17	13	76%					10	4		3		2	7	8	17		
4	KHALID ALHASHMI																		
5	ALI SALMIN	3	3	100%						2	1			2		1	3		
14	ABDULLA SALMEEN	1									1					1	1		
20	YAHYA ALGHASSANI	2	2	100%						1			1		1	1	1	1	
24	AHMAD JAMIL	5	2	40%						3	1	1				5	5		

### Line Breaks

## Hong Kong, China 🦙



						4 Uı	nits		3 Units			2 L	Jnits		Direction		Distribution Type		
#	Player	Line Breaks Attempted	Line Breaks Completed	Line Break Completion %	Attacking Line	Attacking Midfield Line	Midfield Line	Defensive Line	Attacking Line	Midfield Line	Defensive Line	Midfield Line	Defensive Line	Through	Around	Over	Pass	Cross	Ball Progression
1	YAPP Hung Fai	9	3	33%					1	3		5				9	9		
3	GERBIG Oliver	12	5	41%					2	6		4			1	11	12		
6	WU Chun Ming	10	4	40%			1			1		8		1	1	8	10		
8	TAN Chun Lok	10	7	70%						6		4		4	2	4	9	1	
9	ORR Matt	1	1	100%								1				1	1		
11	EVERTON CAMARGO	4	1	25%							2	1	1			4	2	2	
13	LI Ngai Hoi	6							1	4		1				6	6		
14	POON Pui Hin	1	1	100%							1				1		1		
16	CHAN Philip	4	1	25%						1		2	1		2	2	4		
17	CHAN Shinichi	21	11	52%					3	6	1	10	1	3	1	17	21		
21	YUE Tze Nam	6	3	50%						3		3			1	5	6		
4	VAS NUNEZ																		
10	WONG Wai	4	2	50%						2		2		3		1	3		1
20	UDEBULUZOR Michael																		
22	YU Jesse																		
25	STEFAN	1									1					1	1		

### **Passing Networks**



#	Passes From $\downarrow \downarrow$ to $\rightarrow$	KHALID	ABDULLA	ZAYED	TAHNOON	FABIO	CAIO	KHALIFA	YAHIA	ABDALLA	SULTAN	BADER	KHALID	ALI	ABDULLA	үанүа	AHMAD	Top 5 Player to Player Passers		
		EISA	IDREES	SULTAN	ALZAABI	LIMA	CANEDO	ALHAMMADI	NADER	RAMADAN	ADIL	NASSER	ALHASHMI	SALMIN	SALMEEN	ALGHASSANI	JAMIL	Player	Passed To	% of Total Team Passes
17	KHALID EISA		5	0		1	2	9	1	1	1	6						FABIO	ABDALLA	3.6%
2	ABDULLA IDREES			0	7		8		3	6	2	4						LIMA	RAMADAN	3.0 %
3	ZAYED SULTAN		0		4	11	2	1	6	3	1							ZAYED SULTAN	FABIO LIMA	2.8%
8	TAHNOON ALZAABI		3	2		7	4		5	8	1							YAHIA	KHALIFA	2.8%
10	FABIO LIMA		5	9	3		4	1	3	14	1	1						NADER	ALHAMMADI	2.0 /0
11	CAIO CANEDO		5		4	1		0	5	8	2	1		1		1		ABDALLA RAMADAN	YAHIA NADER	2.8%
12	KHALIFA ALHAMMADI	9	1	8		4			4	3		4		1				ABDALLA		2.0%
15	YAHIA NADER	2	2	5	10	5	1	11		7	3	5			1			RAMADAN	FABIO LIMA	2.8%
18	ABDALLA RAMADAN	2	6	2	6	11	6	4	11		4	8			1	1				
23	SULTAN ADIL				2	5	5		2	3		1	0			4				
26	BADER NASSER	8	5	2	3		5	3	1	1			0							
4	KHALID ALHASHMI											0		0	0					
5	ALI SALMIN		1				1				1		0		0	1	1			
14	ABDULLA SALMEEN										1		0	0		1				
20	YAHYA ALGHASSANI			2							1				1		1			
24	AHMAD JAMIL															0				

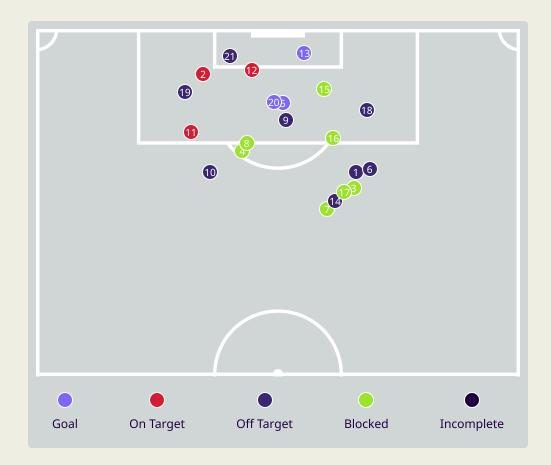
### **Passing Networks**

## Hong Kong, China



#	Passes From $\downarrow$ to $ ightarrow$	YAPP	GERBIG	WU Chun		ORR Matt	EVERTON	LI Ngai Hoi	POON Pui	CHAN	CHAN	YUE Tze	VAS NUNEZ	WONG Wai	UDEBULUZOR	YU Jesse	STEFAN	Το	Top 5 Player to Player P	
		Hung Fai	Oliver	Ming	Lok	onnematt	CAMARGO		Hin	Philip	Shinichi	Nam			Michael			Player	Passed To	% of Total Team Passes
1	YAPP Hung Fai		4	1				2				1						TAN	EVERTON	
3	GERBIG Oliver	1		0	1		2	4			1				1	1		Chun Lok	CAMARGO	6.6%
6	WU Chun Ming				0	0	2					1		2				YAPP	GERBIG	5.3%
8	TAN Chun Lok		1			0	5	1	1	1	2	1			1		2	Hung Fai	Oliver	0.078
9	ORR Matt				0		1	0			1							GERBIG Oliver	LI Ngai Hoi	5.3%
11	EVERTON CAMARGO				2			0				1						LI Ngai	CHAN	3.9%
13	LI Ngai Hoi	2	1				0		0		3							Hoi	Shinichi	3.9%
14	POON Pui Hin					1	2	0		1	0							YAPP Hung Fai	LI Ngai Hoi	2.6%
16	CHAN Philip		2		1			1	0		2									
17	CHAN Shinichi				2			1				0	0	1						
21	YUE Tze Nam			1			2						0	0						
4	VAS NUNEZ													0						
10	WONG Wai				2	1									1	1				
20	UDEBULUZOR Michael													0						
22	YU Jesse										1				0					
25	STEFAN		1	2											0	0				







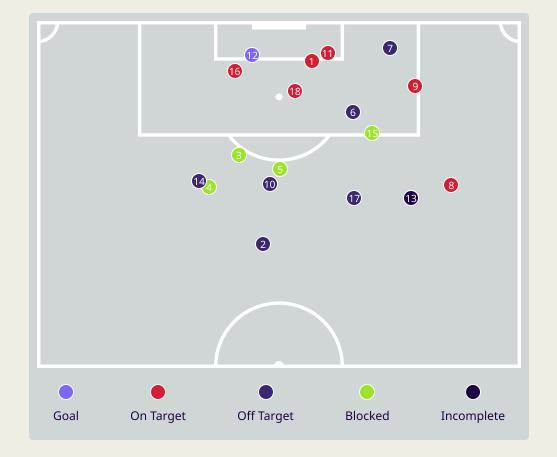


Time	Player	Outcome	Body Part	Delivery Type
11	11 CAIO CANEDO	Deflected Off Target - Defensive Event	Right Foot	Pass
17	11 CAIO CANEDO	On Target - Saved	Head	Pass
21	10 FABIO LIMA	Incomplete - Blocked	Left Foot	Pass
30	23 SULTAN ADIL	Incomplete - Blocked	Left Foot	Loose Ball
33	23 SULTAN ADIL	On Target - Goal	Left Foot	Penalty
38	10 FABIO LIMA	Deflected Off Target - Defensive Event	Left Foot	Pass
39	10 FABIO LIMA	Incomplete - Blocked	Left Foot	Freekick
46	23 SULTAN ADIL	Incomplete - Blocked	Left Foot	Loose Ball
47	8 TAHNOON ALZAABI	Off Target	Left Foot	Pass
50	18 ABDALLA RAMADAN	Off Target	Left Foot	Pass
51	18 ABDALLA RAMADAN	On Target - Saved	Left Foot	Pass
51	23 SULTAN ADIL	On Target - Saved	Left Foot	Other
51	3 ZAYED SULTAN	On Target - Goal	Right Foot	Other
55	8 TAHNOON ALZAABI	Off Target	Left Foot	Pass
74	23 SULTAN ADIL	Incomplete - Blocked	Right Foot	Loose Ball
74	12 KHALIFA ALHAMMADI	Incomplete - Blocked	Right Foot	Loose Ball
74	15 YAHIA NADER	Incomplete - Blocked	Left Foot	Loose Ball



Time	Player	Outcome	Body Part	Delivery Type
84	20 YAHYA ALGHASSANI	Off Target	Right Foot	Corner
87	20 YAHYA ALGHASSANI	Off Target	Right Foot	Pass
94	20 YAHYA ALGHASSANI	On Target - Goal	Right Foot	Penalty
99	23 SULTAN ADIL	Off Target	Head	Cross

## Hong Kong, China 🦙





## Hong Kong, China 🧏



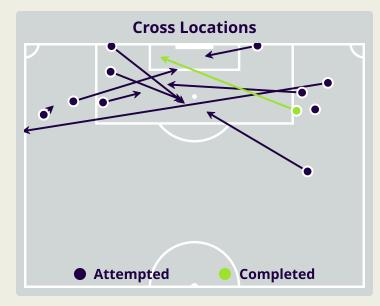
Time	Player	Outcome	Body Part	Delivery Type
0	11 EVERTON CAMARGO	On Target - Saved	Head	Pass
2	13 LI Ngai Hoi	Off Target	Left Foot	Other
8	11 EVERTON CAMARGO	Incomplete - Blocked	Left Foot	Pass
15	17 CHAN Shinichi	Incomplete - Blocked	Left Foot	Loose Ball
25	8 TAN Chun Lok	Incomplete - Blocked	Right Foot	Loose Ball
25	9 ORR Matt	Deflected Off Target - Defensive Event	Left Foot	Loose Ball
26	11 EVERTON CAMARGO	Off Target	Left Foot	Corner
28	11 EVERTON CAMARGO	On Target - Saved	Left Foot	Ball Progression
29	11 EVERTON CAMARGO	On Target - Saved	Left Foot	Pass
36	9 ORR Matt	Off Target	Left Foot	Pass
43	9 ORR Matt	On Target - Saved	Head	Corner
48	16 CHAN Philip	On Target - Goal	Right Foot	Cross
56	11 EVERTON CAMARGO	Incomplete	Left Foot	Pass
57	17 CHAN Shinichi	Off Target	Left Foot	Loose Ball
62	11 EVERTON CAMARGO	Incomplete - Blocked	Right Foot	Other
89	9 ORR Matt	On Target - Saved	Head	Other
90	10 WONG Wai	Off Target	Right Foot	Ball Progression

## Hong Kong, China 😽



Time	Player	Outcome	Body Part	Delivery Type
98	20 UDEBULUZOR Michael	On Target - Saved	Head	Cross

### **Crosses (Open Play)**



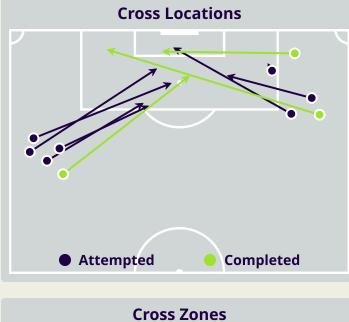






#	Player	Inswing	Outswing	Driven	Lofted	Cutback	Push Cross	Total Attempted
17	KHALID EISA	0	0	0	0	0	0	0
2	ABDULLA IDREES						1	1
3	ZAYED SULTAN			1				1
8	TAHNOON ALZAABI	1	1	1	1	1		5
10	FABIO LIMA							
11	CAIO CANEDO		1			1		2
12	KHALIFA ALHAMMADI							
15	YAHIA NADER							
18	ABDALLA RAMADAN					1		1
23	SULTAN ADIL							
26	BADER NASSER							
4	KHALID ALHASHMI							
5	ALI SALMIN							
14	ABDULLA SALMEEN							
20	YAHYA ALGHASSANI		1					1
24	AHMAD JAMIL							

#### **Crosses (Open Play)**





#### **Delivery Type** Inswing 2 Outswing 5 Driven Lofted 1 Cutback Push Cross 2 Total 3 6 9 12 0 Attempted Completed 10 3 **Most Crosses Attempted CHAN Shinichi** LEFT BACK

## Hong Kong, China



#	Player	Inswing	Outswing	Driven	Lofted	Cutback	Push Cross	Total Attempted
1	YAPP Hung Fai	0	0	0	0	0	0	0
3	GERBIG Oliver							
6	WU Chun Ming							
8	TAN Chun Lok							
9	ORR Matt		1					1
11	EVERTON CAMARGO	2			1			3
13	LI Ngai Hoi							
14	POON Pui Hin							
16	CHAN Philip							
17	CHAN Shinichi		4					4
21	YUE Tze Nam						2	2
4	VAS NUNEZ							
10	WONG Wai							
20	UDEBULUZOR Michael							
22	YU Jesse							
25	STEFAN							

#### **Offering to Receive**



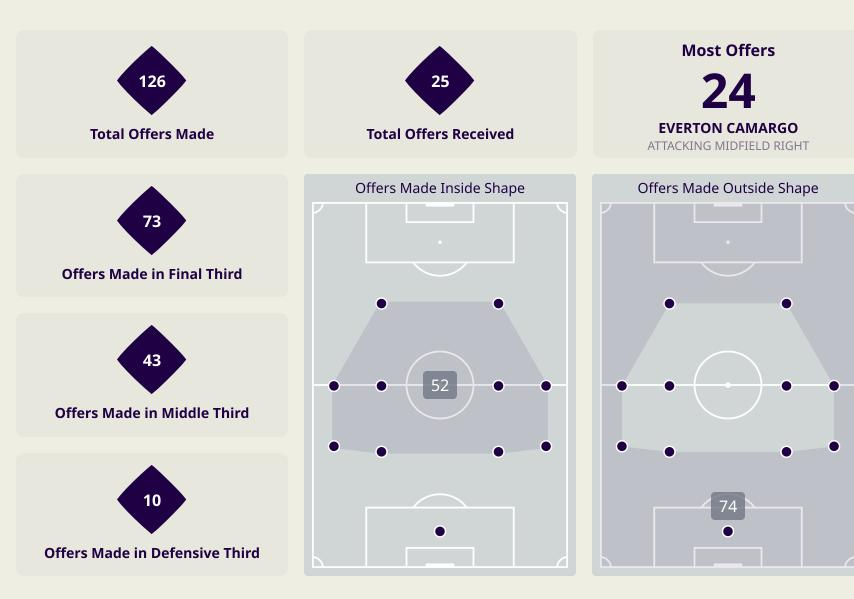


#	Player	Offers Made	Offers Received	% Made & Received
17	KHALID EISA	4	2	50%
2	ABDULLA IDREES	27	6	22.2%
3	ZAYED SULTAN	39	13	33.3%
8	TAHNOON ALZAABI	29	9	31%
10	FABIO LIMA	25	8	32%
11	CAIO CANEDO	65	25	38.5%
12	KHALIFA ALHAMMADI	6	4	66.7%
15	YAHIA NADER	11	4	36.4%
18	ABDALLA RAMADAN	26	13	50%
23	SULTAN ADIL	59	7	11.9%
26	BADER NASSER	27	13	48.1%
4	KHALID ALHASHMI	1	0	0%
5	ALI SALMIN	1	0	0%
14	ABDULLA SALMEEN	16	1	6.2%
20	YAHYA ALGHASSANI	7	3	42.9%
24	AHMAD JAMIL	3	0	0%

#### **Offering to Receive**

## Hong Kong, China





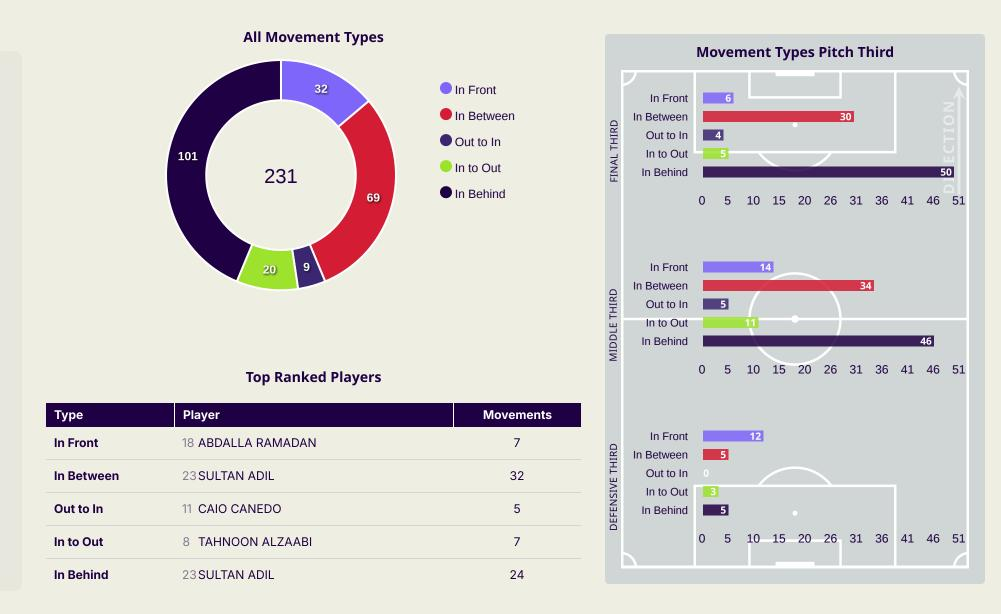
#	Player	Offers Made	Offers Received	% Made & Received
1	YAPP Hung Fai	0	0	0%
3	GERBIG Oliver	1	0	0%
6	WU Chun Ming	7	2	28.6%
8	TAN Chun Lok	12	1	8.3%
9	ORR Matt	13	0	0%
11	EVERTON CAMARGO	24	6	25%
13	LI Ngai Hoi	5	2	40%
14	POON Pui Hin	8	0	0%
16	CHAN Philip	20	2	10%
17	CHAN Shinichi	10	3	30%
21	YUE Tze Nam	8	2	25%
4	VAS NUNEZ	0	0	0%
10	WONG Wai	6	4	66.7%
20	UDEBULUZOR Michael	2	1	50%
22	YU Jesse	1	1	100%
25	STEFAN	9	1	11.1%

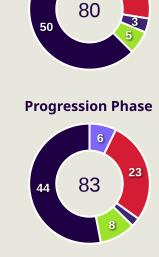
#### **Movement to Receive**

**Movement Types by Phase** 

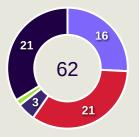
**Final Third Phase** 

United Arab Emirates





#### **Build Up Phase**



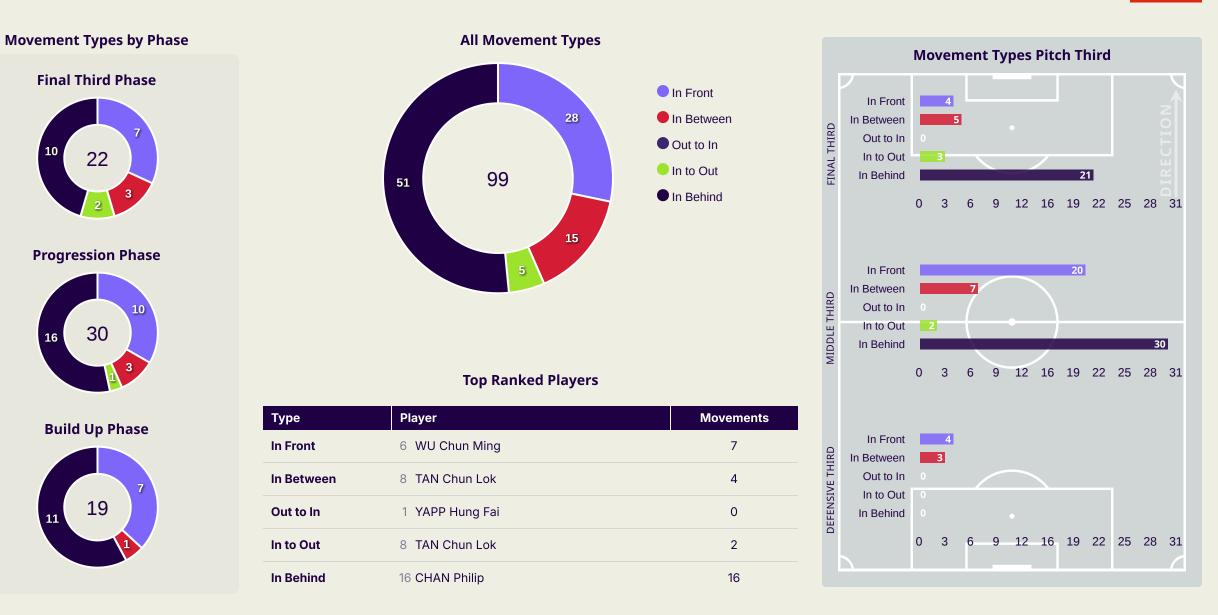
#### **Movement to Receive**

**Final Third Phase** 

22

10

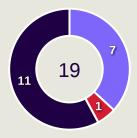
¥? Hong Kong, China



**Progression Phase** 10 30 16

#### **Build Up Phase**

3





# **OUT OF POSSESSION**

# United Arab Emirates v Hong Kong, China



#### **Defensive Actions**

United Arab Emirates

Passes

Crosses

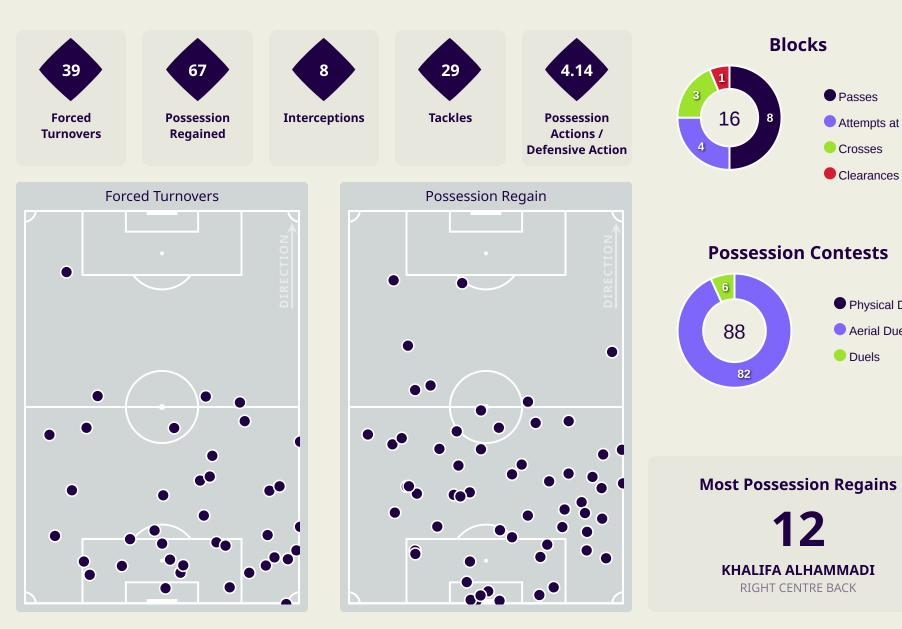
Clearances

Attempts at Goal

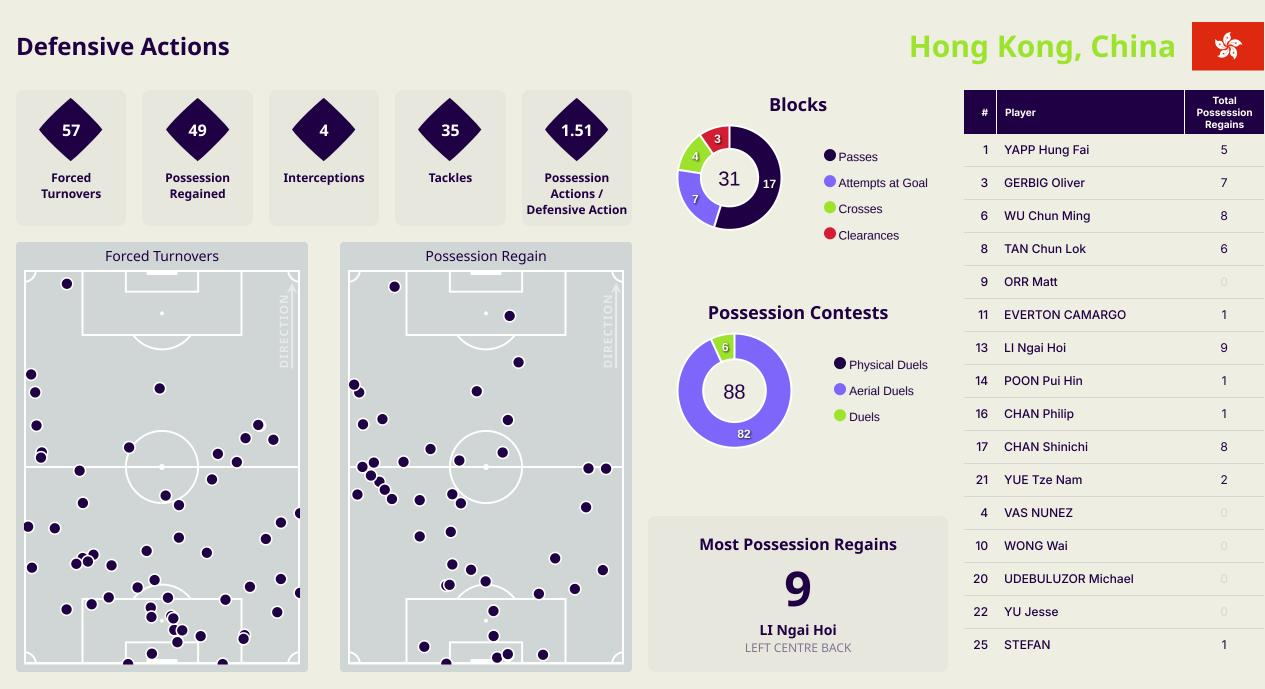
 Physical Duels Aerial Duels

Duels



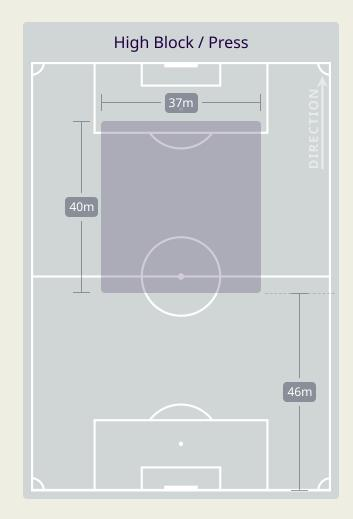


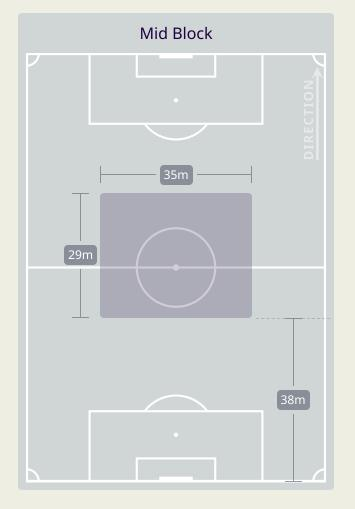
#	Player	Total Possession Regains
17	KHALID EISA	9
2	ABDULLA IDREES	7
3	ZAYED SULTAN	8
8	TAHNOON ALZAABI	4
10	FABIO LIMA	1
11	CAIO CANEDO	2
12	KHALIFA ALHAMMADI	12
15	YAHIA NADER	2
18	ABDALLA RAMADAN	6
23	SULTAN ADIL	1
26	BADER NASSER	4
4	KHALID ALHASHMI	3
5	ALI SALMIN	5
14	ABDULLA SALMEEN	2
20	YAHYA ALGHASSANI	
24	AHMAD JAMIL	1

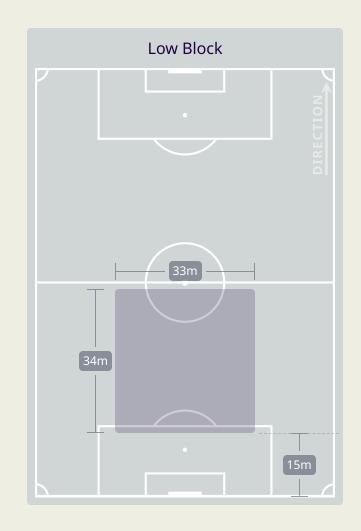


### **Defensive Line Height & Team Length**



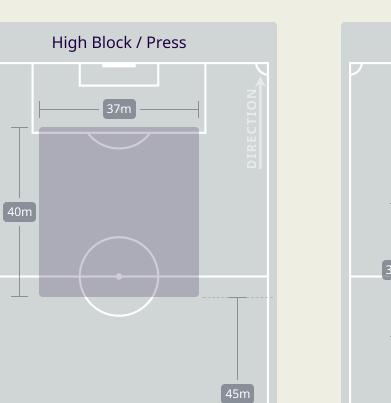




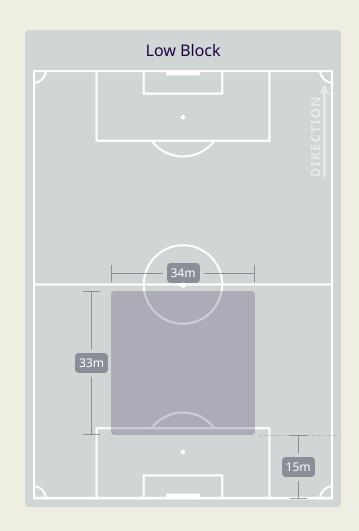


### **Defensive Line Height & Team Length**

## Hong Kong, China







#### **Defensive Pressure**





















# GOALKEEPING

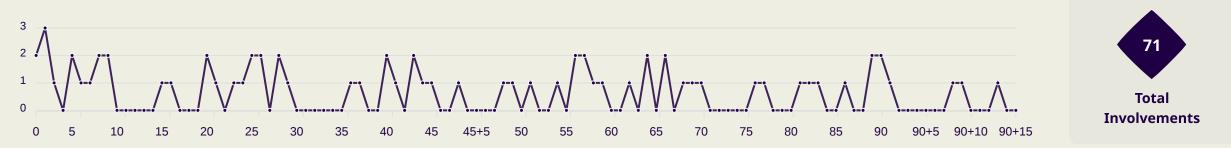
# United Arab Emirates v Hong Kong, China



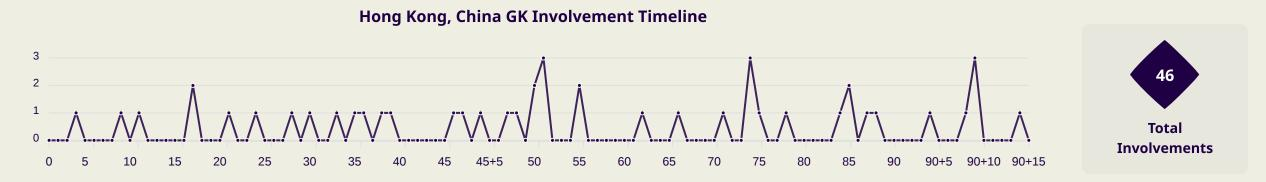
#### **Goalkeeping Involvement**

## **United Arab Emirates**

**United Arab Emirates GK Involvement Timeline** 

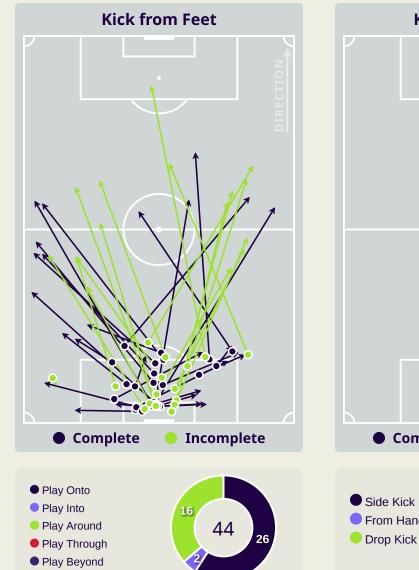


## 쓞 Hong Kong, China

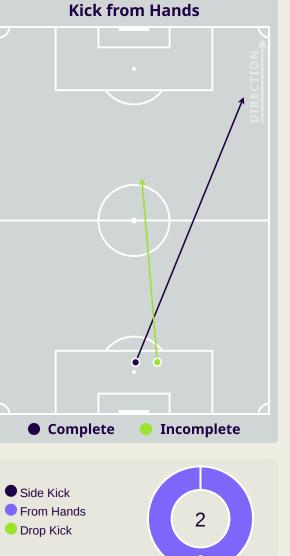


### **Goalkeeping Distribution**

United Arab Emirates



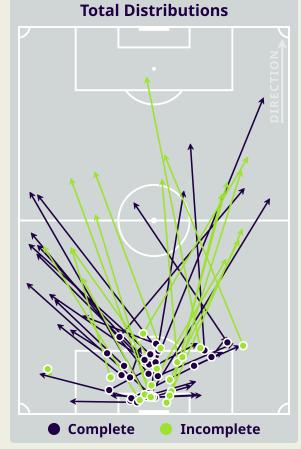
Other





Side Arm

Chest



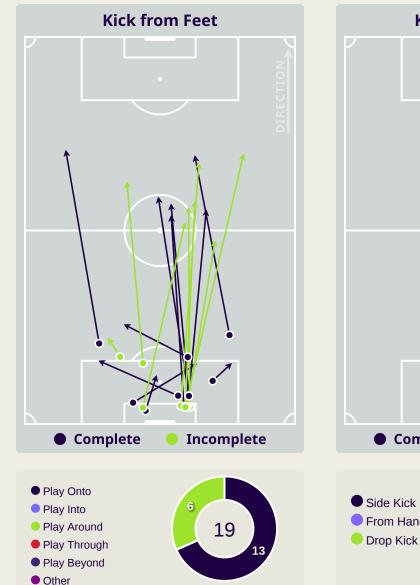


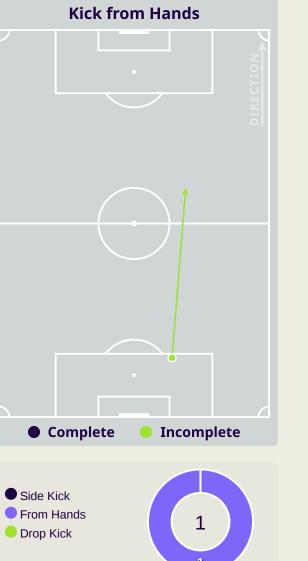
Chest

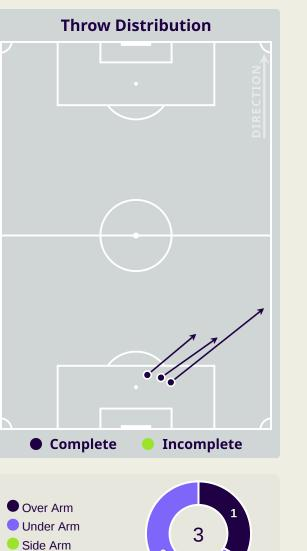
### **Goalkeeping Distribution**

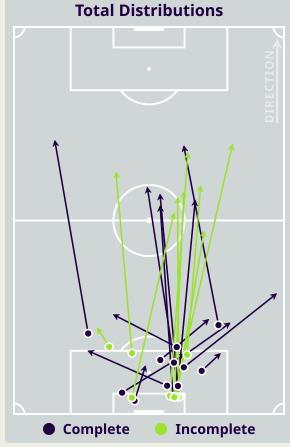
Hong Kong, China







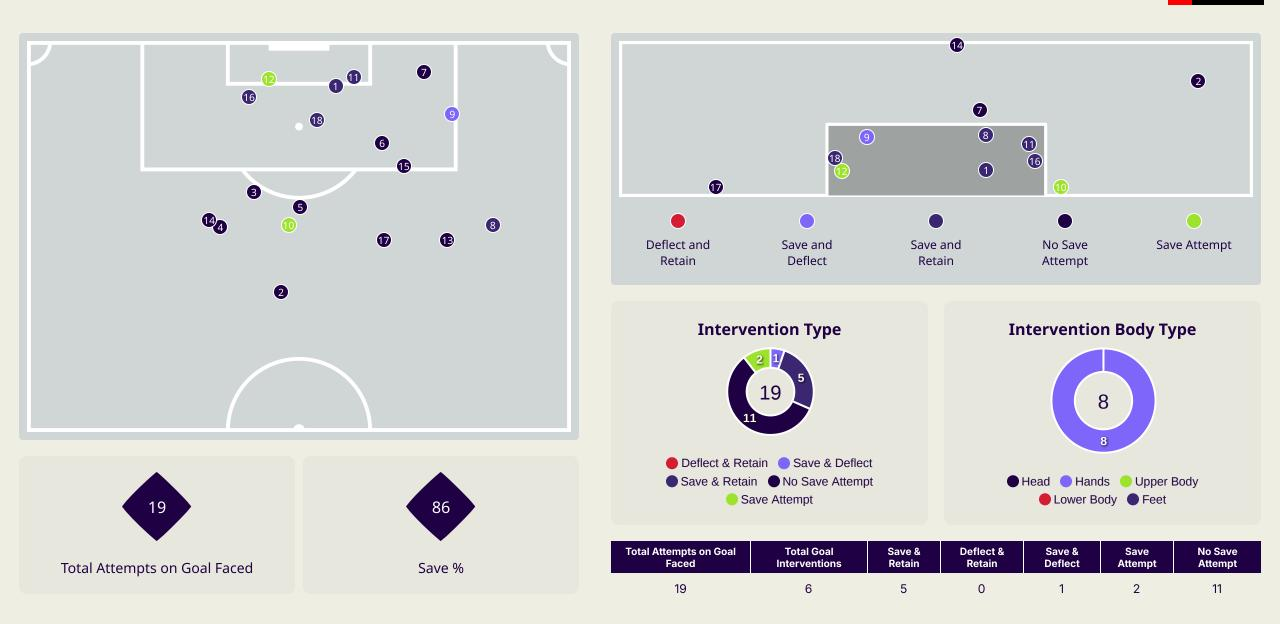






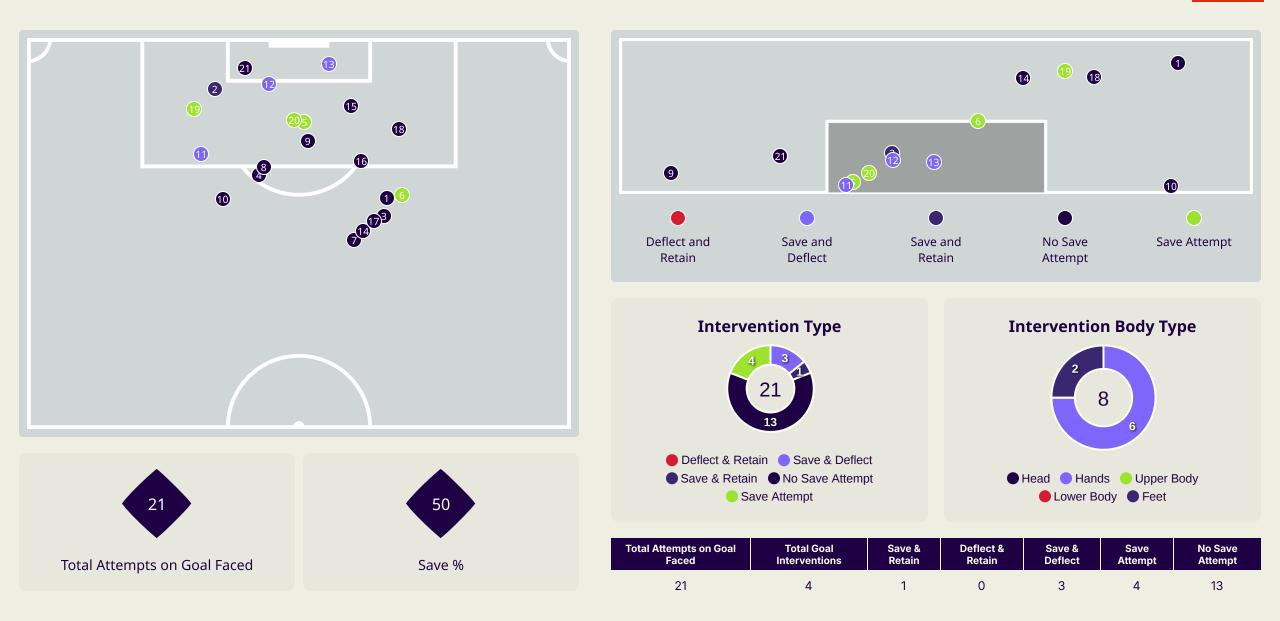
#### **Goal Prevention**

**United Arab Emirates** 



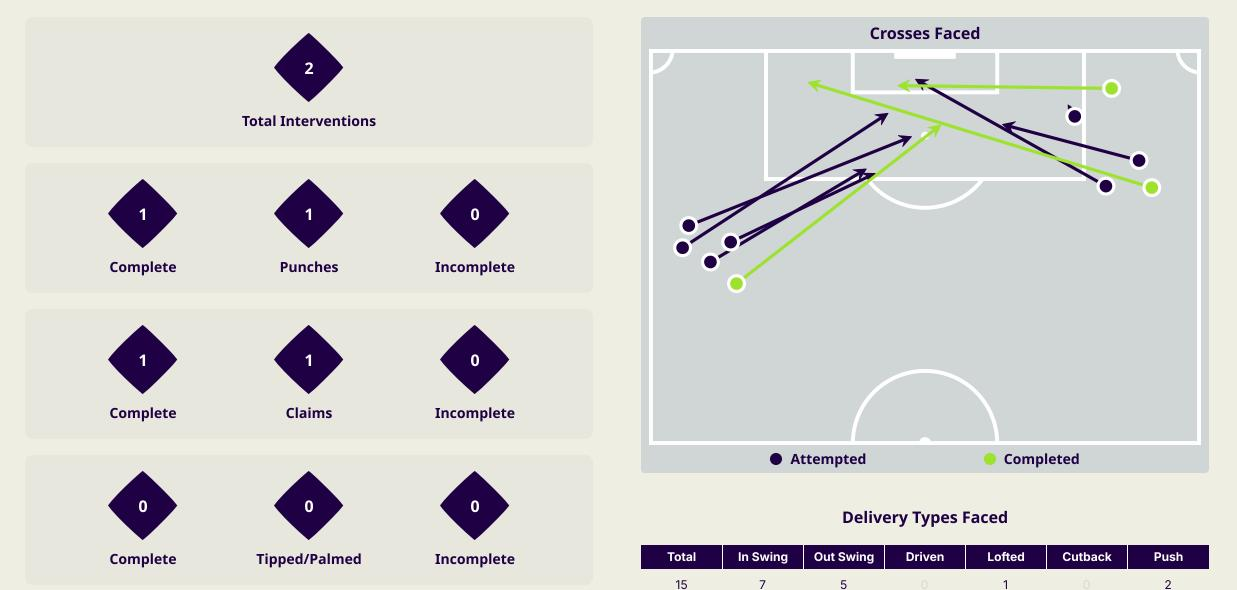
#### **Goal Prevention**

Hong Kong, China 🛛 🛸



#### **Aerial Control**





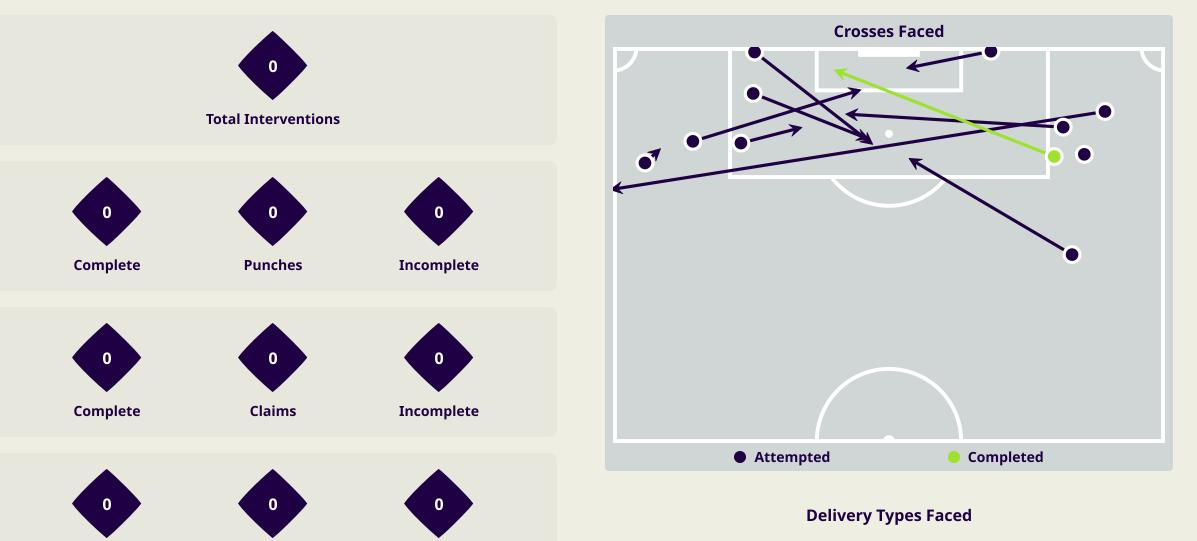
#### **Aerial Control**

Complete

**Tipped/Palmed** 

Incomplete

### Hong Kong, China 🛛 🛸



Total	In Swing	Out Swing	Driven	Lofted	Cutback	Push
14	2	5	2	1	3	1



## **SET PLAYS**

# United Arab Emirates v Hong Kong, China



#### **Set Plays**





Corners								
Delivery Type	From Left Side	From Right Side	Total					
Direct to Area	1	2	3					
Short		2	2					
Edge of Penalty Area								

Corners	
Delivery Style	Total
Inswing	1
Outswing	2
Driven	



Free Kic	ks
Туре	Total
Direct	18
Direct (on target)	
Direct (off target)	1
Indirect	4

#### **Set Plays**



Free Kicks	
Туре	Total
Direct	5
Direct (on target)	
Direct (off target)	
Indirect	4

### Hong Kong, China



Corners								
Delivery Type	From Left Side	From Right Side	Total					
Direct to Area	3	0	3					
Short		1	1					
Edge of Penalty Area								

Corners						
Delivery Style	Total					
Inswing	3					
Outswing						
Driven						



## INDIVIDUAL DATA IN POSSESSION



#### **In Possession - Distributions**



#	Player	Passes Attempted	Passes Completed	Pass Completion %	Switches of Play	Crosses Attempted	Crosses Completed	Line Breaks Attempted	Line Breaks Completed	Line Break Completion %	Ball Progressions	Take Ons	Step Ins	Attempts at Goal	Goals
17	KHALID EISA	49	31	63%	0	0	0	28	14	50%	1	1	0	0	0
2	ABDULLA IDREES	47	40	85%		1		17	14	82%					
3	ZAYED SULTAN	40	33	82%		1		13	10	76%				1	1
8	TAHNOON ALZAABI	38	31	82%	2	5		14	10	71%	3	2	1	2	
10	FABIO LIMA	47	42	89%	3	1		12	10	83%				3	
11	CAIO CANEDO	33	28	85%	1	2		5	4	80%	2	1	1	2	
12	KHALIFA ALHAMMADI	40	34	85%	1			19	14	73%	3		3	1	
15	YAHIA NADER	54	52	96%	1			11	10	90%				1	
18	ABDALLA RAMADAN	71	62	87%	2	2	1	27	23	85%				2	
23	SULTAN ADIL	29	22	76%	1			8	3	37%	2		2	6	1
26	BADER NASSER	32	28	88%	2			17	13	76%					
4	KHALID ALHASHMI	1													
5	ALI SALMIN	5	5	100%	2			3	3	100%					
14	ABDULLA SALMEEN	4	2	50%	1			1							
20	YAHYA ALGHASSANI	8	5	62%		2	1	2	2	100%	2	2		3	1
24	AHMAD JAMIL	5	2	40%				5	2	40%					

#### **In Possession - Offers & Receptions**



				Offer move	ement types				
# Player	Total Offers	In Front	In Between	Out to In	In to Out	In Behind	No Movement	Offers Received	
17 KHALID EISA	4	0	0	0	0	0	4	2	
2 ABDULLA IDREES	27					15	12	6	
3 ZAYED SULTAN	39	6	2			16	15	13	
8 TAHNOON ALZAABI	29	2	6		7	7	7	9	
10 FABIO LIMA	25	1	3	2	1	4	14	8	
11 CAIO CANEDO	65	2	10	5	5	18	25	25	
12 KHALIFA ALHAMMADI	6	1					5	4	
15 YAHIA NADER	11	5	3		1	1	1	4	
18 ABDALLA RAMADAN	26	7	8	2	2	2	5	13	
23 SULTAN ADIL	59		32		2	24	1	7	
26 BADER NASSER	27	6					21	13	
4 KHALID ALHASHMI	1						1		
5 ALI SALMIN	1					1			
14 ABDULLA SALMEEN	16	2	4		2	6	2	1	
20 YAHYA ALGHASSANI	7		1			4	2	3	
24 AHMAD JAMIL	3					3			

#### **In Possession - Distributions**

## Hong Kong, China 😽

-0-	
- Le Y	

#	Player	Passes Attempted	Passes Completed	Pass Completion %	Switches of Play	Crosses Attempted	Crosses Completed	Line Breaks Attempted	Line Breaks Completed	Line Break Completion %	Ball Progressions	Take Ons	Step Ins	Attempts at Goal	Goals
1	YAPP Hung Fai	23	14	61%	0	0	0	9	3	33%	0	0	0	0	0
3	GERBIG Oliver	22	13	59%	2			12	5	41%					
6	WU Chun Ming	16	7	44%				10	4	40%					
8	TAN Chun Lok	19	15	79%	1	4	2	10	7	70%	1	1		1	
9	ORR Matt	3	2	67%		1		1	1	100%	2	1	1	4	
11	EVERTON CAMARGO	10	4	40%		4	2	4	1	25%	3	2	1	7	
13	LI Ngai Hoi	13	6	46%				6			2		2	1	
14	POON Pui Hin	7	5	71%				1	1	100%					
16	CHAN Philip	13	7	54%				4	1	25%				1	1
17	CHAN Shinichi	28	14	50%	1	4	1	21	11	52%	1	1		2	
21	YUE Tze Nam	13	9	69%		2		6	3	50%					
4	VAS NUNEZ	1													
10	WONG Wai	7	5	71%				4	2	50%	1	1		1	
20	UDEBULUZOR Michael	3												1	
22	YU Jesse	2	1	50%											
25	STEFAN	5	4	80%				1							

#### In Possession - Offers & Receptions

Hong Kong, China
------------------



		Offer movement types								
# Player	Total Offers	In Front	In Between	Out to In	In to Out	In Behind	No Movement	Offers Received		
1 YAPP Hung Fai										
3 GERBIG Oliver	1	1								
6 WU Chun Ming	7	7						2		
8 TAN Chun Lok	12	5	4		2		1	1		
9 ORR Matt	13	1	3			8	1			
11 EVERTON CAMARGO	24	2	2		1	11	8	6		
13 LI Ngai Hoi	5						5	2		
14 POON Pui Hin	8	1	1			6				
16 CHAN Philip	20	1	1			16	2	2		
17 CHAN Shinichi	10	4					6	3		
21 YUE Tze Nam	8	2	1			2	3	2		
4 VAS NUNEZ										
10 WONG Wai	6	3	1			2		4		
20 UDEBULUZOR Michael	2				1	1		1		
22 YU Jesse	1	1						1		
25 STEFAN	9		2		1	5	1	1		



## INDIVIDUAL DATA OUT OF POSSESSION



#### **Out of Possession**



#	Player	Tackles Made / Won	Blocks	Interceptions	Pressing Direct	Pressing Indirect	Duels Won - Aerial	Duels Won - Physical	Possession Contests won	Clearances	Loose Ball Receptions	Pushing On	Pushing On into Pressing	Possession Regains	Possession Interrupted
17	KHALID EISA	0 / 0	0	0	0	0	0	0	0	0	3	0	0	9	0
2	ABDULLA IDREES	2 / 0	3	1	2	2				8	5	2	1	7	5
3	ZAYED SULTAN	2 / 0		4	6	2	1		1	10	2	4	1	8	5
8	TAHNOON ALZAABI	1/0	2		4	9				1	2	13	5	4	1
10	FABIO LIMA	1/0			1	4				2	2	1	1	1	3
11	CAIO CANEDO	4 / 0			3	4	6		6	3	1	5	3	2	3
12	KHALIFA ALHAMMADI	2 / 0	6	2	1	2	3		3	9	5	2		12	7
15	YAHIA NADER	4 / 0		1	5	3	5		5	2	10	3	2	2	2
18	ABDALLA RAMADAN	3 / 0	1		3	6	4		4	2	12			6	2
23	SULTAN ADIL	1/1			2	13	10		10		6	5	4	1	
26	BADER NASSER	1/0	2		1	3	3		3	8	2	1		4	4
4	KHALID ALHASHMI	1 / 1			1		1		1	2				3	
5	ALI SALMIN	2 / 0			2	1	2		2	2	2			5	1
14	ABDULLA SALMEEN	3/0	2		2	5	1		2	1	2	7	2	2	2
20	YAHYA ALGHASSANI		1		1	3	3		3		2				1
24	AHMAD JAMIL	2 / 0			2					1				1	1

#### **Out of Possession**

### Hong Kong, China 🦙



#	Player	Tackles Made / Won	Blocks	Interceptions	Pressing Direct	Pressing Indirect	Duels Won - Aerial	Duels Won - Physical	Possession Contests won	Clearances	Loose Ball Receptions	Pushing On	Pushing On into Pressing	Possession Regains	Possession Interrupted
1	YAPP Hung Fai	0 / 0	0	0	0	0	0	0	0	1	7	0	0	5	1
3	GERBIG Oliver	2 / 0	4		3	2	4		4	14	5	12	3	7	7
6	WU Chun Ming	3 / 0	5		9	21	3		4	7	5	31	16	8	8
8	TAN Chun Lok	8 / 1	6	1	7	24	2		2	4	10	20	12	6	8
9	ORR Matt	1/0	2		2	41	15		15	1	5	36	24		3
11	EVERTON CAMARGO	4 / 0	1		7	17	1		2		5	14	8	1	2
13	LI Ngai Hoi	6 / 0	4		7	2	2		2	11	2	21	6	9	9
14	POON Pui Hin	2 / 0			2	15			1	2	5	14	5	1	
16	CHAN Philip	3 / 0	1	1	4	35				3	1	60	20	1	2
17	CHAN Shinichi	3 / 0	4		6	8	5		5	4	10	29	4	8	5
21	YUE Tze Nam	2 / 0	4	1	8	6				1	3	11	9	2	4
4	VAS NUNEZ					1	1		1		1				
10	WONG Wai	1/0			1	1	1		2	1	4	6	1		1
20	UDEBULUZOR Michael		2			4	5		6			1			
22	YU Jesse				1						1	1			
25	STEFAN			1		2				1		2	2	1	2



## INDIVIDUAL DATA PHYSICAL





#### **Physical Data**



#	Player	Total Distance (m)	Zone 1: 0-7 km/h (m)	Zone 2: 7-15 km/h (m)	Zone 3: 15-20 km/h (m)	Zone 4: 20-25 km/h (m)	Zone 5: 25+ km/h (m)	High Speed Runs (Zone 4)	Sprints (Zone 5)	Top Speed (km/h)
17	KHALID EISA	5590.2	4220.4	1154.1	153.1	40.4	22.1	7.0	2.0	29.4
2	ABDULLA IDREES	11013.7	4283.8	3922.9	1533.8	936.8	336.4	110.0	24.0	31.7
3	ZAYED SULTAN	10285.8	3743.6	4305.0	1338.4	557.5	341.3	75.0	20.0	33.7
8	TAHNOON ALZAABI	8806.1	2853.0	3507.9	1635.3	633.5	176.4	72.0	11.0	30.4
10	FABIO LIMA	7809.4	3226.7	2933.7	1204.1	368.1	76.7	43.0	8.0	29.2
11	CAIO CANEDO	10867.8	5021.8	3802.4	1251.0	677.0	115.6	74.0	11.0	30.2
12	KHALIFA ALHAMMADI	9851.3	4180.7	3909.2	1314.6	318.6	128.2	49.0	10.0	31.4
15	YAHIA NADER	9926.0	2974.1	4512.6	1790.6	511.1	137.6	65.0	11.0	30.5
18	ABDALLA RAMADAN	10166.5	3805.3	4542.0	1240.8	488.6	89.8	53.0	9.0	31.0
23	SULTAN ADIL	11600.5	4578.0	4494.0	1518.6	665.0	345.0	92.0	27.0	32.3
26	BADER NASSER	10731.5	3833.7	4566.3	1589.4	563.3	178.9	74.0	14.0	32.7
4	KHALID ALHASHMI	1457.3	602.3	565.6	184.5	49.8	55.2	11.0	4.0	32.2
5	ALI SALMIN	2363.2	956.2	959.6	322.6	84.4	40.5	13.0	1.0	30.9
14	ABDULLA SALMEEN	3994.2	1308.8	1609.0	684.8	290.8	100.8	37.0	6.0	31.1
20	YAHYA ALGHASSANI	3800.2	1666.0	1317.1	455.1	253.6	108.3	31.0	9.0	32.7
24	AHMAD JAMIL	1814.3	657.5	694.4	277.8	133.3	51.4	17.0	2.0	30.9

#### **Physical Data**

### Hong Kong, China



#	Player	Total Distance (m)	Zone 1: 0-7 km/h (m)	Zone 2: 7-15 km/h (m)	Zone 3: 15-20 km/h (m)	Zone 4: 20-25 km/h (m)	Zone 5: 25+ km/h (m)	High Speed Runs (Zone 4)	Sprints (Zone 5)	Top Speed (km/h)
1	YAPP Hung Fai	4443.5	3511.8	748.2	119.1	60.9	3.5	10.0	1.0	25.0
3	GERBIG Oliver	10989.6	4140.7	4457.6	1601.0	566.2	224.1	55.0	13.0	31.1
6	WU Chun Ming	11725.7	4121.6	4825.0	1793.6	876.3	109.1	86.0	10.0	28.5
8	TAN Chun Lok	11587.5	3884.3	4455.9	2221.8	812.0	213.5	84.0	15.0	31.6
9	ORR Matt	11306.6	4418.9	4193.2	1540.1	811.5	342.9	88.0	17.0	31.4
11	EVERTON CAMARGO	10738.1	4334.3	3764.7	1472.9	790.0	376.3	99.0	25.0	33.2
13	LI Ngai Hoi	9557.3	3737.7	4128.0	1163.8	444.9	82.9	52.0	6.0	27.7
14	POON Pui Hin	8230.5	3057.3	3237.8	1080.0	604.7	250.6	83.0	21.0	31.8
16	CHAN Philip	10432.3	3329.3	3746.8	2276.0	928.7	151.5	99.0	16.0	28.4
17	CHAN Shinichi	10814.0	4332.2	4430.6	1285.1	509.4	256.7	76.0	19.0	31.1
21	YUE Tze Nam	7427.2	3081.3	2802.6	827.5	572.1	143.7	53.0	8.0	29.8
4	VAS NUNEZ	1309.4	503.5	479.3	228.6	65.3	32.7	10.0	3.0	27.8
10	WONG Wai	2759.2	986.0	1114.5	424.5	223.4	10.8	17.0	1.0	26.2
20	UDEBULUZOR Michael	3533.5	1634.9	1195.3	431.2	224.1	48.0	26.0	7.0	30.0
22	YU Jesse	1263.0	449.7	457.2	226.6	95.7	33.9	14.0	2.0	29.2
25	STEFAN	3515.3	1326.5	1517.3	476.2	129.5	65.9	18.0	3.0	30.7



