





Korea Republic 3 - 1 Bahrain

Group E - Match 8 15 January 2024 14:30 Kick Off Jassim Bin Hamad Stadium



POST MATCH SUMMARY REPORT

Match Summary - Teams



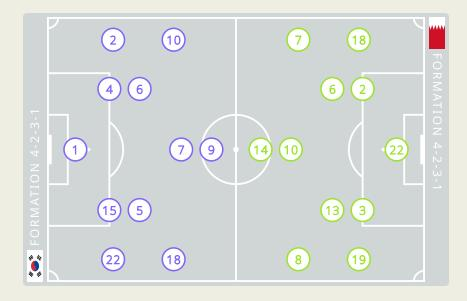
Korea Republic

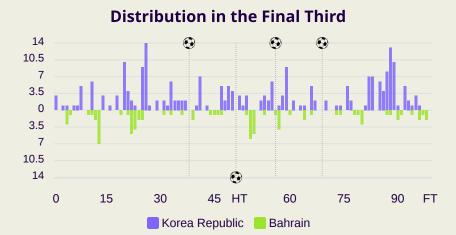
STARTING KIM Seunggyu LEE Kije **28' ↓ 52'** KIM Minjae **13' ↓ 72'** PARK Yongwoo 9' 4 82' HWANG Inbeom **38'** SON Heungmin (C) 94' CHO Guesung **60' ♣ 72'** LEE Jaesung + 82' JUNG Seunghyun LEE Kangin 😥 **56'** 😥 **69'** SEOL Youngwoo SUBSTITUTES GK SONG Bumkeun JO Hyeonwoo KIM Jinsu 0 **HONG Hyunseok** 0 HWANG Heechan LEE Soonmin 13 MOON Seonmin PARK Jinseob 1 82' JEONG Wooyeong **1** 82' KIM Younggwon 1 72' OH Hyeongyu KIM Taehwan 23 **1** 52' KIM Jusung 24 KIM Jisoo 25

YANG Hyunjun

26

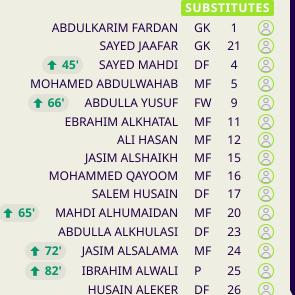






Bahrain

STARTING GK 22 EBRAHIM LUTFALLA **♣ 45'** AMINE BENADI DF (C) WALEED ALHAYAM 0 DF MOHAMED ALHARDAN **♣ 82' 31'** ALI MADAN MOHAMED MARHOON KOMAIL ALASWAD MF 10 45' MOSES ATEDE 13 **↓** 66' ⊕ 51' ABDULLA ALHASHASH FW 14 MOHAMED ADEL DF HAZZA MUBARAK DF 19



Match Summary - Key Statistics







Possession

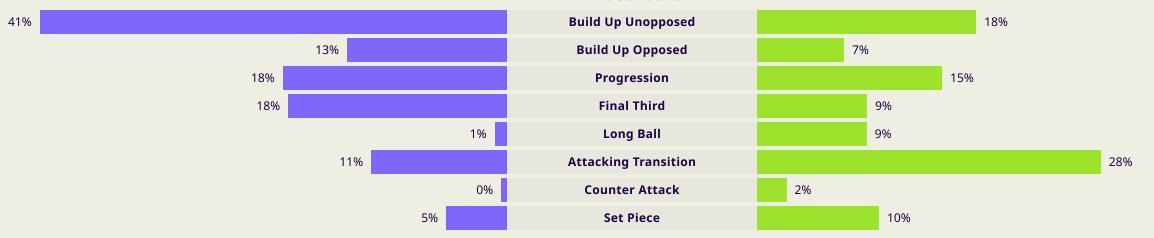
3 Goals 1 14 (5) Attempts at Goal (On Target) 9 (2) 703 (630) Total Passes (Complete) 286 (203) 90 % Pass Completion % 71 % 137 Completed Line Breaks 63 19 Defensive Line Breaks 5 185 Receptions in the Final Third 59 20 Crosses 10 9 Ball Progressions 11 167 (46) Defensive Pressures Applied (Direct Pressures) 266 (62) 61 Forced Turnovers 61 77 Second Balls 68 117 km Total Distance Covered 115 km 6,5 km Zone 4 - Low Speed Sprinting: 20-25 km/h 6 km	Total	63.9% 10.1% 26%	Total
703 (630) Total Passes (Complete) 286 (203) 90 % Pass Completion % 71 % 137 Completed Line Breaks 63 19 Defensive Line Breaks 5 185 Receptions in the Final Third 59 20 Crosses 10 9 Ball Progressions 11 167 (46) Defensive Pressures Applied (Direct Pressures) 266 (62) 61 Forced Turnovers 61 77 Second Balls 68 117 km Total Distance Covered 115 km	3	Goals	1
90 % Pass Completion % 71 % 137 Completed Line Breaks 63 19 Defensive Line Breaks 5 185 Receptions in the Final Third 59 20 Crosses 10 9 Ball Progressions 11 167 (46) Defensive Pressures Applied (Direct Pressures) 266 (62) 61 Forced Turnovers 61 77 Second Balls 68 117 km Total Distance Covered 115 km	14 (5)	Attempts at Goal (On Target)	9 (2)
137 Completed Line Breaks 63 19 Defensive Line Breaks 5 185 Receptions in the Final Third 59 20 Crosses 10 9 Ball Progressions 11 167 (46) Defensive Pressures Applied (Direct Pressures) 266 (62) 61 Forced Turnovers 61 77 Second Balls 68 117 km Total Distance Covered 115 km	703 (630)	Total Passes (Complete)	286 (203)
19 Defensive Line Breaks 5 185 Receptions in the Final Third 59 20 Crosses 10 9 Ball Progressions 11 167 (46) Defensive Pressures Applied (Direct Pressures) 266 (62) 61 Forced Turnovers 61 77 Second Balls 68 117 km Total Distance Covered 115 km	90 %	Pass Completion %	71 %
185 Receptions in the Final Third 59 20 Crosses 10 9 Ball Progressions 11 167 (46) Defensive Pressures Applied (Direct Pressures) 266 (62) 61 Forced Turnovers 61 77 Second Balls 68 117 km Total Distance Covered 115 km	137	Completed Line Breaks	63
20 Crosses 10 9 Ball Progressions 11 167 (46) Defensive Pressures Applied (Direct Pressures) 266 (62) 61 Forced Turnovers 61 77 Second Balls 68 117 km Total Distance Covered 115 km	19	Defensive Line Breaks	5
9Ball Progressions11167 (46)Defensive Pressures Applied (Direct Pressures)266 (62)61Forced Turnovers6177Second Balls68117 kmTotal Distance Covered115 km	185	Receptions in the Final Third	59
167 (46)Defensive Pressures Applied (Direct Pressures)266 (62)61Forced Turnovers6177Second Balls68117 kmTotal Distance Covered115 km	20	Crosses	10
Forced Turnovers 61 Second Balls 68 117 km Total Distance Covered 115 km	9	Ball Progressions	11
77 Second Balls 68 117 km Total Distance Covered 115 km	167 (46)	Defensive Pressures Applied (Direct Pressures)	266 (62)
117 km Total Distance Covered 115 km	61	Forced Turnovers	61
	77	Second Balls	68
6.5 km Zone 4 – Low Speed Sprinting: 20-25 km/h 6 km	117 km	Total Distance Covered	115 km
	6.5 km	Zone 4 – Low Speed Sprinting: 20-25 km/h	6 km



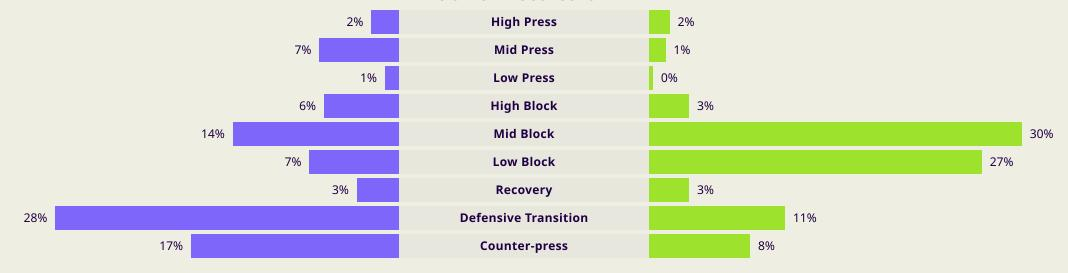
Phases of Play



IN POSSESSION



OUT OF POSSESSION



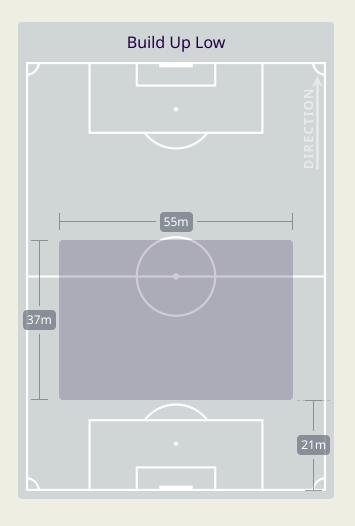


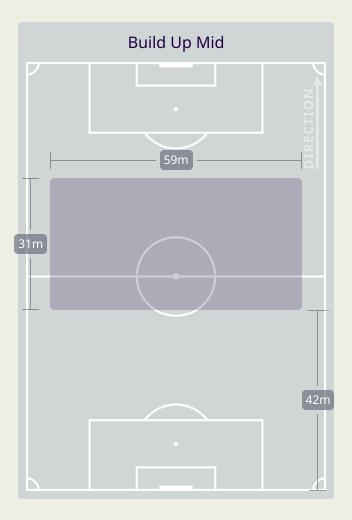
IN POSSESSION

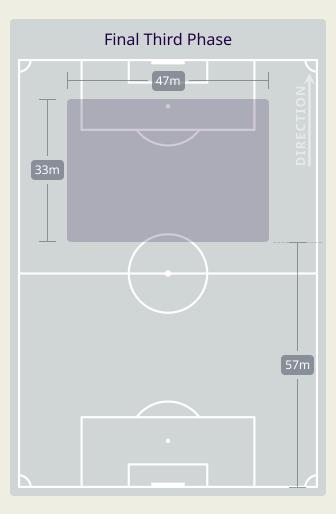


In Possession Line Height & Team Length



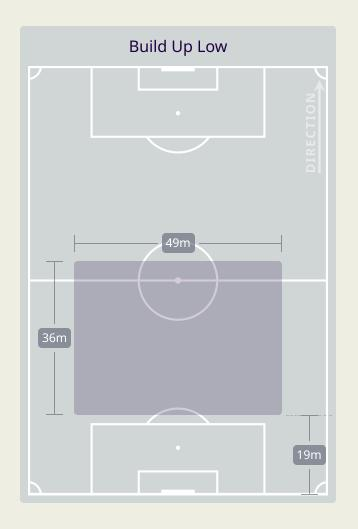


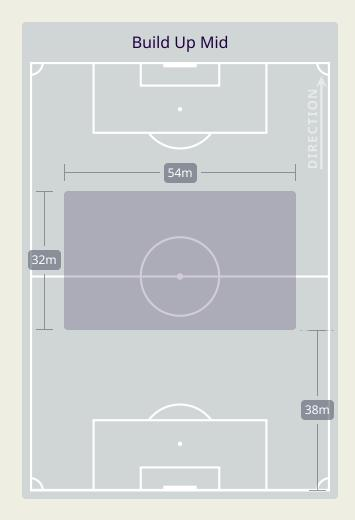


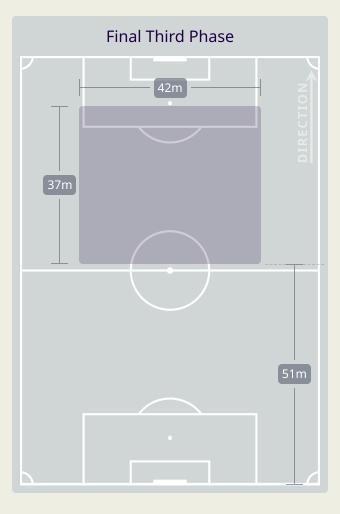


In Possession Line Height & Team Length

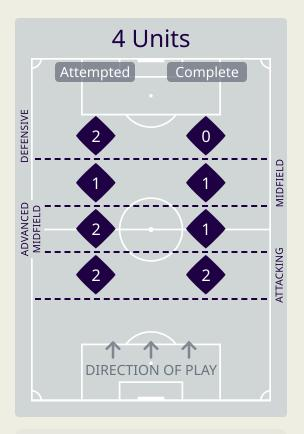











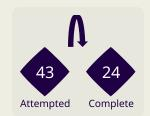


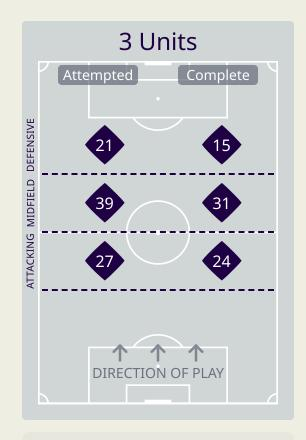
Attempted Line Breaks 7
Inside Shape 5
Outside Shape 2

Attempted Line Breaks
167

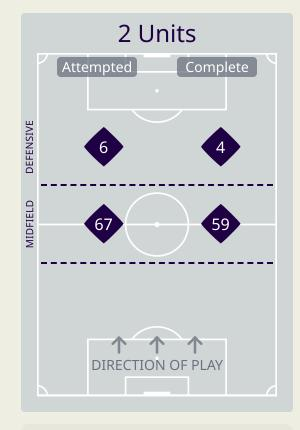








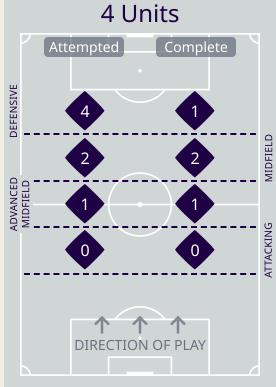
Attempted Line Breaks 87
Inside Shape 40
Outside Shape 47



Attempted Line Breaks 73
Inside Shape 33
Outside Shape 40



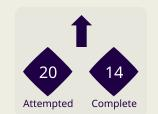
anrain



Attempted Line Breaks 7
Inside Shape 6
Outside Shape 1

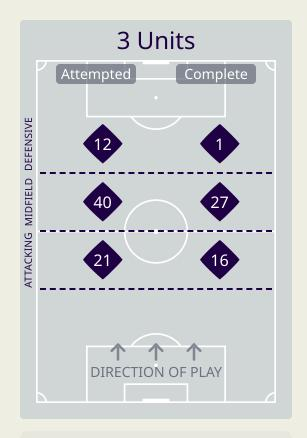
Attempted Line Breaks

104

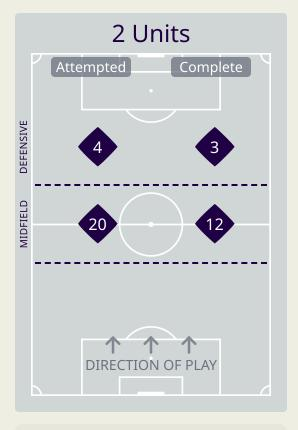








Attempted Line Breaks	73
Inside Shape	52
Outside Shape	21



Attempted Line Breaks	24
Inside Shape	17
Outside Shape	7





						4 Uı	nits			3 Units		2 Լ	Inits		Direction		Di	stribution 1	Гуре
#	Player	Line Breaks Attempted	Line Breaks Completed	Line Break Completion %	Attacking Line	Attacking Midfield Line	Midfield Line	Defensive Line	Attacking Line	Midfield Line	Defensive Line	Midfield Line	Defensive Line	Through	Around	Over	Pass	Cross	Ball Progression
1	KIM Seunggyu	6	4	66%					4	2				2		4	6		
2	LEE Kije	11	9	81%		1			2		1	6	1	1	6	4	11		
4	KIM Minjae	21	19	90%					4		3	14		6	12	3	20		1
5	PARK Yongwoo	9	8	88%					4	2		3		6	1	2	9		
6	HWANG Inbeom	22	18	81%		1			2	8	3	8		12	7	3	22		
7	SON Heungmin	9	7	77%						6		3		3	5	1	8		1
9	CHO Guesung	1	1	100%			1								1		1		
10	LEE Jaesung	4	2	50%						3	1				2	2	4		
15	JUNG Seunghyun	18	13	72%					2	3	2	11			9	9	18		
18	LEE Kangin	24	20	83%				1	4	7	7	3	2	7	8	9	22	1	1
22	SEOL Youngwoo	19	18	94%	1				3	5		10		4	13	2	19		
8	HONG Hyunseok	3	1	33%								2	1	3			3		
16	PARK Jinseob	4	4	100%					1	1		2		1	2	1	4		
17	JEONG Wooyeong	5	5	100%							2	2	1	3	2		3		2
19	KIM Younggwon	5	4	80%						2	2	1			4	1	5		
23	KIM Taehwan	6	4	66%	1			1	1			2	1	1	3	2	6		



						4 Uı	nits			3 Units		2 U	Inits		Direction		Di	stribution 1	Гуре
#	Player	Line Breaks Attempted	Line Breaks Completed	Line Break Completion %	Attacking Line	Attacking Midfield Line	Midfield Line	Defensive Line	Attacking Line	Midfield Line	Defensive Line	Midfield Line	Defensive Line	Through	Around	Over	Pass	Cross	Ball Progression
22	EBRAHIM LUTFALLA	19	8	42%			1		1	7	1	9				19	19		
2	AMINE BENADI	4	3	75%					2	2				1	1	2	4		
3	WALEED ALHAYAM	8	5	62%				1	2	2	2	1		1	2	5	8		
6	MOHAMED ALHARDAN	13	10	76%					4	6	1	2		4	3	6	13		
7	ALI MADAN	5	3	60%					1	3	1				5		4		1
8	MOHAMED MARHOON	13	7	53%		1		1		5	4	1	1	4	4	5	11	2	
10	KOMAIL ALASWAD	8	6	75%						5		2	1	3	3	2	8		
13	MOSES ATEDE	3	3	100%						1		2		3			3		
14	ABDULLA ALHASHASH	3	1	33%				1		1	1			1	1	1	3		
18	MOHAMED ADEL	7	4	57%				1	1	3		2			5	2	6	1	
19	HAZZA MUBARAK	9	6	66%					4	3		1	1	1	2	6	8	1	
4	SAYED MAHDI	8	5	62%					5	2	1				1	7	8		
9	ABDULLA YUSUF	1											1	1			1		
20	MAHDI ALHUMAIDAN																		
24	JASIM ALSALAMA	1									1					1	1		
25	IBRAHIM ALWALI	2	2	100%			1		1					1	1		2		

Passing Networks





#	Passes From \downarrow to $ ightharpoonup$	KIM Seunggyu	LEE Kije	KIM Minjae	PARK Yongwoo	HWANG Inbeom	SON Heungmin	CHO Guesung	LEE Jaesung	JUNG Seunghyun	LEE Kangin	SEOL Youngwoo	HONG Hyunseok	PARK Jinseob	JEONG Wooyeong	KIM Younggwon	KIM Taehwan
1	KIM Seunggyu		1	8	1	3				5	1	1		1		2	1
2	LEE Kije	0		13	5	5	1	2	8		2						
4	KIM Minjae	2	10		9	15	3	1	13	23	2	5					
5	PARK Yongwoo		6	5		11	4		7	9	4	9	1				1
6	HWANG Inbeom		6	6	10		9	3	6	5	12	5	2	2	3		2
7	SON Heungmin		1	2	2	8		0	5	1	2	4		2	1	1	2
9	CHO Guesung		2	1	1	2	0		1	1							1
10	LEE Jaesung	1	10	3	3	1	9	1		1	2	1					1
15	JUNG Seunghyun	3		19	6	7		2			8	11				2	11
18	LEE Kangin			6	5	4	8	1	2	3		8		1	1	1	3
22	SEOL Youngwoo	2		8	4	11	4	1	3	3	11		4	1	5	5	
8	HONG Hyunseok				2	2	1					4		6	0	1	2
16	PARK Jinseob					1	1			3	2	3	4		0	2	2
17	JEONG Wooyeong					2	3				1	3	1			0	
19	KIM Younggwon	3			1					2		4	1	3	2		0
23	KIM Taehwan				1	3	1			6	7		2	1		0	

Top 5	Player to Player Passe	ers			
Player	Passed To	% of Total Team Passes			
KIM Minjae	JUNG Seunghyun	3.8%			
JUNG Seunghyun	KIM Minjae	3.2%			
KIM Minjae	HWANG Inbeom	2.5%			
LEE Kije	KIM Minjae	2.2%			
KIM Minjae	LEE Jaesung	2.2%			

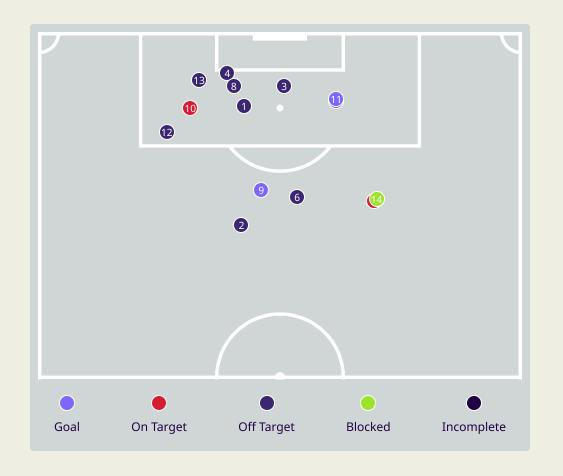
Passing Networks

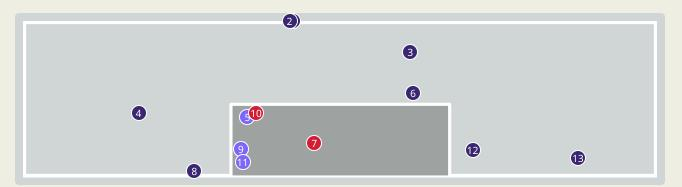


#	Passes From \downarrow to \rightarrow	EBRAHIM LUTFALLA	AMINE BENADI	WALEED ALHAYAM	MOHAMED ALHARDAN	ALI MADAN	MOHAMED MARHOON	KOMAIL ALASWAD	MOSES ATEDE	ABDULLA ALHASHASH	MOHAMED ADEL	HAZZA MUBARAK	SAYED MAHDI	ABDULLA YUSUF	MAHDI ALHUMAIDAN	JASIM ALSALAMA	IBRAHIM ALWALI
22	EBRAHIM LUTFALLA		1	2	0	1	1	0	1	2	0	1	2	1	0	0	0
2	AMINE BENADI	0		2	1	1				1	2						
3	WALEED ALHAYAM	3	0		3	1	5	2	4								
6	MOHAMED ALHARDAN		1	5		4		5	1	1	6		3		1		
7	ALI MADAN				1		3	4		2	1						
8	MOHAMED MARHOON			1		2		5	1	3		4	1			1	
10	KOMAIL ALASWAD		2		5	2	7		6	1	1	1	1	1	3		
13	MOSES ATEDE		2	2	1	1	4	2		2	1	1					
14	ABDULLA ALHASHASH			1	1	3	3		1		1						
18	MOHAMED ADEL				1	5				0		0	2				
19	HAZZA MUBARAK	2		2			2	1	1				0	0	1	1	
4	SAYED MAHDI				1	1	1			1	1	0		0	0	3	
9	ABDULLA YUSUF							1							0	0	
20	MAHDI ALHUMAIDAN						1	2				2		1		0	
24	JASIM ALSALAMA																0
25	IBRAHIM ALWALI							1						1		0	

Top 5 Pl	ayer to Player Passers	;
Player	Passed To	% of Total Team Passes
KOMAIL ALASWAD	MOHAMED MARHOON	3.8%
MOHAMED ALHARDAN	MOHAMED ADEL	3.3%
KOMAIL ALASWAD	MOSES ATEDE	3.3%
WALEED ALHAYAM	MOHAMED MARHOON	2.7%
MOHAMED ALHARDAN	WALEED ALHAYAM	2.7%





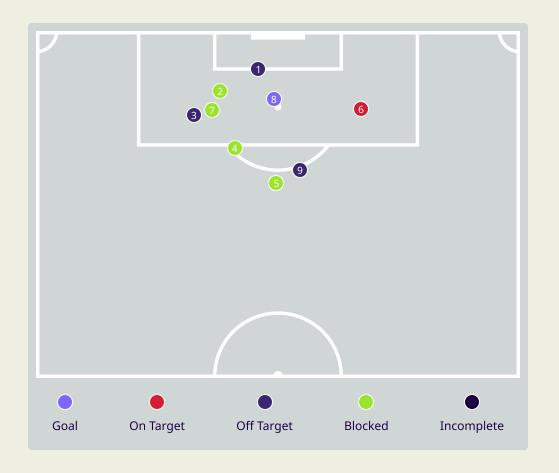


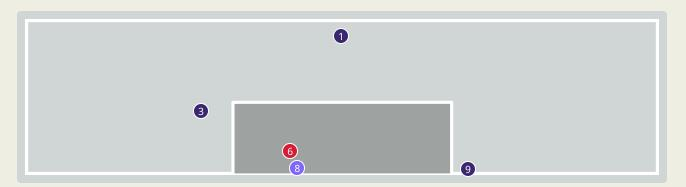
Key	Outcome	Shots
•	Goals	3
•	On Target	2
•	Off Target	8
	Blocked	1
•	Incomplete	0



Time	Player	Outcome	Body Part	Delivery Type
20	6 HWANG Inbeom	Off Target	Head	Cross
22	5 PARK Yongwoo	Off Target	Right Foot	Pass
29	9 CHO Guesung	Off Target	Left Foot	Cross
35	10 LEE Jaesung	Off Target	Left Foot	Cross
37	6 HWANG Inbeom	On Target - Goal	Left Foot	Pass
42	18 LEE Kangin	Off Target	Left Foot	Freekick
47	7 SON Heungmin	On Target - Saved	Left Foot	Pass
52	9 CHO Guesung	Off Target	Right Foot	Pass
55	18 LEE Kangin	On Target - Goal	Left Foot	Pass
58	7 SON Heungmin	On Target - Saved	Left Foot	Pass
68	18 LEE Kangin	On Target - Goal	Left Foot	Pass
77	10 LEE Jaesung	Off Target	Right Foot	Pass
86	7 SON Heungmin	Off Target	Right Foot	Pass
87	16 PARK Jinseob	Incomplete - Blocked	Right Foot	Pass





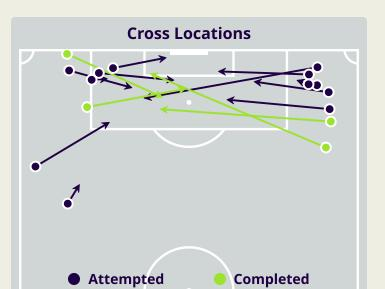


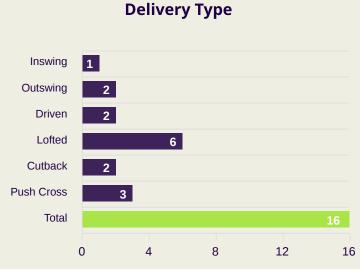
Key	Outcome	Shots
•	Goals	1
•	On Target	1
•	Off Target	3
•	Blocked	4
•	Incomplete	0

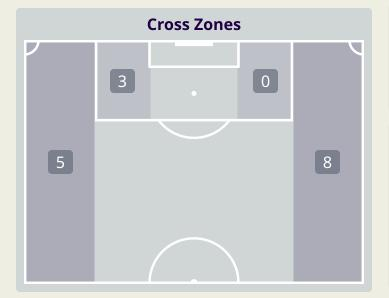


Time	Player	Outcome	Body Part	Delivery Type
5	8 MOHAMED MARHOON	Off Target	Head	Freekick
23	7 ALI MADAN	Incomplete - Blocked	Left Foot	Cross
32	7 ALI MADAN	Off Target	Left Foot	Pass
33	8 MOHAMED MARHOON	Incomplete - Blocked	Right Foot	Loose Ball
45	13 MOSES ATEDE	Incomplete - Blocked	Right Foot	Pass
49	10 KOMAIL ALASWAD	Deflected On Target - Saved	Left Foot	Other
50	8 MOHAMED MARHOON	Incomplete - Blocked	Right Foot	Pass
50	14 ABDULLA ALHASHASH	On Target - Goal	Right Foot	Loose Ball
96	9 ABDULLA YUSUF	Off Target - Saved	Left Foot	Pass

Crosses (Open Play)







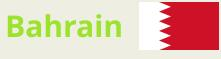


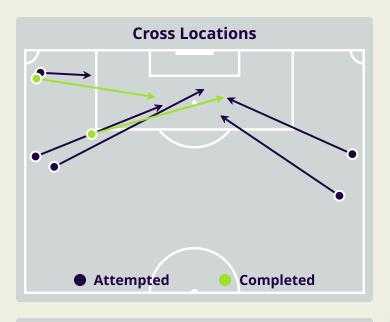
Korea Republic

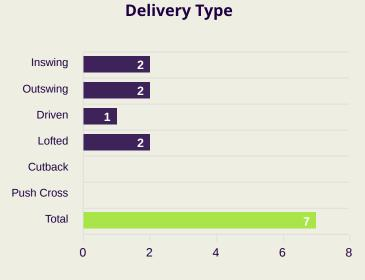


#	Player	Inswing	Outswing	Driven	Lofted	Cutback	Push Cross	Total Attempted
1	KIM Seunggyu	0	0	0	0	0	0	0
2	LEE Kije				1			1
4	KIM Minjae							
5	PARK Yongwoo							
6	HWANG Inbeom						1	1
7	SON Heungmin							
9	CHO Guesung							
10	LEE Jaesung		1	1		1	2	5
15	JUNG Seunghyun							
18	LEE Kangin	1						1
22	SEOL Youngwoo		1	1				2
8	HONG Hyunseok							
16	PARK Jinseob							
17	JEONG Wooyeong				1	1		2
19	KIM Younggwon							
23	KIM Taehwan				4			4

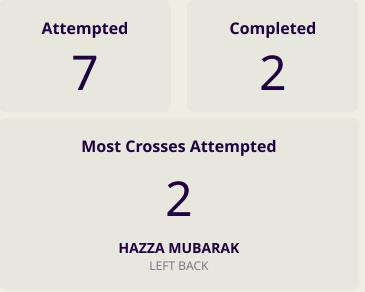
Crosses (Open Play)











#	Player	Inswing	Outswing	Driven	Lofted	Cutback	Push Cross	Total Attempted
22	EBRAHIM LUTFALLA	0	0	0	0	0	0	0
2	AMINE BENADI							
3	WALEED ALHAYAM							
6	MOHAMED ALHARDAN							
7	ALI MADAN							
8	MOHAMED MARHOON	2						2
10	KOMAIL ALASWAD							
13	MOSES ATEDE							
14	ABDULLA ALHASHASH							
18	MOHAMED ADEL		1		1			2
19	HAZZA MUBARAK		1		1			2
4	SAYED MAHDI							
9	ABDULLA YUSUF							
20	MAHDI ALHUMAIDAN			1				1
24	JASIM ALSALAMA							
25	IBRAHIM ALWALI							

Offering to Receive



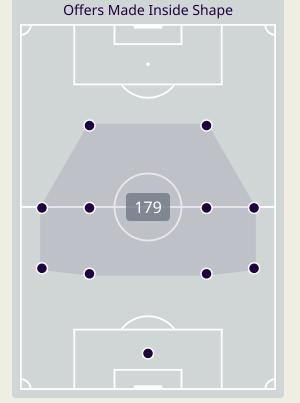














#	Player	Offers Made	Offers Received	% Made & Received
1	KIM Seunggyu	3	0	0%
2	LEE Kije	19	8	42.1%
4	KIM Minjae	11	6	54.5%
5	PARK Yongwoo	59	22	37.3%
6	HWANG Inbeom	63	27	42.9%
7	SON Heungmin	95	25	26.3%
9	CHO Guesung	67	8	11.9%
10	LEE Jaesung	75	18	24%
15	JUNG Seunghyun	9	1	11.1%
18	LEE Kangin	23	11	47.8%
22	SEOL Youngwoo	27	11	40.7%
8	HONG Hyunseok	30	10	33.3%
16	PARK Jinseob	14	7	50%
17	JEONG Wooyeong	18	5	27.8%
19	KIM Younggwon	4	3	75%
23	KIM Taehwan	25	11	44%



Offers Made in Middle Third

Offering to Receive















#	Player	Offers Made	Offers Received	% Made & Received
22	EBRAHIM LUTFALLA	1	0	0%
2	AMINE BENADI	0	0	0%
3	WALEED ALHAYAM	3	3	100%
6	MOHAMED ALHARDAN	9	3	33.3%
7	ALI MADAN	32	9	28.1%
8	MOHAMED MARHOON	30	12	40%
10	KOMAIL ALASWAD	34	8	23.5%
13	MOSES ATEDE	18	10	55.6%
14	ABDULLA ALHASHASH	13	2	15.4%
18	MOHAMED ADEL	13	6	46.2%
19	HAZZA MUBARAK	22	4	18.2%
4	SAYED MAHDI	1	1	100%
9	ABDULLA YUSUF	6	1	16.7%
20	MAHDI ALHUMAIDAN	3	2	66.7%
24	JASIM ALSALAMA	3	1	33.3%
25	IBRAHIM ALWALI	1	0	0%



Offers Made in Middle Third

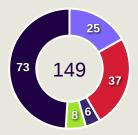
Movement to Receive

Korea Republic

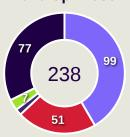
Movement Types by Phase

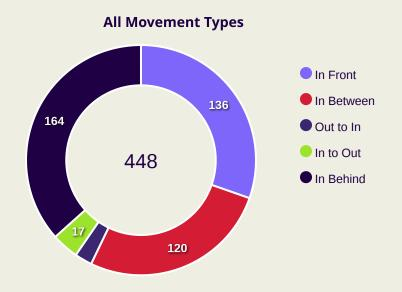


Progression Phase



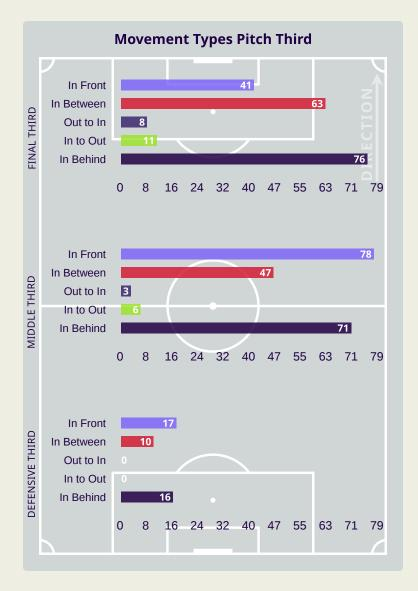
Build Up Phase





Top Ranked Players

Туре	Player	Movements
In Front	5 PARK Yongwoo	34
In Between	7 SON Heungmin	32
Out to In	7 SON Heungmin	3
In to Out	7 SON Heungmin	7
In Behind	7 SON Heungmin	40



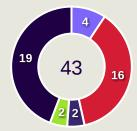
Movement to Receive



Movement Types by Phase

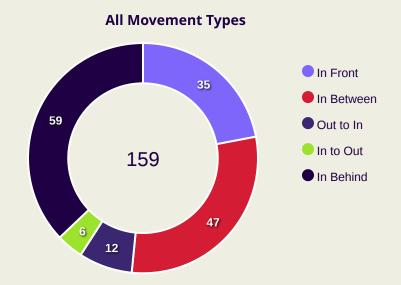


Progression Phase



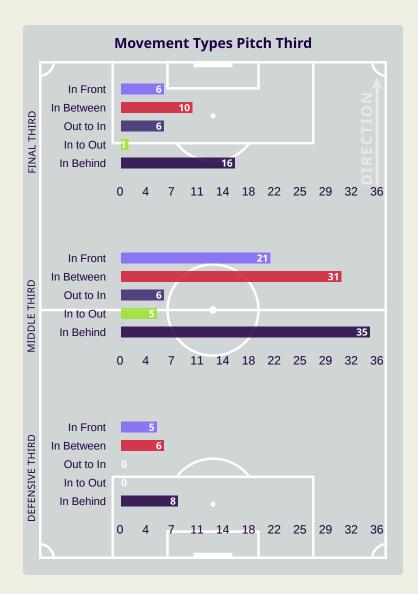
Build Up Phase





Top Ranked Players

Туре	Player	Movements
In Front	6 MOHAMED ALHARDAN	6
In Between	8 MOHAMED MARHOON	12
Out to In	8 MOHAMED MARHOON	3
In to Out	8 MOHAMED MARHOON	2
In Behind	7 ALI MADAN	11





OUT OF POSSESSION



Defensive Actions

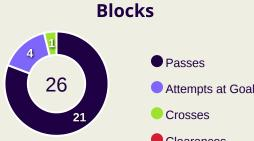














Total

Possession Regains

10

5

5

3

2

3

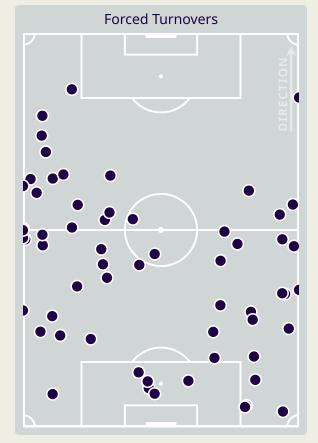
10

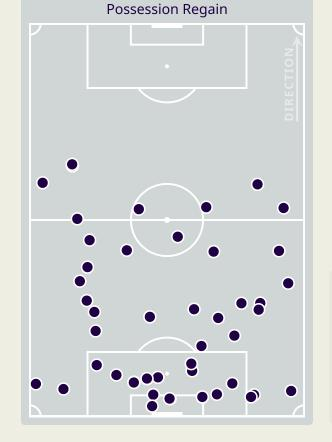
6

2

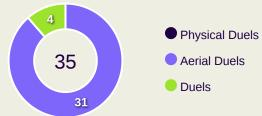
4







Possession Contests



Most Possession Regains

KIM Seunggyu GOALKEEPER

Duels	9	CHO Guesung
uels	10	LEE Jaesung
	15	JUNG Seunghyun
	18	LEE Kangin
	22	SEOL Youngwoo
	8	HONG Hyunseok
5	16	PARK Jinseob
	17	JEONG Wooyeong
	19	KIM Younggwon
	23	KIM Taehwan

Player

2 LEE Kije

6

KIM Seunggyu

KIM Minjae

PARK Yongwoo

HWANG Inbeom

SON Heungmin

Defensive Actions









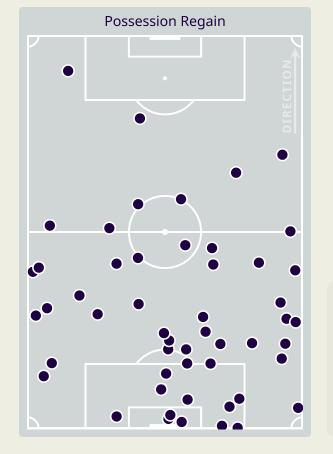


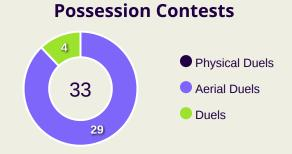






	Forced Turnovers	
•		RECTION
•	•	
• •		•••



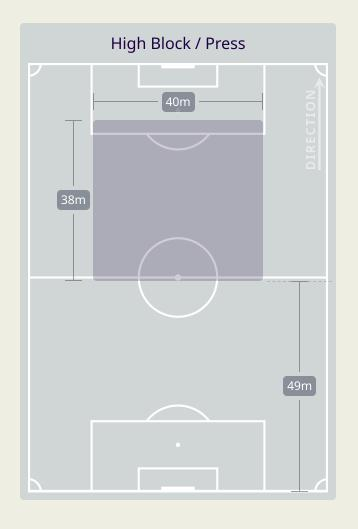


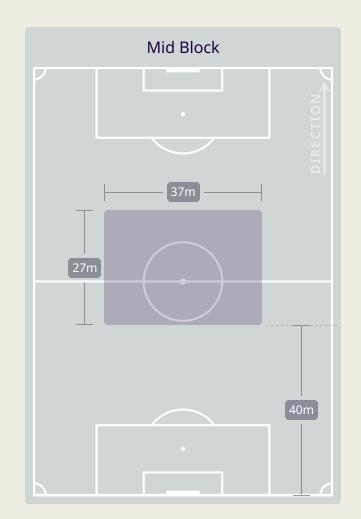


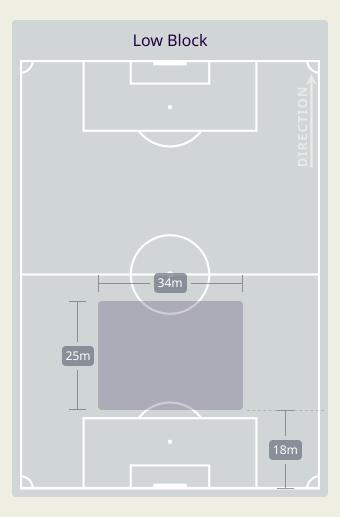
#	Player	Total Possession Regains
22	EBRAHIM LUTFALLA	7
2	AMINE BENADI	5
3	WALEED ALHAYAM	3
6	MOHAMED ALHARDAN	6
7	ALI MADAN	5
8	MOHAMED MARHOON	5
10	KOMAIL ALASWAD	1
13	MOSES ATEDE	2
14	ABDULLA ALHASHASH	1
18	MOHAMED ADEL	6
19	HAZZA MUBARAK	4
4	SAYED MAHDI	3
9	ABDULLA YUSUF	
20	MAHDI ALHUMAIDAN	1
24	JASIM ALSALAMA	1
25	IBRAHIM ALWALI	3

Defensive Line Height & Team Length



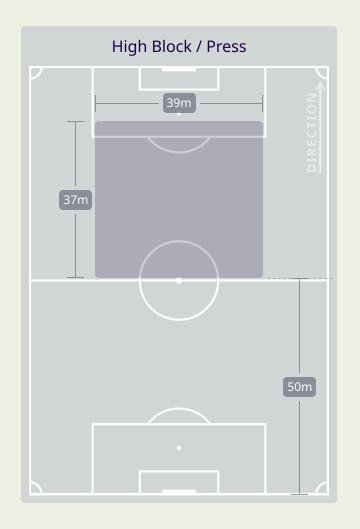


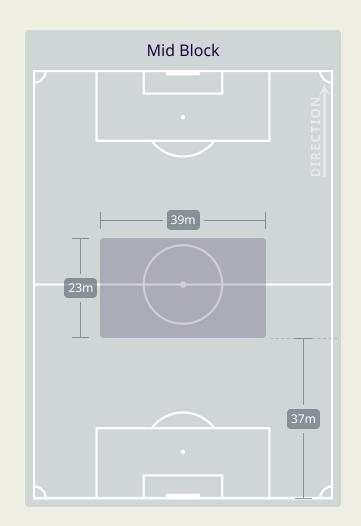


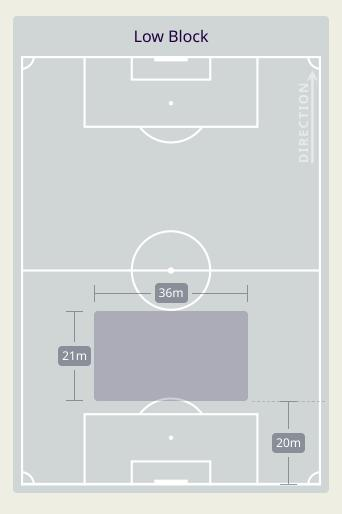


Defensive Line Height & Team Length





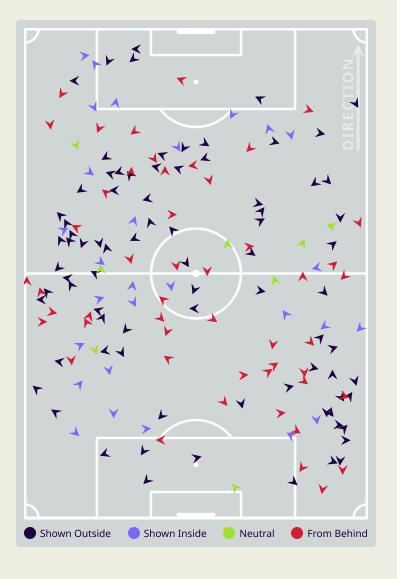




Defensive Pressure







167	Total Pressures	266
46	Direct Pressures	62
1.29s	Avg Pressure Duration	1.34s
61	Forced Turnovers	61
6.9s	Ball Recovery Time	14.83s
62	Pushing on into Pressing	112
180	Pushing on	283
28	Pressing Direction Inside	38
81	Pressing Direction Outside	171

Most Direct Pressures 9 PARK Yongwoo DEFENSIVE MIDFIELD CENTRE RIGHT








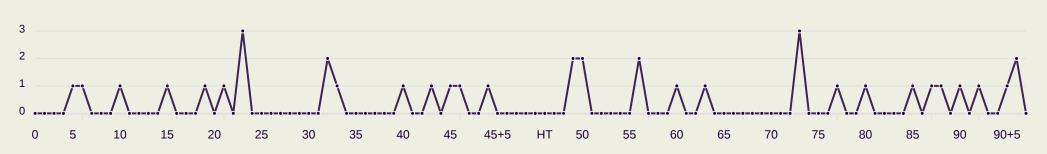
GOALKEEPING



Goalkeeping Involvement



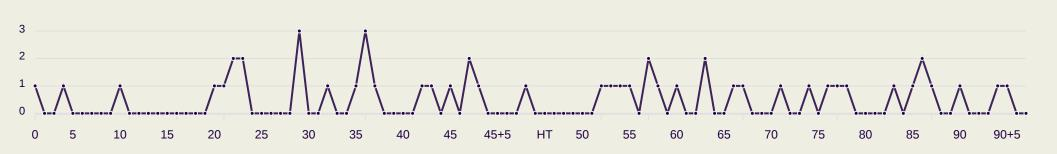
Korea Republic GK Involvement Timeline







Bahrain GK Involvement Timeline

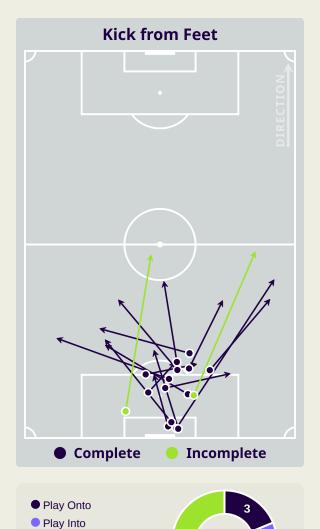




Goalkeeping Distribution







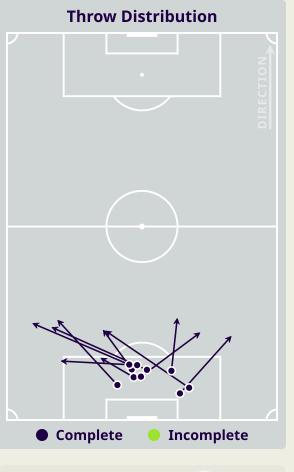
Play Around

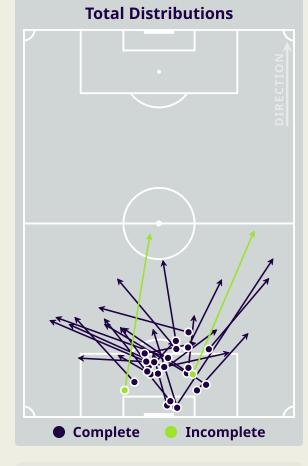
Play Through

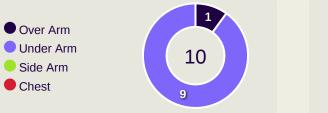
Play Beyond

Other



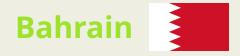


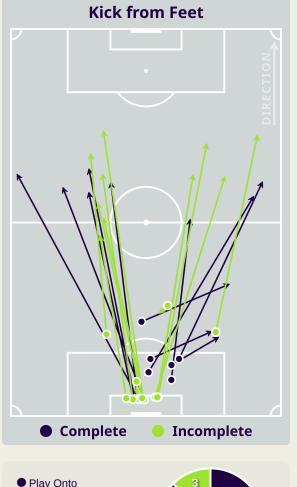


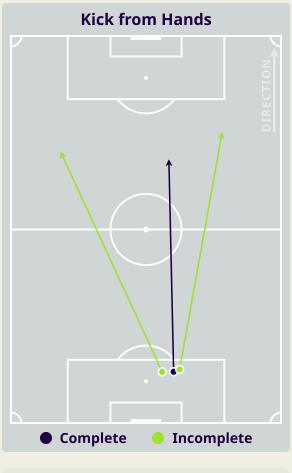


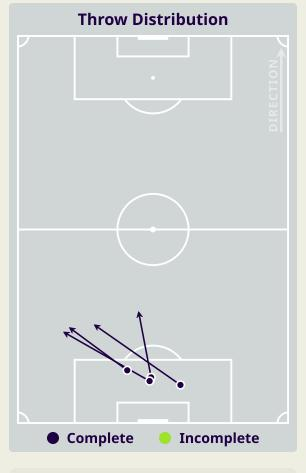


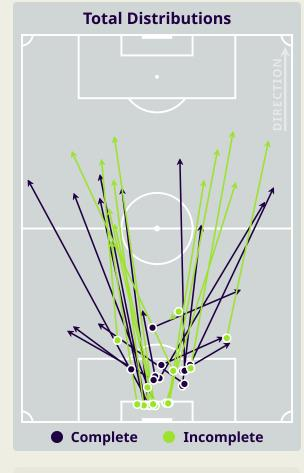
Goalkeeping Distribution

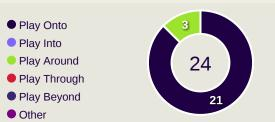














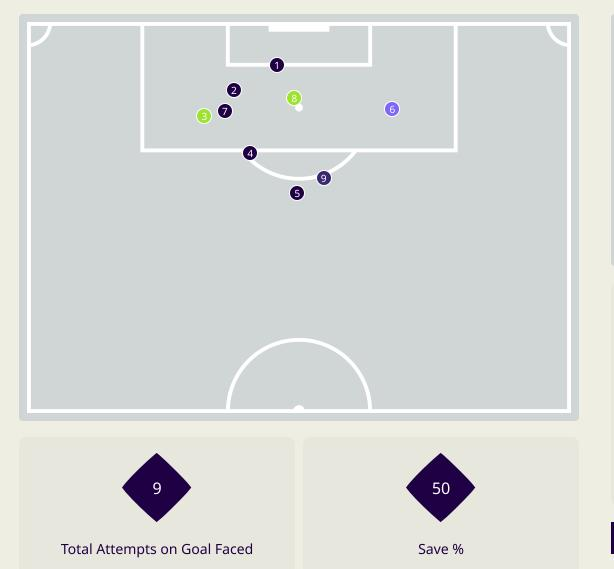


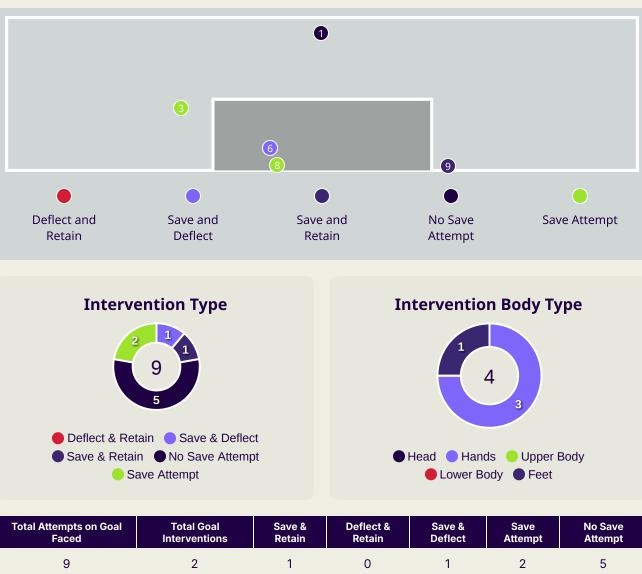


Goal Prevention



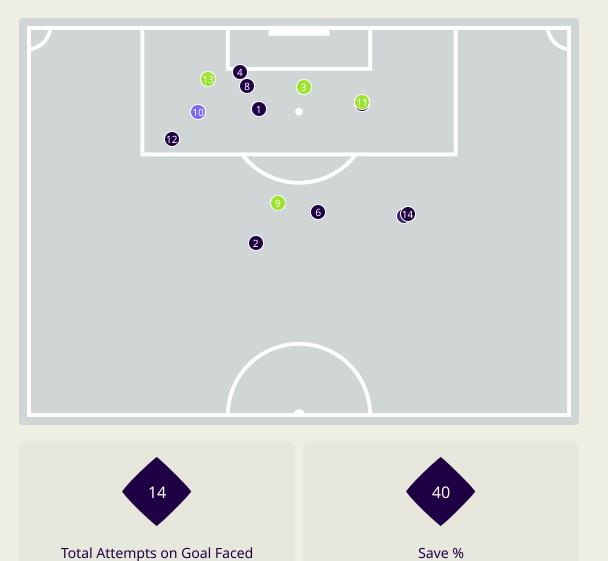


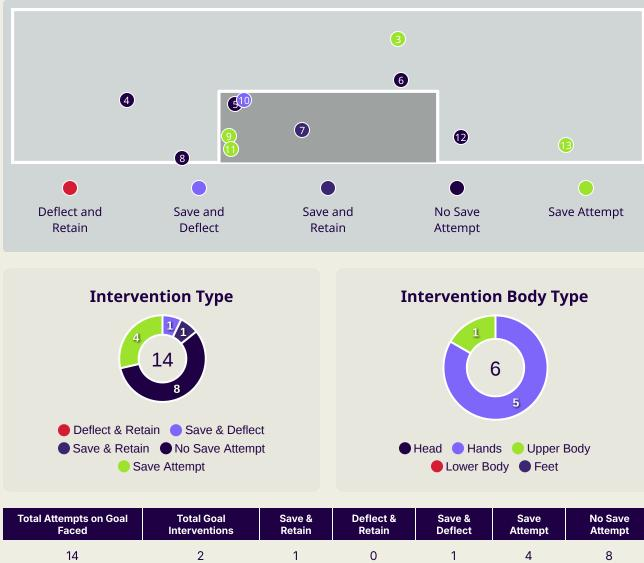




Goal Prevention






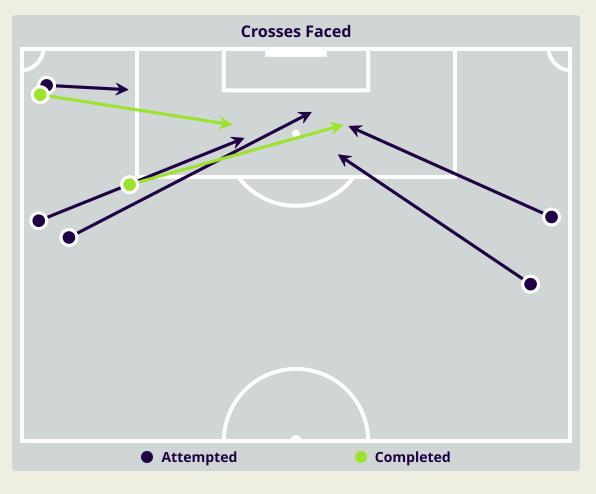


Aerial Control










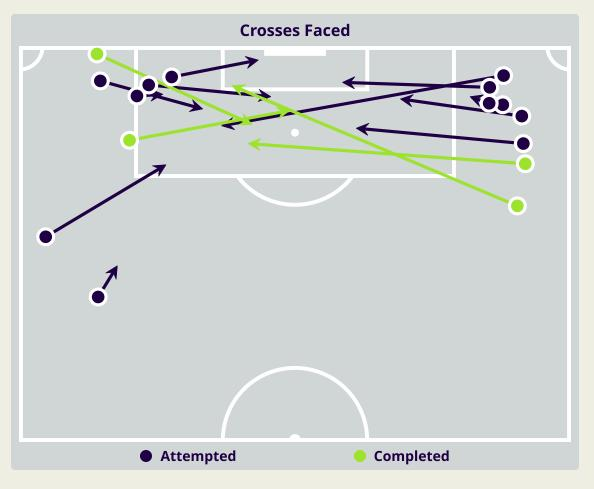
Delivery Types Faced

Total	In Swing	Out Swing	Driven	Lofted	Cutback	Push
10	3	3	1	3		

Aerial Control







Delivery Types Faced

Total	In Swing	Out Swing	Driven	Lofted	Cutback	Push	
20	4	3	2	6	2	3	



SET PLAYS



Set Plays



Free Kicks								
Туре	Total							
Direct	8							
Direct (on target)								
Direct (off target)	1							
Indirect	2							

Korea Republic



Corners												
Delivery Type	From Left Side	From Right Side	Total									
Direct to Area	2	2	4									
Short												
Edge of Penalty Area												

Corners									
Delivery Style	Total								
Inswing	3								
Outswing	1								
Driven									

Set Plays



Free Kicks								
Туре	Total							
Direct	17							
Direct (on target)								
Direct (off target)								
Indirect	3							



Corners												
Delivery Type	From Left Side	From Right Side	Total									
Direct to Area	1	0	1									
Short												
Edge of Penalty Area												

Corne	ers
Delivery Style	Total
Inswing	
Outswing	1
Driven	



INDIVIDUAL DATA IN POSSESSION



In Possession - Distributions





#	Player	Passes Attempted	Passes Completed	Pass Completion %	Switches of Play	Crosses Attempted	Crosses Completed	Line Breaks Attempted	Line Breaks Completed	Line Break Completion %	Ball Progressions	Take Ons	Step Ins	Attempts at Goal	Goals
1	KIM Seunggyu	26	24	92%				6	4	66%					
2	LEE Kije	47	42	89%	1	1		11	9	81%					
4	KIM Minjae	86	83	97%	1			21	19	90%	1		1		
5	PARK Yongwoo	64	57	89%				9	8	88%				1	
6	HWANG Inbeom	84	72	86%	1	2		22	18	81%				2	1
7	SON Heungmin	39	31	79%				9	7	77%	1		1	3	
9	CHO Guesung	11	9	82%				1	1	100%				2	
10	LEE Jaesung	41	33	80%	1	5	2	4	2	50%	1	1		2	
15	JUNG Seunghyun	74	69	93%				18	13	72%					
18	LEE Kangin	50	44	88%	1	4	2	24	20	83%	3	3		3	2
22	SEOL Youngwoo	79	76	96%		2		19	18	94%					
8	HONG Hyunseok	23	18	78%				3	1	33%					
16	PARK Jinseob	19	19	100%				4	4	100%				1	
17	JEONG Wooyeong	10	10	100%		2		5	5	100%	3	1	2		
19	KIM Younggwon	18	16	89%				5	4	80%					
23	KIM Taehwan	32	27	84%		4	1	6	4	66%					

In Possession - Offers & Receptions





				Offer move	ment types			
# Player	Total Offers	In Front	In Between	Out to In	In to Out	In Behind	No Movement	Offers Received
1 KIM Seunggyu	3					3		
2 LEE Kije	19	7	3		3	4	2	8
4 KIM Minjae	11	2				5	4	6
5 PARK Yongwoo	59	34	13			2	10	22
6 HWANG Inbeom	63	22	22	1	2	10	6	27
7 SON Heungmin	95	10	32	3	7	40	3	25
9 CHO Guesung	67	13	22	2		30		8
10 LEE Jaesung	75	7	8	3	2	26	29	18
15 JUNG Seunghyun	9	1				5	3	1
18 LEE Kangin	23	10	1			4	8	11
22 SEOL Youngwoo	27	11				13	3	11
8 HONG Hyunseok	30	4	12	1	3	9	1	10
16 PARK Jinseob	14	7	5				2	7
17 JEONG Wooyeong	18	1	2	1		4	10	5
19 KIM Younggwon	4	1					3	3
23 KIM Taehwan	25	6				9	10	11

In Possession - Distributions



#	Player	Passes Attempted	Passes Completed	Pass Completion %	Switches of Play	Crosses Attempted	Crosses Completed	Line Breaks Attempted	Line Breaks Completed	Line Break Completion %	Ball Progressions	Take Ons	Step Ins	Attempts at Goal	Goals
22	EBRAHIM LUTFALLA	31	16	52%	0	0	0	19	8	42%	0	0	0	0	0
2	AMINE BENADI	9	7	78%				4	3	75%					
3	WALEED ALHAYAM	23	18	78%	1			8	5	62%					
6	MOHAMED ALHARDAN	34	28	82%				13	10	76%	1	1			
7	ALI MADAN	15	11	73%				5	3	60%	3	1	2	2	
8	MOHAMED MARHOON	29	20	69%		2		13	7	53%	6	2	4	3	
10	KOMAIL ALASWAD	35	30	86%		3	1	8	6	75%				1	
13	MOSES ATEDE	19	16	84%	1			3	3	100%	1		1	1	
14	ABDULLA ALHASHASH	15	10	67%	1			3	1	33%				1	1
18	MOHAMED ADEL	22	13	59%		2		7	4	57%					
19	HAZZA MUBARAK	23	16	70%		2	2	9	6	66%					
4	SAYED MAHDI	12	9	75%	1			8	5	62%					
9	ABDULLA YUSUF	3	1	33%				1						1	
20	MAHDI ALHUMAIDAN	8	6	75%		1									
24	JASIM ALSALAMA	6						1							
25	IBRAHIM ALWALI	2	2	100%				2	2	100%					

In Possession - Offers & Receptions



				Offer move	ement types			
# Player	Total Offers	In Front	In Between	Out to In	In to Out	In Behind	No Movement	Offers Received
22 EBRAHIM LUTFALL	A 1					1		
2 AMINE BENADI								
3 WALEED ALHAYAN	3	2					1	3
6 MOHAMED ALHAR	DAN 9	6	1				2	3
7 ALI MADAN	32	4	9	2		11	6	9
8 MOHAMED MARHO	OON 30	1	12	3	2	7	5	12
10 KOMAIL ALASWAD	34	6	11	3	2	8	4	8
13 MOSES ATEDE	18	5	8	1	1	2	1	10
14 ABDULLA ALHASH	ASH 13		1	1		11		2
18 MOHAMED ADEL	13	6				1	6	6
19 HAZZA MUBARAK	22	4	4	1		9	4	4
4 SAYED MAHDI	1					1		1
9 ABDULLA YUSUF	6			1		5		1
20 MAHDI ALHUMAID.	AN 3					3		2
24 JASIM ALSALAMA	3	1			1		1	1
25 IBRAHIM ALWALI	1		1					



INDIVIDUAL DATA OUT OF POSSESSION



Out of Possession





#	Player	Tackles Made / Won	Blocks	Interceptions	Pressing Direct	Pressing Indirect	Duels Won - Aerial	Duels Won - Physical	Possession Contests won	Clearances	Loose Ball Receptions	Pushing On	Pushing On into Pressing	Possession Regains	Possession Interrupted
1	KIM Seunggyu	0 / 0	0	0	0	0	0	0	0	0	6	0	0	10	0
2	LEE Kije	4 / 0	2	1	5	4	1		1	1	3	14	3	1	4
4	KIM Minjae	2 / 0	1	2	5	2	2		3		8	14	4	5	2
5	PARK Yongwoo	6 / 1	1	1	9	14	1		2		10	34	5	5	2
6	HWANG Inbeom	1/0	4		2	10			1		11	11	2	3	1
7	SON Heungmin	4 / 1			5	20				1	3	21	10	2	
9	CHO Guesung		1			14	3		3	1		15	6		1
10	LEE Jaesung	4 / 0	4		6	20	1		1	1	4	28	15	3	2
15	JUNG Seunghyun	1/0	4		1	3	3		3	5	5	4		10	7
18	LEE Kangin		1		1	7						5	3		1
22	SEOL Youngwoo	3 / 0	6	2	5	10	1		1	2	6	13	5	6	4
8	HONG Hyunseok	1/0			1	6					3	2	1		1
16	PARK Jinseob	1/0			2	6	1		1		1	4	4		
17	JEONG Wooyeong				1	4					1	6	2		
19	KIM Younggwon			2							2	2		2	
23	KIM Taehwan	4 / 1	3	1	3	1					2	7	2	4	1

Out of Possession



#	Player	Tackles Made / Won	Blocks	Interceptions	Pressing Direct	Pressing Indirect	Duels Won - Aerial	Duels Won - Physical	Possession Contests won	Clearances	Loose Ball Receptions	Pushing On	Pushing On into Pressing	Possession Regains	Possession Interrupted
22	EBRAHIM LUTFALLA	0 / 0	0	0	0	0	0	0	0	0	2	0	0	7	0
2	AMINE BENADI	3 / 0	1		4	3	2		2	3	3	7	5	5	
3	WALEED ALHAYAM	2 / 0	1	1	1	3				7	4	7		3	6
6	MOHAMED ALHARDAN	11 / 3	1		12	14				2	11	72	9	6	3
7	ALI MADAN	5 / 2	3	1	6	39				2	3	20	16	5	3
8	MOHAMED MARHOON	8 / 1	1	1	10	20			1	2	6	18	7	5	2
10	KOMAIL ALASWAD		3	1	2	23					6	43	16	1	2
13	MOSES ATEDE	5 / 1	1		5	14					2	15	5	2	1
14	ABDULLA ALHASHASH	3/0	1		4	22	5		5	1	4	16	8	1	2
18	MOHAMED ADEL	6/0	4		7	18	2		2	1	7	30	18	6	2
19	HAZZA MUBARAK	5 / 0	3	3	4	11				3	4	17	10	4	3
4	SAYED MAHDI		1		1	3	2		2	3	3	5	1	3	1
9	ABDULLA YUSUF				1	8	5		5			7	5		
20	MAHDI ALHUMAIDAN	1/0	1		1	4					3	5	2	1	
24	JASIM ALSALAMA				1	17				1	1	14	7	1	
25	IBRAHIM ALWALI	1/1	4	1	3	5						7	3	3	2



INDIVIDUAL DATA PHYSICAL



Physical Data





#	Player	Total Distance (m)	Zone 1: 0-7 km/h (m)	Zone 2: 7-15 km/h (m)	Zone 3: 15-20 km/h (m)	Zone 4: 20-25 km/h (m)	Zone 5: 25+ km/h (m)	High Speed Runs (Zone 4)	Sprints (Zone 5)	Top Speed (km/h)
1	KIM Seunggyu	4780.3	3991.5	693.0	92.9	3.0				21.3
2	LEE Kije	6075.3	2257.0	2911.6	659.3	154.9	92.5	26.0	4.0	32.7
4	KIM Minjae	7624.5	3144.1	3099.2	873.6	366.8	140.8	52.0	10.0	32.4
5	PARK Yongwoo	9647.1	3523.6	4293.4	1358.1	418.6	53.5	59.0	9.0	27.4
6	HWANG Inbeom	12677.9	3645.1	5786.6	2054.1	996.9	195.2	110.0	18.0	30.4
7	SON Heungmin	10865.0	4156.1	4408.1	1372.9	663.8	264.1	93.0	22.0	33.4
9	CHO Guesung	8890.8	3141.4	4056.6	1032.3	492.2	168.3	70.0	14.0	31.1
10	LEE Jaesung	9821.7	3540.4	3871.7	1415.1	704.6	290.0	107.0	29.0	30.1
15	JUNG Seunghyun	10069.6	4220.8	4350.9	1070.6	352.1	75.2	55.0	8.0	30.2
18	LEE Kangin	9556.5	4322.9	3603.5	963.9	526.6	139.6	63.0	17.0	31.3
22	SEOL Youngwoo	11453.9	4446.9	4712.3	1423.3	608.2	263.1	84.0	22.0	31.7
8	HONG Hyunseok	3520.0	957.2	1485.2	711.6	321.3	44.7	31.0	3.0	29.8
16	PARK Jinseob	2023.6	625.0	883.2	368.7	117.0	29.7	14.0	2.0	27.9
17	JEONG Wooyeong	2095.8	570.5	816.8	360.1	233.3	115.0	35.0	10.0	31.3
19	KIM Younggwon	2681.5	1085.4	1086.5	383.8	111.3	14.5	14.0	2.0	27.3
23	KIM Taehwan	5226.8	1999.6	1867.1	726.3	394.1	239.8	54.0	12.0	33.1

Physical Data



#	Player	Total Distance (m)	Zone 1: 0-7 km/h (m)	Zone 2: 7-15 km/h (m)	Zone 3: 15-20 km/h (m)	Zone 4: 20-25 km/h (m)	Zone 5: 25+ km/h (m)	High Speed Runs (Zone 4)	Sprints (Zone 5)	Top Speed (km/h)
22	EBRAHIM LUTFALLA	4910.6	4074.4	786.1	44.0	6.1				22.2
2	AMINE BENADI	4896.3	2365.8	1830.0	455.8	172.9	71.8	28.0	6.0	32.2
3	WALEED ALHAYAM	9975.6	4346.1	3857.4	1135.9	430.0	206.2	60.0	14.0	33.6
6	MOHAMED ALHARDAN	10979.3	4410.7	4829.7	1216.9	435.5	86.5	53.0	7.0	30.3
7	ALI MADAN	8723.6	3939.9	3045.2	1143.8	386.5	208.3	64.0	12.0	34.3
8	MOHAMED MARHOON	11005.5	4476.0	3784.8	1678.6	756.9	309.4	110.0	25.0	30.2
10	KOMAIL ALASWAD	11441.5	4179.3	4368.8	1992.1	660.1	241.3	93.0	14.0	31.0
13	MOSES ATEDE	7477.7	2693.7	3386.1	1065.0	307.3	25.6	39.0	4.0	27.6
14	ABDULLA ALHASHASH	8480.8	3004.5	3647.1	1227.2	522.3	79.8	58.0	10.0	29.7
18	MOHAMED ADEL	8012.1	3497.5	3103.8	960.3	320.6	130.0	47.0	10.0	33.1
19	HAZZA MUBARAK	10647.1	4646.7	3879.4	1327.1	617.7	176.2	74.0	12.0	31.5
4	SAYED MAHDI	5504.5	2355.3	2141.9	700.0	300.3	7.0	31.0	2.0	25.4
9	ABDULLA YUSUF	3424.9	1318.7	1248.8	450.4	314.6	92.4	31.0	7.0	30.9
20	MAHDI ALHUMAIDAN	3349.1	807.0	1381.1	664.1	376.1	120.8	35.0	8.0	30.1
24	JASIM ALSALAMA	4115.6	1223.7	1745.0	854.3	274.4	18.1	33.0	3.0	26.9
25	IBRAHIM ALWALI	2085.7	697.7	931.4	326.4	126.7	3.6	15.0	1.0	25.6

