





Saudi Arabia 2 - 1 Oman

Group F - Match 12 16 January 2024 20:30 Kick Off Khalifa International Stadium



POST MATCH SUMMARY REPORT

Match Summary - Teams



Saudi Arabia

STARTING

- 22 GK AHMED ALKASSAR
- ALI LAJAMI
- SALEM ALDAWSARI (C) SALEH ALSHEHRI **4 75'**
- SAUD ABDULHAMID 12
- ABDULLAH ALKHAIBARI **₽** 75'

4 83'

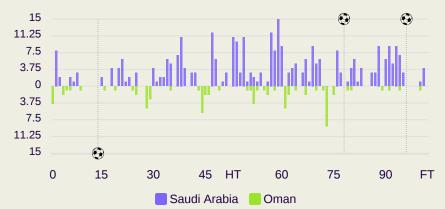
- SAMI ALNAJI 🕹 62'
- 17 HASSAN ALTAMBAKTI 10'
- 23 MOHAMED KANNO ₩ 83'
- NASSER ALDAWSARI

SUBSTITUTES

- MOHAMMED ALYAMI
- RAGHED NAJJAR
- **FAWAZ ALYAMI**
- **AWN ALSALULI**
- **EID ALMUWALLAD**
- 0 MUKHTAR ALI **1** 75'
- ABDULELAH ALMALKI
- 9 FERAS ALBRIKAN
- 13 HASSAN KADESH
- TALAL HAJI 14
- ABDULRAHMAN GHAREEB 18
- 19 **RAYAN HAMED**
- ABDULLAH RADIF
- MOHAMMED ALBURAYK 25
- FAISAL ALGHAMDI



Distribution in the Final Third





STARTING

- GΚ AL MUKHAINI Ibrahim AL ALAWI Arshad
- AL KHAMISI Ahmed DF 6
 - AL SABHI Issam FW AL YAHMADI Jameel MF 10
- AL GHASSANI Muhsen FW 11
 - FAWAZ Abdullah MF 12
 - AL KAABI Ahmed DF 14
 - AL BRAIKI Khalid DF 16
- AL YAHYAEI Salaah 20 **↓ 78'** ⊕ 14'
 - (C) AL SAADI Harib 23

SUBSTITUTES

- AL RUSHEIDI Faiyz GK 18 GK 22 AL RAWAHI Ahmed
- AL HABASHI Ghanim DF 2
- **1** 78' **DURBIN Fahmi** MF 3
 - AL HABSI Juma 5
 - DF
 - 8 AL AGHBARI Zahir
 - AL MALKI Omar
- **1** 45' SALEH Mataz 13
- AL MAMARI Musaab 15
- **1** 87' AL BUSAIDI Ali DF 17
- AL MUSHAIFRI Mahmood 19 AL GHEILANI Abdulaziz DF 21
- 0 **♣** 87' **♠** 73' AL BALUSHI Tameem MF 24
 - 0 AL MASHRAFI Abdallah FW 25
- AL MUSHAIFRI Abdulrahman

Match Summary - Key Statistics







Possession

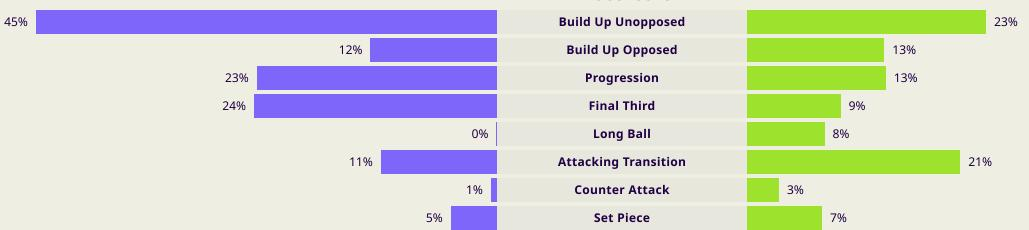
| Total | 57.7% | 10.6% | 31.7% | Total | | | |
|-----------|--------------------------------|------------------|-------|-----------|--|--|--|
| 2 | Goals | 1 | | | | | |
| 14 (5) | Attempts at Goal (On T | arget) | | 5 (2) | | | |
| 668 (592) | Total Passes (Compl | ete) | | 364 (291) | | | |
| 89 % | Pass Completion | % | | 80 % | | | |
| 130 | Completed Line Bre | aks | | 73 | | | |
| 13 | Defensive Line Bre | aks | | 7 | | | |
| 246 | Receptions in the Fina | Third | | 51 | | | |
| 32 | Crosses | | | 5 | | | |
| 29 | Ball Progression: | | | 10 | | | |
| 189 (48) | Defensive Pressures Applied (D | rect Pressures) | | 300 (58) | | | |
| 53 | Forced Turnover | Forced Turnovers | | | | | |
| 95 | Second Balls | | | 68 | | | |
| 128.7 km | Total Distance Cove | 125.8 km | | | | | |
| 7.5 km | Zone 4 – Low Speed Sprinting | : 20-25 km/h | | 5.6 km | | | |



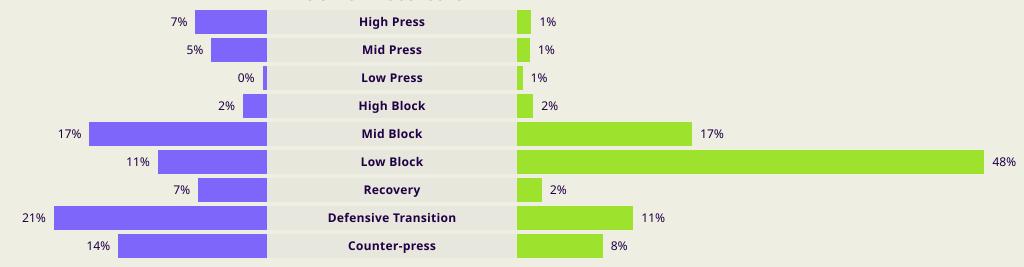
Phases of Play



IN POSSESSION



OUT OF POSSESSION





IN POSSESSION



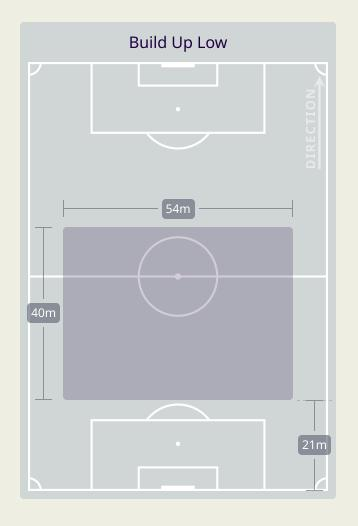


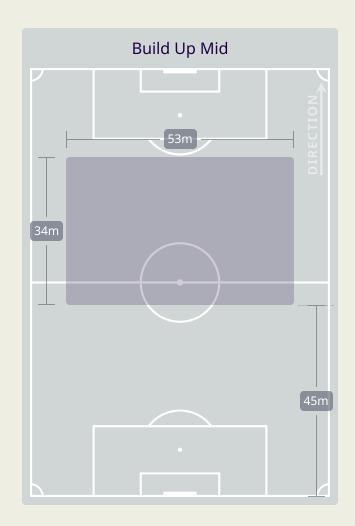
Saudi Arabia v Oman

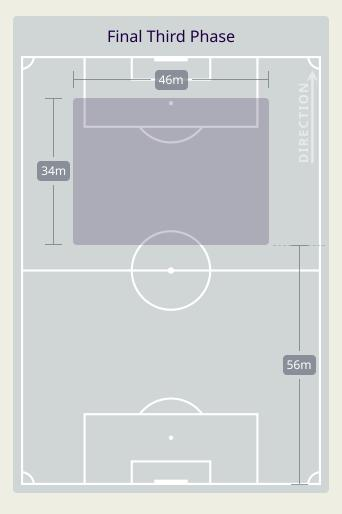
In Possession Line Height & Team Length





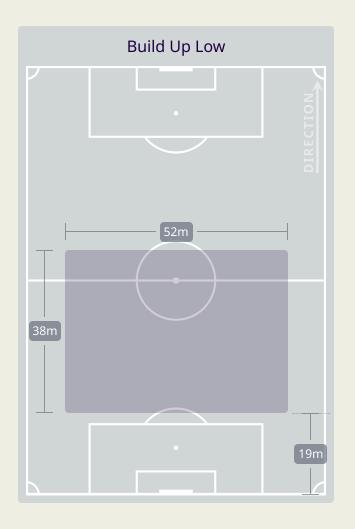


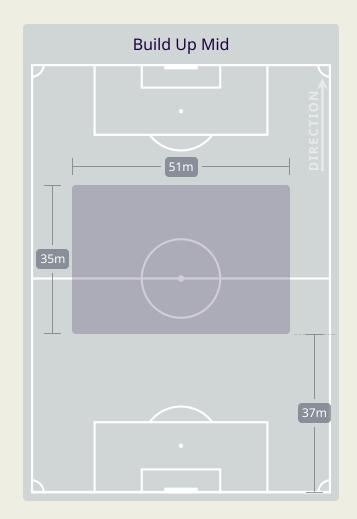


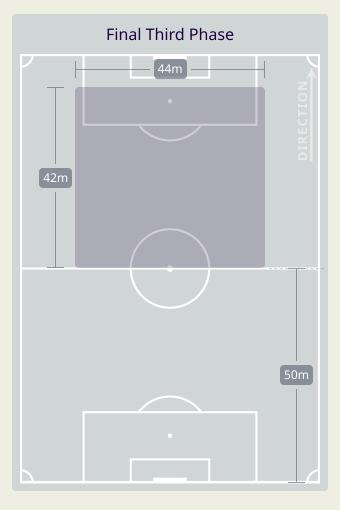


In Possession Line Height & Team Length

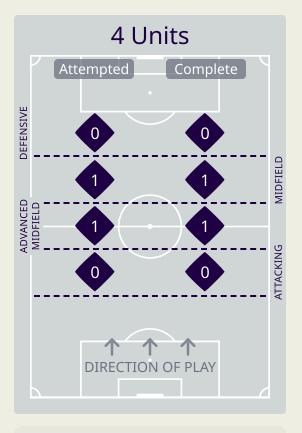






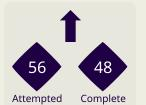




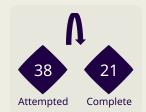


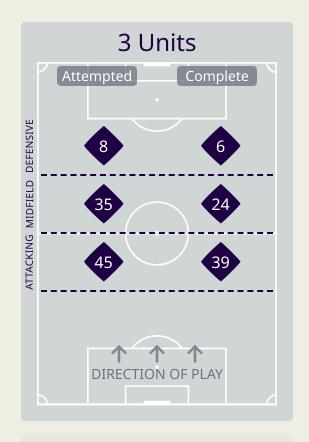
Attempted Line Breaks 2
Inside Shape 2
Outside Shape 0

Attempted Line Breaks
161

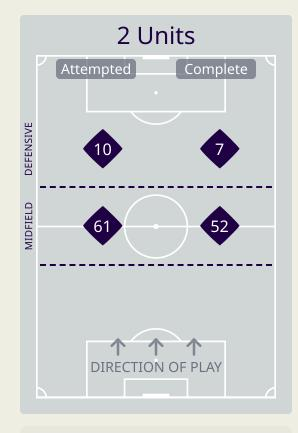








| Attempted Line Breaks | 88 |
|-----------------------|----|
| Inside Shape | 41 |
| Outside Shape | 47 |




| Attempted Line Breaks | 71 |
|-----------------------|----|
| Inside Shape | 41 |
| Outside Shape | 30 |

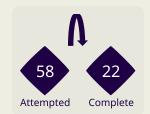


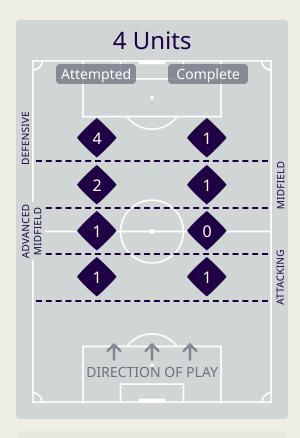
Attempted Line Breaks

115

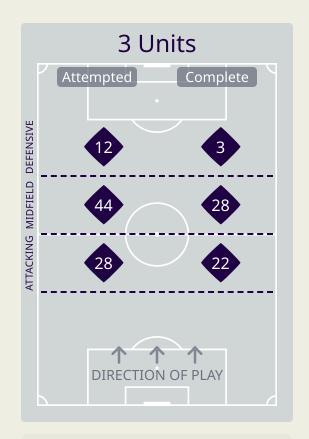




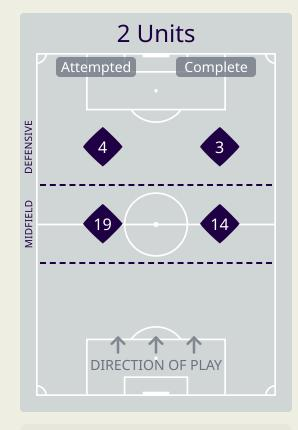




Attempted Line Breaks 8
Inside Shape 6
Outside Shape 2



| Attempted Line Breaks | 84 |
|-----------------------|----|
| Inside Shape | 57 |
| Outside Shape | 27 |



Attempted Line Breaks 23
Inside Shape 18
Outside Shape 5

Saudi Arabia



| | | | | | 4 Uı | nits | | | 3 Units | | 2 U | nits | | Direction | | Di | stribution 1 | Гуре |
|----|---------------------|-----------------------------|-----------------------------|-------------------------------|-------------------------------|------------------|-------------------|-------------------|------------------|-------------------|------------------|-------------------|---------|-----------|------|------|--------------|---------------------|
| # | Player | Line Breaks Attempted | Line Breaks Completed | Line Break Completion % | Attacking Midfield Line | Midfield Line | Defensive Line | Attacking Line | Midfield Line | Defensive Line | Midfield Line | Defensive Line | Through | Around | Over | Pass | Cross | Ball Progression |
| 22 | AHMED ALKASSAR | 3 | 3 | 100% | | | | 3 | | | | | 1 | 1 | 1 | 3 | | |
| 4 | ALI LAJAMI | 10 | 9 | 90% | | | | 5 | 2 | | 2 | 1 | 4 | 5 | 1 | 10 | | |
| 5 | ALI ALBULAYHI | 32 | 30 | 93% | | | | 14 | 1 | | 17 | | 16 | 16 | | 27 | | 5 |
| 10 | SALEM ALDAWSARI | 10 | 10 | 100% | | | | | 3 | 1 | 6 | | 3 | 4 | 3 | 10 | | |
| 11 | SALEH ALSHEHRI | 3 | 2 | 66% | | | | 1 | 2 | | | | 1 | 1 | 1 | 3 | | |
| 12 | SAUD ABDULHAMID | 5 | 2 | 40% | | 1 | | 1 | 2 | | 1 | | | | 5 | 5 | | |
| 15 | ABDULLAH ALKHAIBARI | 13 | 12 | 92% | 1 | | | 3 | 3 | 1 | 5 | | 4 | 5 | 4 | 13 | | |
| 16 | SAMI ALNAJI | 5 | 3 | 60% | | | | | | 2 | 3 | | 1 | 2 | 2 | 4 | 1 | |
| 17 | HASSAN ALTAMBAKTI | 22 | 18 | 81% | | | | 11 | 6 | | 5 | | 2 | 14 | 6 | 19 | | 3 |
| 23 | MOHAMED KANNO | 21 | 16 | 76% | | | | 4 | 8 | 1 | 7 | 1 | 9 | 6 | 6 | 21 | | |
| 24 | NASSER ALDAWSARI | 11 | 4 | 36% | | | | 1 | 4 | | 3 | 3 | 2 | 4 | 5 | 8 | 2 | 1 |
| 7 | MUKHTAR ALI | 9 | 7 | 77% | | | | 1 | | | 6 | 2 | 4 | 2 | 3 | 9 | | |
| 9 | FERAS ALBRIKAN | 1 | 1 | 100% | | | | | 1 | | | | | 1 | | 1 | | |
| 18 | ABDULRAHMAN GHAREEB | 7 | 7 | 100% | | | | | 1 | 1 | 3 | 2 | 5 | 2 | | 6 | | 1 |
| 20 | ABDULLAH RADIF | 3 | 1 | 33% | | | | | | 2 | | 1 | 2 | | 1 | 2 | | 1 |
| 26 | FAISAL ALGHAMDI | 6 | 5 | 83% | | | | 1 | 2 | | 3 | | 2 | 4 | | 5 | | 1 |



| | | | | | | 4 Uı | nits | | | 3 Units | | 2 U | Inits | | Direction | | D | istribution [•] | Туре |
|----|--------------------------|-----------------------------|-----------------------------|-------------------------------|-------------------|-------------------------------|------------------|-------------------|-------------------|------------------|-------------------|------------------|-------------------|---------|-----------|------|------|--------------------------|---------------------|
| # | Player | Line Breaks Attempted | Line Breaks Completed | Line Break Completion % | Attacking Line | Attacking Midfield Line | Midfield Line | Defensive Line | Attacking Line | Midfield Line | Defensive Line | Midfield Line | Defensive Line | Through | Around | Over | Pass | Cross | Ball Progression |
| 1 | AL MUKHAINI Ibrahim | 17 | 6 | 35% | | 1 | 2 | | 4 | 8 | 2 | | | | | 17 | 17 | | |
| 4 | AL ALAWI Arshad | 23 | 13 | 56% | 1 | | | 1 | 4 | 8 | 2 | 5 | 2 | 4 | 6 | 13 | 23 | | |
| 6 | AL KHAMISI Ahmed | 12 | 9 | 75% | | | | | 4 | 4 | 1 | 3 | | 6 | 3 | 3 | 12 | | |
| 7 | AL SABHI Issam | | | | | | | | | | | | | | | | | | |
| 10 | AL YAHMADI Jameel | 9 | 7 | 77% | | | | | 3 | 3 | 1 | 1 | 1 | 5 | 2 | 2 | 9 | | |
| 11 | AL GHASSANI Muhsen | | | | | | | | | | | | | | | | | | |
| 12 | FAWAZ Abdullah | 5 | 4 | 80% | | | | | | 3 | | 2 | | 1 | 1 | 3 | 5 | | |
| 14 | AL KAABI Ahmed | 21 | 17 | 80% | | | | | 8 | 9 | | 4 | | 3 | 8 | 10 | 20 | | 1 |
| 16 | AL BRAIKI Khalid | 4 | 1 | 25% | | | | 2 | | 2 | | | | | | 4 | 4 | | |
| 20 | AL YAHYAEI Salaah | 9 | 6 | 66% | | | | | | 3 | 4 | 1 | 1 | 2 | 5 | 2 | 4 | 1 | 4 |
| 23 | AL SAADI Harib | 9 | 5 | 55% | | | | | 3 | 2 | 1 | 3 | | 4 | 2 | 3 | 9 | | |
| 3 | DURBIN Fahmi | 2 | 1 | 50% | | | | | 1 | | 1 | | | 1 | | 1 | 2 | | |
| 13 | SALEH Mataz | 3 | 3 | 100% | | | | 1 | 1 | 1 | | | | 1 | 2 | | 3 | | |
| 17 | AL BUSAIDI Ali | | | | | | | | | | | | | | | | | | |
| 24 | AL BALUSHI Tameem | 1 | 1 | 100% | | | | | | 1 | | | | 1 | | | 1 | | |
| 26 | AL MUSHAIFRI Abdulrahman | | | | | | | | | | | | | | | | | | |

Passing Networks

Saudi Arabia



| # | Passes From $\ \ \ \ \ \ \ \ \ \ \ \ \ \ \ \ \ \ \$ | AHMED ALKASSAR | ALI LAJAMI | ALI ALBULAYHI | SALEM ALDAWSARI | SALEH ALSHEHRI | SAUD ABDULHAMID | ABDULLAH ALKHAIBARI | SAMI ALNAJI | HASSAN ALTAMBAKTI | MOHAMED KANNO | NASSER ALDAWSARI | MUKHTAR ALI | FERAS ALBRIKAN | ABDULRAHMAN GHAREEB | ABDULLAH RADIF | FAISAL ALGHAMDI |
|----|---|-------------------|---------------|------------------|--------------------|-------------------|--------------------|------------------------|----------------|----------------------|------------------|---------------------|----------------|-------------------|------------------------|-------------------|--------------------|
| 22 | AHMED ALKASSAR | | 0 | 8 | | | 1 | 1 | | 4 | | | | | | | |
| 4 | ALI LAJAMI | 1 | | 18 | 2 | 1 | 4 | 4 | 1 | 12 | 6 | 3 | 4 | | 3 | 1 | |
| 5 | ALI ALBULAYHI | 1 | 6 | | 13 | 3 | | 7 | 4 | 1 | 13 | 11 | 2 | | 2 | | 3 |
| 10 | SALEM ALDAWSARI | | 1 | 1 | | 3 | 7 | 2 | 2 | 2 | 10 | 8 | 1 | | 1 | | |
| 11 | SALEH ALSHEHRI | | | | 0 | | 1 | 2 | 2 | | 2 | 2 | | | | | |
| 12 | SAUD ABDULHAMID | | 3 | | 5 | 0 | | 8 | 9 | 15 | 4 | 1 | 3 | | | 2 | 1 |
| 15 | ABDULLAH ALKHAIBARI | | 6 | 9 | 3 | | 9 | | 6 | 7 | 11 | 3 | | | | | |
| 16 | SAMI ALNAJI | 1 | | 3 | 2 | 2 | 10 | 5 | | 4 | 2 | 1 | | | | | |
| 17 | HASSAN ALTAMBAKTI | 4 | 24 | 6 | 2 | 1 | 13 | 9 | 5 | | 6 | 1 | 3 | | | | 1 |
| 23 | MOHAMED KANNO | | 1 | 9 | 6 | 4 | 9 | 12 | 4 | 7 | | 11 | 2 | | 2 | 1 | |
| 24 | NASSER ALDAWSARI | | 1 | 5 | 8 | | | 5 | | 2 | 8 | | 3 | | 2 | | 2 |
| 7 | MUKHTAR ALI | | 2 | 4 | | | 3 | | | 5 | 1 | | | 0 | 6 | 1 | 5 |
| 9 | FERAS ALBRIKAN | | | | | | | | | | | | 1 | | 0 | | 1 |
| 18 | ABDULRAHMAN GHAREEB | | 1 | 1 | 1 | | | | | | 1 | 4 | 3 | 2 | | 1 | 1 |
| 20 | ABDULLAH RADIF | | | | | | 1 | | | | 1 | 1 | | | | | 0 |
| 26 | FAISAL ALGHAMDI | | | 1 | | | 3 | | | 3 | | 2 | 3 | | 2 | 1 | |

| Top 5 Play | er to Player Passers | |
|----------------------|----------------------|------------------------------|
| Player | Passed To | % of Total Team Passes |
| HASSAN ALTAMBAKTI | ALI LAJAMI | 4.3% |
| ALI LAJAMI | ALI ALBULAYHI | 3.2% |
| SAUD ABDULHAMID | HASSAN ALTAMBAKTI | 2.7% |
| ALI ALBULAYHI | SALEM ALDAWSARI | 2.3% |
| ALI ALBULAYHI | MOHAMED KANNO | 2.3% |

Passing Networks

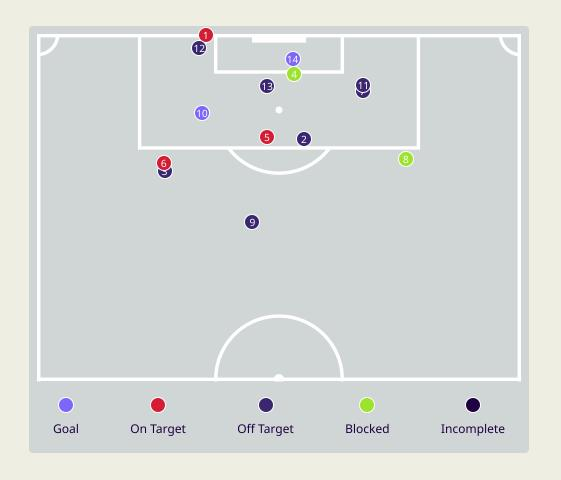


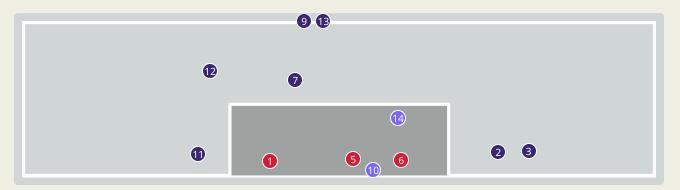
| # | Passes From \bigvee to \longrightarrow | AL MUKHAINI Ibrahim | AL ALAWI Arshad | AL KHAMISI Ahmed | AL SABHI Issam | AL YAHMADI Jameel | AL GHASSANI Muhsen | FAWAZ Abdullah | AL KAABI Ahmed | AL BRAIKI Khalid | AL YAHYAEI Salaah | AL SAADI Harib | DURBIN Fahmi | SALEH Mataz | AL BUSAIDI Ali | AL BALUSHI Tameem | AL MUSHAIFRI Abdulrahman |
|----|--|------------------------|--------------------|---------------------|-------------------|----------------------|-----------------------|-------------------|-------------------|---------------------|----------------------|-------------------|-----------------|-------------|-------------------|----------------------|-----------------------------|
| 1 | AL MUKHAINI Ibrahim | | 2 | 3 | 0 | 0 | 0 | 0 | 0 | 2 | 0 | 0 | 0 | 0 | 0 | 0 | 0 |
| 4 | AL ALAWI Arshad | 1 | | 1 | 1 | 5 | | 1 | 1 | 7 | 5 | 3 | | | | | |
| 6 | AL KHAMISI Ahmed | 3 | 2 | | 0 | | 4 | 1 | 19 | 5 | 1 | 1 | | 1 | 1 | | |
| 7 | AL SABHI Issam | | 1 | 0 | | 2 | 0 | | | | 1 | | | | | | |
| 10 | AL YAHMADI Jameel | | 6 | 1 | 1 | | 0 | 2 | 2 | 2 | 6 | 5 | | 2 | | 1 | 1 |
| 11 | AL GHASSANI Muhsen | | | | | | | 1 | | | 1 | 2 | | 1 | | | |
| 12 | FAWAZ Abdullah | | 4 | 4 | 2 | 7 | 0 | | 3 | 2 | 3 | 4 | | | | | |
| 14 | AL KAABI Ahmed | | | 11 | | | 4 | 4 | | 1 | 6 | 5 | 1 | 1 | | | 1 |
| 16 | AL BRAIKI Khalid | 2 | 8 | 7 | | | 1 | | | | 0 | | | | | | |
| 20 | AL YAHYAEI Salaah | 1 | 4 | | | 3 | | 4 | 3 | | | 2 | | 1 | | | |
| 23 | AL SAADI Harib | | 6 | 4 | | 1 | 1 | 6 | 4 | 1 | 2 | | 0 | 5 | | 1 | |
| 3 | DURBIN Fahmi | | | | | | | | | | | 0 | | 0 | 1 | | |
| 13 | SALEH Mataz | | 1 | | | 2 | 1 | | 3 | | | 1 | | | 2 | 1 | |
| 17 | AL BUSAIDI Ali | | | | | | | | | | | | | | | 0 | 1 |
| 24 | AL BALUSHI Tameem | | 1 | 1 | | 1 | | | | | | | | | | | 1 |
| 26 | AL MUSHAIFRI Abdulrahman | | | | | | | | 1 | | | | 1 | | | 1 | |

| Top 5 Player to Player Passers | | | | | | | | | |
|--------------------------------|-------------------------|---------------------------|--|--|--|--|--|--|--|
| Player | Passed To | % of Total Team Passes | | | | | | | |
| AL KHAMISI Ahmed | AL KAABI Ahmed | 7.4% | | | | | | | |
| AL KAABI Ahmed | AL KHAMISI Ahmed | 4.3% | | | | | | | |
| AL BRAIKI Khalid | AL ALAWI Arshad | 3.1% | | | | | | | |
| AL ALAWI Arshad | AL BRAIKI Khalid | 2.7% | | | | | | | |
| FAWAZ Abdullah | AL YAHMADI Jameel | 2.7% | | | | | | | |









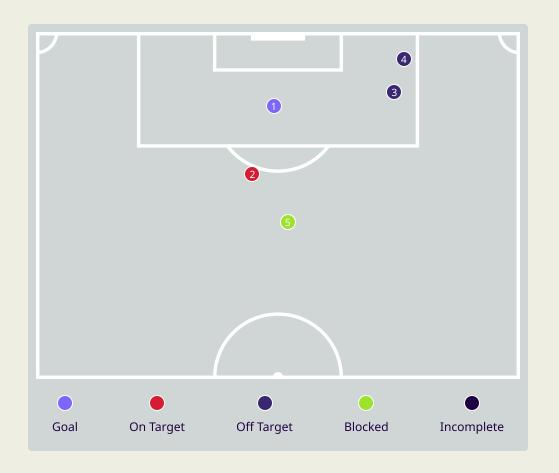
| Key | Outcome | Shots |
|-----|------------|-------|
| • | Goals | 2 |
| • | On Target | 3 |
| • | Off Target | 7 |
| | Blocked | 2 |
| • | Incomplete | 0 |

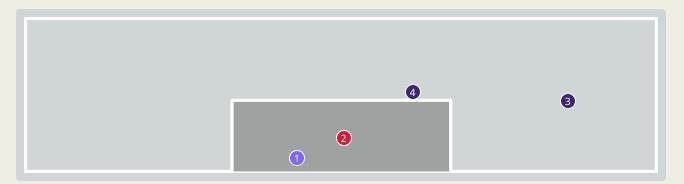
Saudi Arabia



| Time | Player | Outcome | Body Part | Delivery Type |
|------|------------------------|--|------------|------------------|
| 21 | 10 SALEM ALDAWSARI | On Target - Saved | Right Foot | Loose Ball |
| 30 | 16 SAMI ALNAJI | Deflected Off Target - Defensive Event | Left Foot | Pass |
| 31 | 24 NASSER ALDAWSARI | Off Target | Left Foot | Loose Ball |
| 45 | 11 SALEH ALSHEHRI | Incomplete - Blocked | Right Foot | Cross |
| 49 | 11 SALEH ALSHEHRI | On Target - Saved | Left Foot | Pass |
| 52 | 23 MOHAMED KANNO | On Target - Saved | Right Foot | Pass |
| 53 | 11 SALEH ALSHEHRI | Off Target | Right Foot | Loose Ball |
| 59 | 23 MOHAMED KANNO | Incomplete - Blocked | Right Foot | Loose Ball |
| 71 | 15 ABDULLAH ALKHAIBARI | Off Target | Right Foot | Pass |
| 77 | 18 ABDULRAHMAN GHAREEB | On Target - Goal | Right Foot | Ball Progression |
| 89 | 12 SAUD ABDULHAMID | Off Target | Head | Pass |
| 93 | 18 ABDULRAHMAN GHAREEB | Off Target | Left Foot | Other |
| 95 | 4 ALI LAJAMI | Deflected Off Target - Defensive Event | Head | Corner |
| 95 | 5 ALI ALBULAYHI | On Target - Goal | Head | Loose Ball |







| Key | Outcome | Shots |
|-----|------------|-------|
| • | Goals | 1 |
| • | On Target | 1 |
| • | Off Target | 2 |
| • | Blocked | 1 |
| • | Incomplete | 0 |

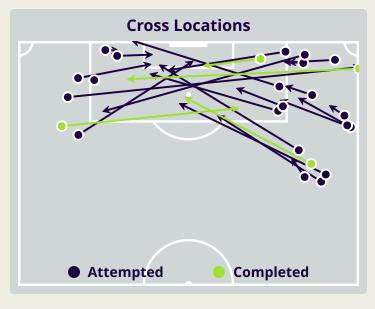


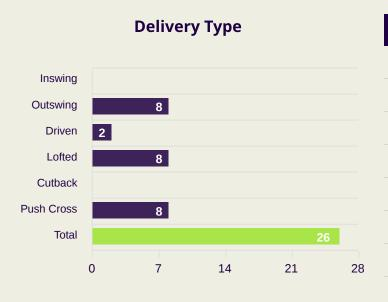
| Time | Player | Outcome | Body Part | Delivery Type |
|------|----------------------|----------------------|------------|------------------|
| 13 | 20 AL YAHYAEI Salaah | On Target - Goal | Right Foot | Penalty |
| 62 | 13 SALEH Mataz | On Target - Saved | Left Foot | Pass |
| 63 | 20 AL YAHYAEI Salaah | Off Target | Right Foot | Ball Progression |
| 74 | 20 AL YAHYAEI Salaah | Off Target - Saved | Right Foot | Ball Progression |
| 75 | 23 AL SAADI Harib | Incomplete - Blocked | Right Foot | Loose Ball |

Crosses (Open Play)

Saudi Arabia







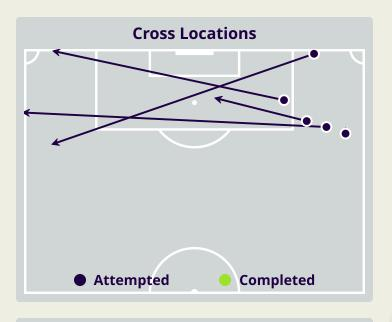
| Cross Zones | | | | | |
|-------------|---|---|---|----|--|
| | 3 | • | 5 | | |
| 4 | | | | 14 | |
| | | | | | |

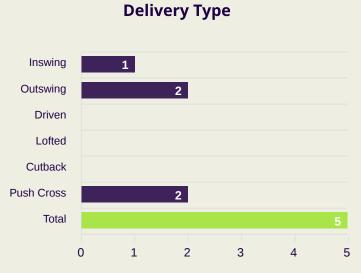
| Attempted | Completed | | | | |
|--------------------------------|-----------|--|--|--|--|
| 26 | 4 | | | | |
| Most Crosses Attempted 12 | | | | | |
| SAUD ABDULHAMID RIGHT MIDFIELD | | | | | |

| # | Player | Inswing | Outswing | Driven | Lofted | Cutback | Push Cross | Total Attempted |
|----|------------------------|---------|----------|--------|--------|---------|---------------|--------------------|
| 22 | AHMED ALKASSAR | | | | | | | |
| 4 | ALI LAJAMI | | | | | | | |
| 5 | ALI ALBULAYHI | | | | | | | |
| 10 | SALEM ALDAWSARI | | | | | | | |
| 11 | SALEH ALSHEHRI | | | | | | | |
| 12 | SAUD ABDULHAMID | | 5 | | 4 | | 3 | 12 |
| 15 | ABDULLAH ALKHAIBARI | | | | | | | |
| 16 | SAMI ALNAJI | | 1 | | 1 | | 1 | 3 |
| 17 | HASSAN ALTAMBAKTI | | 2 | | | | 1 | 3 |
| 23 | MOHAMED KANNO | | | | | | | |
| 24 | NASSER ALDAWSARI | | | 1 | 3 | | 2 | 6 |
| 7 | MUKHTAR ALI | | | | | | | |
| 9 | FERAS ALBRIKAN | | | | | | | |
| 18 | ABDULRAHMAN GHAREEB | | | | | | | |
| 20 | ABDULLAH RADIF | | | 1 | | | | 1 |
| 26 | FAISAL ALGHAMDI | | | | | | 1 | 1 |

Crosses (Open Play)









| Attempted 5 | Completed | | | | | |
|--|-----------|--|--|--|--|--|
| Most Crosses Attempted | | | | | | |
| AL YAHMADI Jameel RIGHT CENTRE MIDFIELD | | | | | | |

| # | Player | Inswing | Outswing | Driven | Lofted | Cutback | Push Cross | Total Attempted |
|----|-----------------------------|---------|----------|--------|--------|---------|---------------|--------------------|
| 1 | AL MUKHAINI Ibrahim | 0 | 0 | 0 | 0 | 0 | 0 | 0 |
| 4 | AL ALAWI Arshad | | | | | | | |
| 6 | AL KHAMISI Ahmed | | | | | | | |
| 7 | AL SABHI Issam | | | | | | 1 | 1 |
| 10 | AL YAHMADI Jameel | 1 | 2 | | | | | 3 |
| 11 | AL GHASSANI Muhsen | | | | | | | |
| 12 | FAWAZ Abdullah | | | | | | | |
| 14 | AL KAABI Ahmed | | | | | | | |
| 16 | AL BRAIKI Khalid | | | | | | | |
| 20 | AL YAHYAEI Salaah | | | | | | 1 | 1 |
| 23 | AL SAADI Harib | | | | | | | |
| 3 | DURBIN Fahmi | | | | | | | |
| 13 | SALEH Mataz | | | | | | | |
| 17 | AL BUSAIDI Ali | | | | | | | |
| 24 | AL BALUSHI Tameem | | | | | | | |
| 26 | AL MUSHAIFRI Abdulrahman | | | | | | | |

Offering to Receive

Saudi Arabia

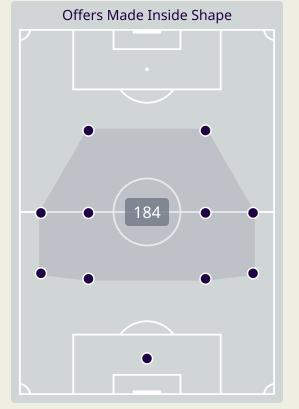














| # | Player | Offers Made | Offers Received | % Made & Received |
|----|------------------------|----------------|--------------------|----------------------|
| 22 | AHMED ALKASSAR | 1 | 1 | 100% |
| 4 | ALI LAJAMI | 17 | 6 | 35.3% |
| 5 | ALI ALBULAYHI | 15 | 10 | 66.7% |
| 10 | SALEM ALDAWSARI | 68 | 26 | 38.2% |
| 11 | SALEH ALSHEHRI | 21 | 7 | 33.3% |
| 12 | SAUD ABDULHAMID | 21 | 11 | 52.4% |
| 15 | ABDULLAH ALKHAIBARI | 35 | 17 | 48.6% |
| 16 | SAMI ALNAJI | 30 | 12 | 40% |
| 17 | HASSAN ALTAMBAKTI | 10 | 4 | 40% |
| 23 | MOHAMED KANNO | 49 | 14 | 28.6% |
| 24 | NASSER ALDAWSARI | 37 | 14 | 37.8% |
| 7 | MUKHTAR ALI | 9 | 6 | 66.7% |
| 9 | FERAS ALBRIKAN | 11 | 1 | 9.1% |
| 18 | ABDULRAHMAN GHAREEB | 22 | 15 | 68.2% |
| 20 | ABDULLAH RADIF | 17 | 2 | 11.8% |
| 26 | FAISAL ALGHAMDI | 8 | 3 | 37.5% |



117

Offers Made in Middle Third

Offering to Receive

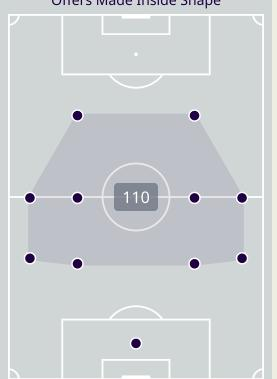


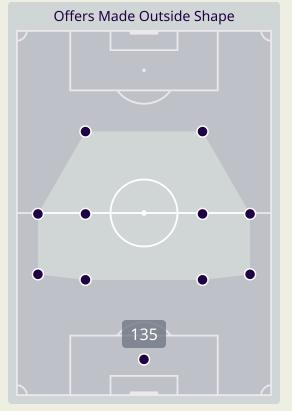












| | Offers Made Inside Shape |
|--------------------------------|--------------------------|
| 96 | |
| Offers Made in Final Third | |
| | • |
| 108 | 110 |
| Offers Made in Middle Third | |
| | |
| 41 | |
| Offers Made in Defensive Third | • |
| | |

| # | Player | Offers Made | Offers Received | % Made & Received |
|----|-----------------------------|----------------|--------------------|----------------------|
| 1 | AL MUKHAINI Ibrahim | 0 | 0 | 0% |
| 4 | AL ALAWI Arshad | 7 | 3 | 42.9% |
| 6 | AL KHAMISI Ahmed | 17 | 6 | 35.3% |
| 7 | AL SABHI Issam | 6 | 3 | 50% |
| 10 | AL YAHMADI Jameel | 24 | 8 | 33.3% |
| 11 | AL GHASSANI Muhsen | 36 | 7 | 19.4% |
| 12 | FAWAZ Abdullah | 39 | 16 | 41% |
| 14 | AL KAABI Ahmed | 9 | 2 | 22.2% |
| 16 | AL BRAIKI Khalid | 0 | 0 | 0% |
| 20 | AL YAHYAEI Salaah | 58 | 20 | 34.5% |
| 23 | AL SAADI Harib | 26 | 7 | 26.9% |
| 3 | DURBIN Fahmi | 0 | 0 | 0% |
| 13 | SALEH Mataz | 8 | 3 | 37.5% |
| 17 | AL BUSAIDI Ali | 2 | 0 | 0% |
| 24 | AL BALUSHI Tameem | 6 | 1 | 16.7% |
| 26 | AL MUSHAIFRI Abdulrahman | 7 | 1 | 14.3% |

Movement to Receive

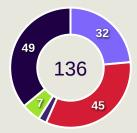
Saudi Arabia



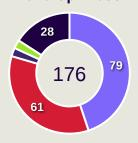
Movement Types by Phase

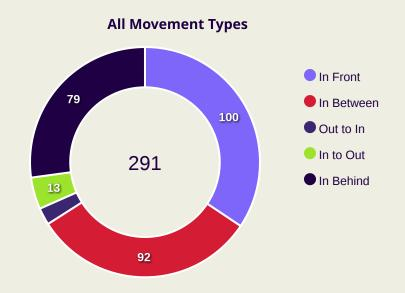


Progression Phase



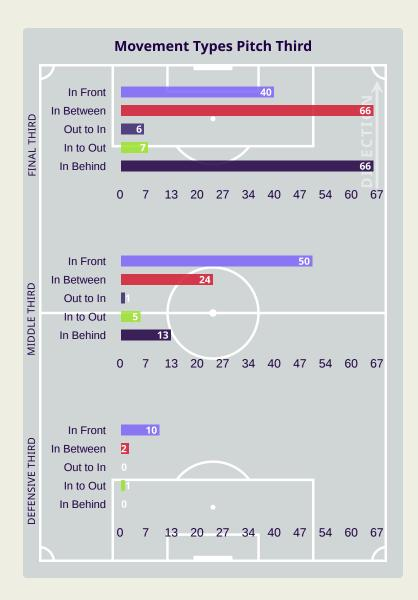
Build Up Phase





Top Ranked Players

| Туре | Player | Movements |
|------------|--------------------|-----------|
| In Front | 10 SALEM ALDAWSARI | 21 |
| In Between | 23 MOHAMED KANNO | 23 |
| Out to In | 10 SALEM ALDAWSARI | 3 |
| In to Out | 10 SALEM ALDAWSARI | 6 |
| In Behind | 12 SAUD ABDULHAMID | 18 |



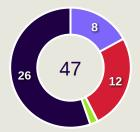
Movement to Receive



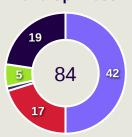
Movement Types by Phase

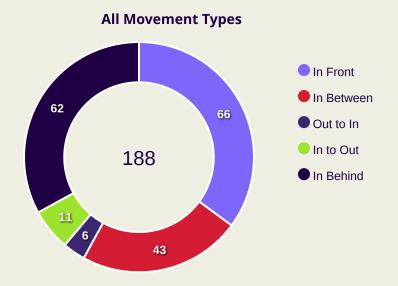


Progression Phase



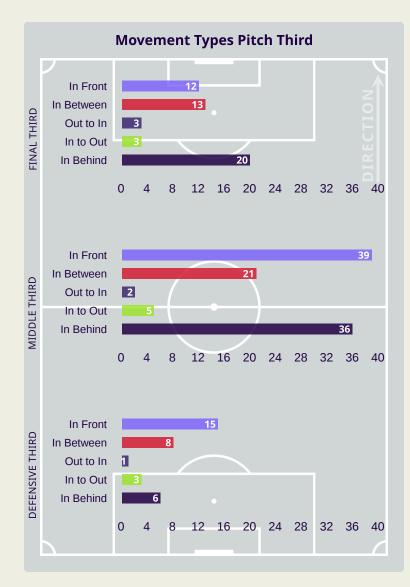
Build Up Phase





Top Ranked Players

| Туре | Player | Movements |
|------------|-----------------------|-----------|
| In Front | 23 AL SAADI Harib | 19 |
| In Between | 20 AL YAHYAEI Salaah | 11 |
| Out to In | 11 AL GHASSANI Muhsen | 2 |
| In to Out | 20 AL YAHYAEI Salaah | 7 |
| In Behind | 11 AL GHASSANI Muhsen | 22 |





OUT OF POSSESSION





Saudi Arabia v Oman

Defensive Actions

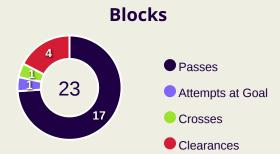




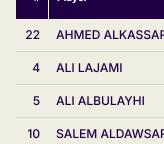




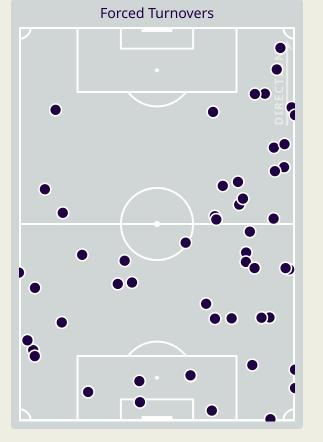


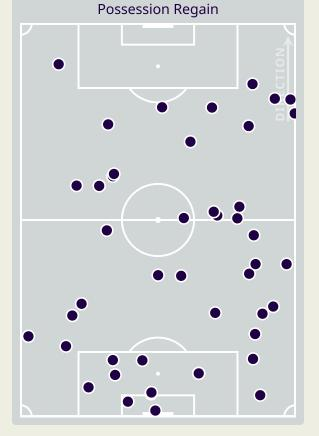


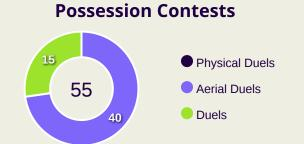




Saudi Arabia







Most Possession Regains HASSAN ALTAMBAKTI RIGHT BACK

| # | Player | Total Possession Regains |
|----|---------------------|--------------------------------|
| 22 | AHMED ALKASSAR | 8 |
| 4 | ALI LAJAMI | 8 |
| 5 | ALI ALBULAYHI | 4 |
| 10 | SALEM ALDAWSARI | 3 |
| 11 | SALEH ALSHEHRI | 1 |
| 12 | SAUD ABDULHAMID | 2 |
| 15 | ABDULLAH ALKHAIBARI | 3 |
| 16 | SAMI ALNAJI | |
| 17 | HASSAN ALTAMBAKTI | 12 |
| 23 | MOHAMED KANNO | 1 |
| 24 | NASSER ALDAWSARI | 3 |
| 7 | MUKHTAR ALI | 1 |
| 9 | FERAS ALBRIKAN | 1 |
| 18 | ABDULRAHMAN GHAREEB | |
| 20 | ABDULLAH RADIF | 1 |
| 26 | FAISAL ALGHAMDI | 1 |

Defensive Actions





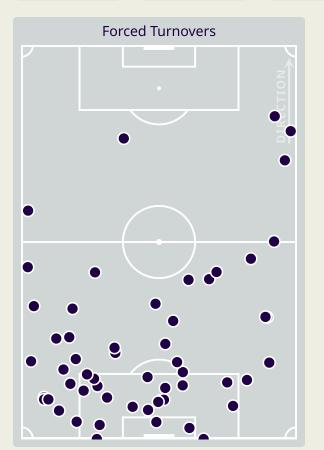


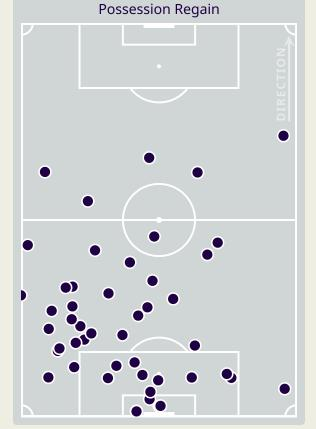


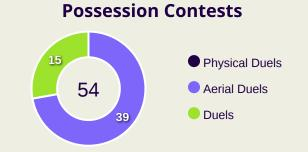












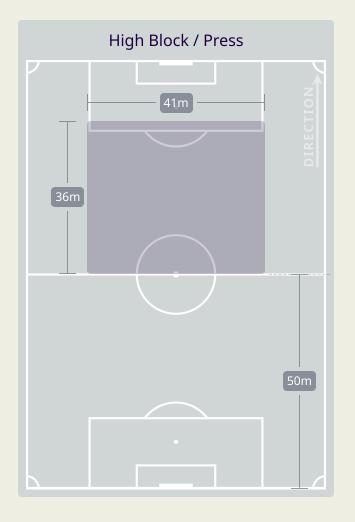


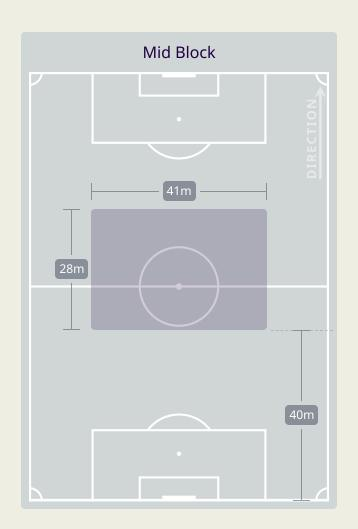
| # | Player | Total Possession Regains |
|----|--------------------------|--------------------------------|
| 1 | AL MUKHAINI Ibrahim | 6 |
| 4 | AL ALAWI Arshad | 2 |
| 6 | AL KHAMISI Ahmed | 11 |
| 7 | AL SABHI Issam | 1 |
| 10 | AL YAHMADI Jameel | 4 |
| 11 | AL GHASSANI Muhsen | 1 |
| 12 | FAWAZ Abdullah | 7 |
| 14 | AL KAABI Ahmed | 5 |
| 16 | AL BRAIKI Khalid | 4 |
| 20 | AL YAHYAEI Salaah | 3 |
| 23 | AL SAADI Harib | 4 |
| 3 | DURBIN Fahmi | |
| 13 | SALEH Mataz | |
| 17 | AL BUSAIDI Ali | |
| 24 | AL BALUSHI Tameem | 1 |
| 26 | AL MUSHAIFRI Abdulrahman | |

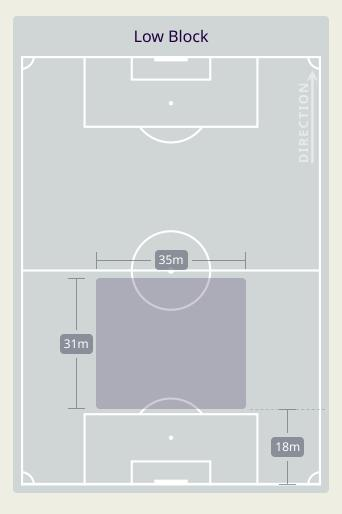
Defensive Line Height & Team Length





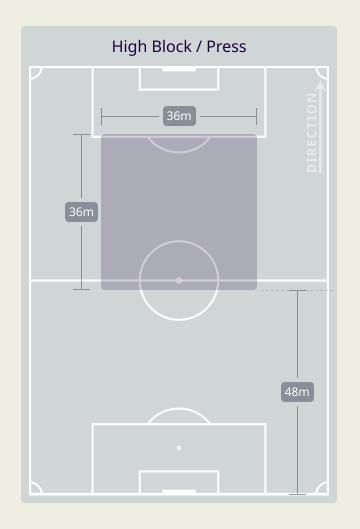




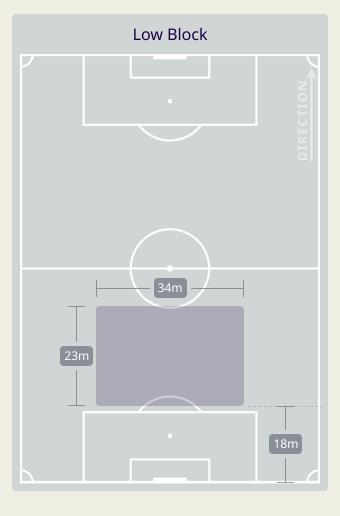


Defensive Line Height & Team Length









Defensive Pressure



Saudi Arabia





| 189 | 189 Total Pressures | |
|-------|----------------------------|--------|
| 48 | Direct Pressures | 58 |
| 1.65s | Avg Pressure Duration | 1.37s |
| 53 | Forced Turnovers | 55 |
| 8.75s | Ball Recovery Time | 15.06s |
| 71 | Pushing on into Pressing | 92 |
| 173 | Pushing on | 197 |
| 22 | Pressing Direction Inside | 36 |
| 103 | Pressing Direction Outside | 162 |
| | | |

Most Direct Pressures

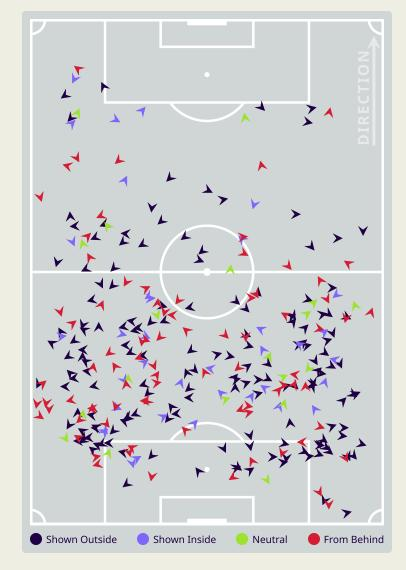
11

HASSAN ALTAMBAKTI
RIGHT BACK

Most Direct Pressures

1 1

AL GHASSANI Muhsen
CENTRE FORWARD LEFT





GOALKEEPING



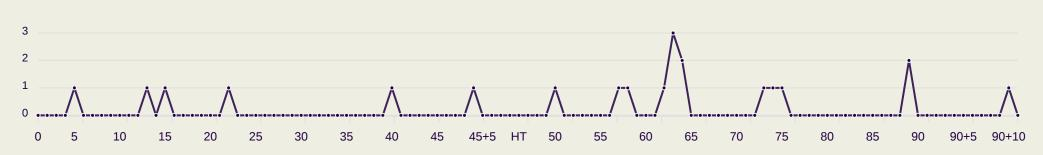


Saudi Arabia v Oman

Goalkeeping Involvement



Saudi Arabia GK Involvement Timeline





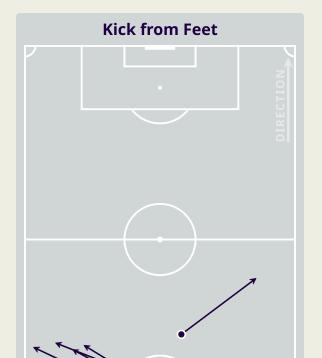


Oman GK Involvement Timeline

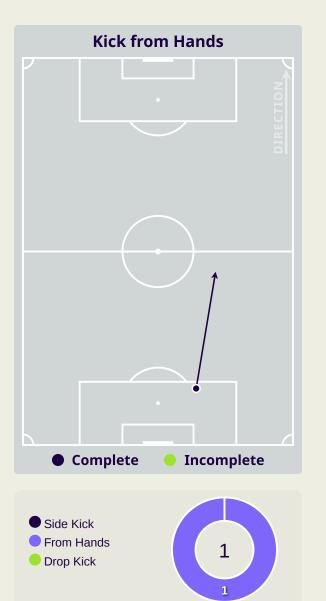


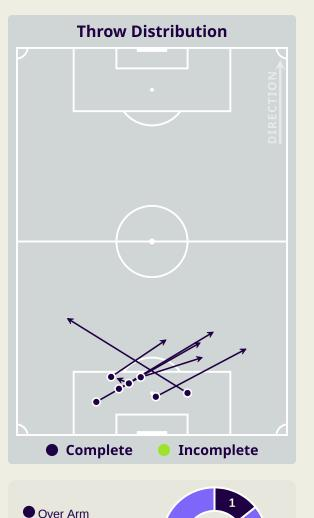


Goalkeeping Distribution









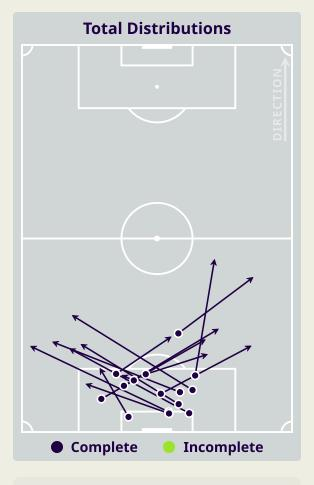
Under Arm

Side Arm

Chest



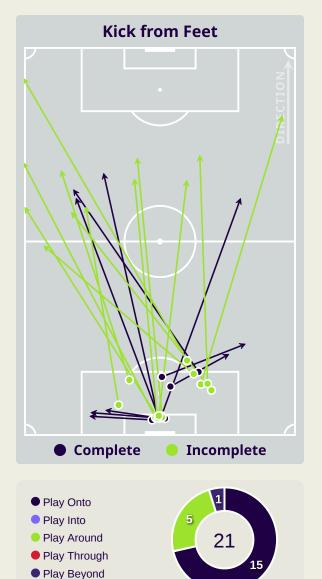




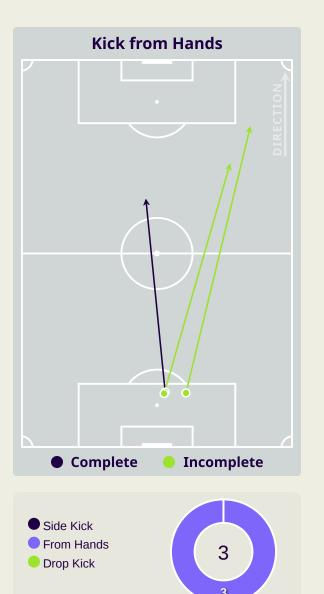


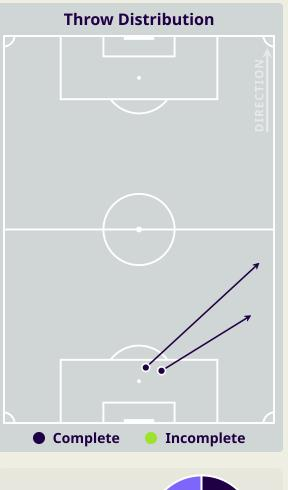
Goalkeeping Distribution

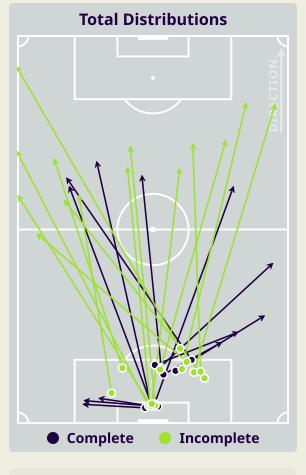




Other







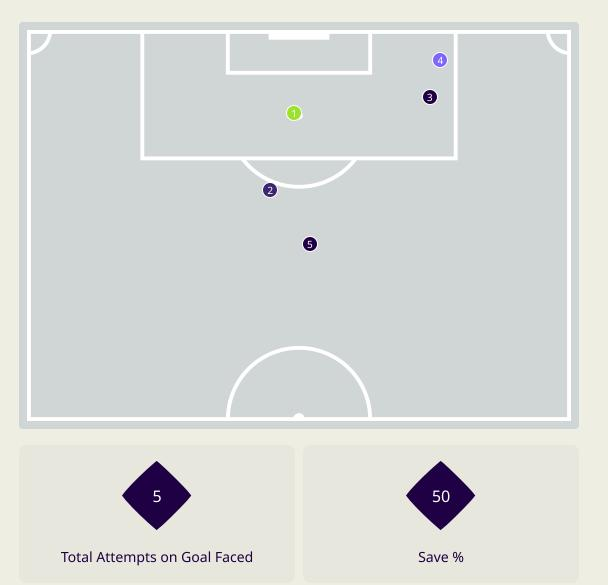


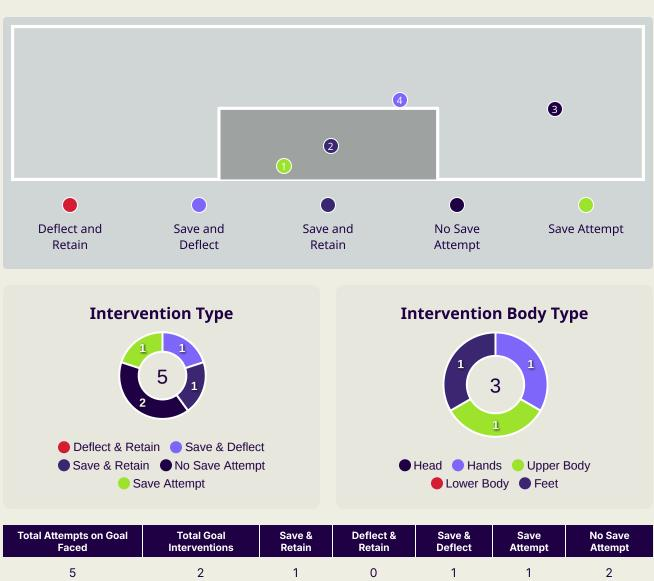


Goal Prevention

Saudi Arabia

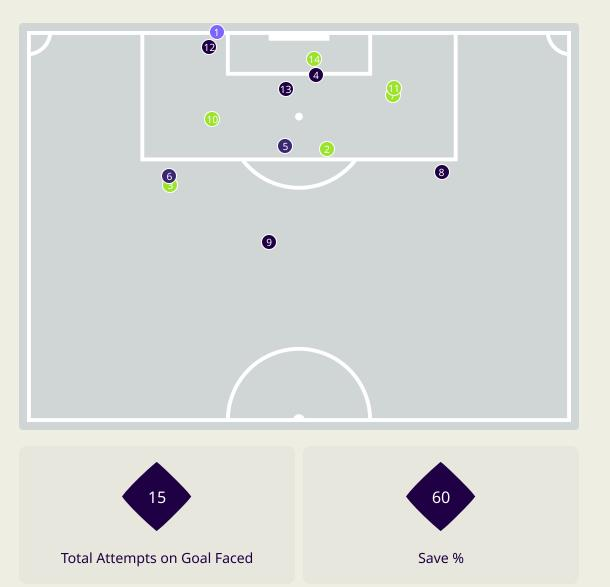


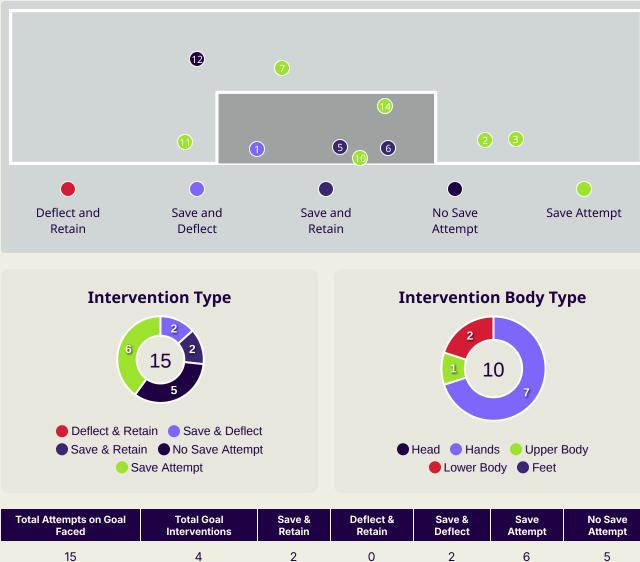




Goal Prevention






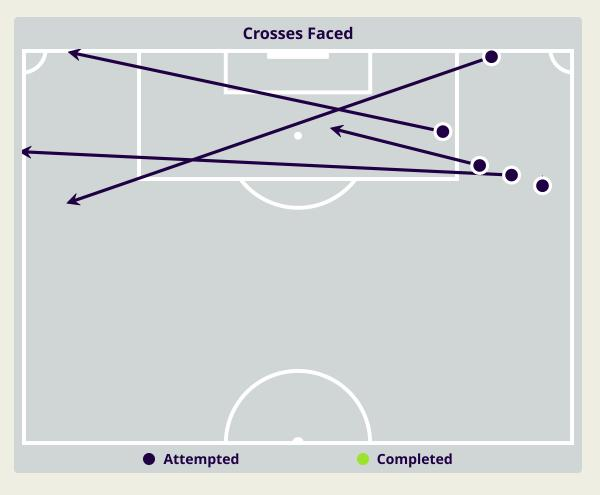


Aerial Control

Saudi Arabia








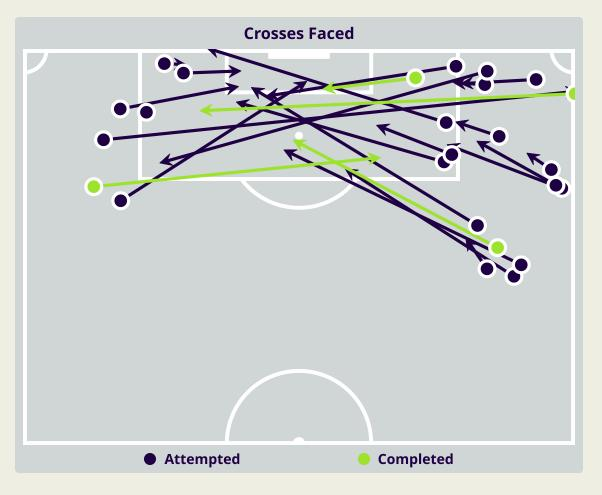
Delivery Types Faced

| Total | In Swing | Out Swing | Driven | Lofted | Cutback | Push |
|-------|----------|-----------|--------|--------|---------|------|
| 5 | 1 | 2 | | | | 2 |

Aerial Control







Delivery Types Faced

| Total | In Swing | Out Swing | Driven | Lofted | Cutback | Push |
|-------|----------|-----------|--------|--------|---------|------|
| 32 | 3 | 10 | 2 | 9 | | 8 |



SET PLAYS





Set Plays



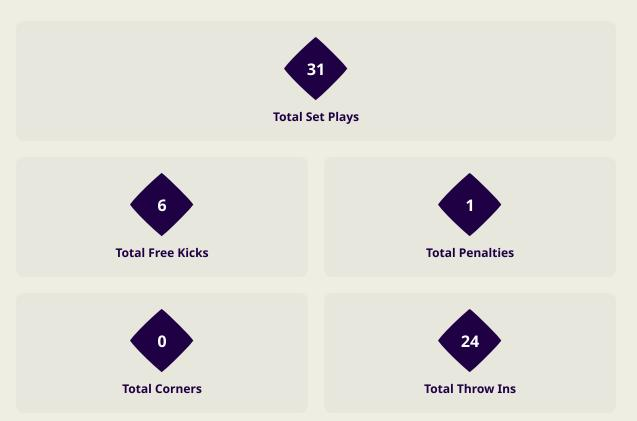
| Free Kicks | |
|---------------------|-------|
| Туре | Total |
| Direct | 9 |
| Direct (on target) | |
| Direct (off target) | |
| Indirect | 1 |



| Corners | | | | | | | | | | | | |
|----------------------|----------------|--------------------|-------|--|--|--|--|--|--|--|--|--|
| Delivery Type | From Left Side | From Right Side | Total | | | | | | | | | |
| Direct to Area | 3 | 2 | 5 | | | | | | | | | |
| Short | 1 | | 1 | | | | | | | | | |
| Edge of Penalty Area | | | | | | | | | | | | |

| Corners | | | | | | | | | |
|----------------|-------|--|--|--|--|--|--|--|--|
| Delivery Style | Total | | | | | | | | |
| Inswing | 3 | | | | | | | | |
| Outswing | 1 | | | | | | | | |
| Driven | | | | | | | | | |

Set Plays



| Free Kicks | | | | | | | | | |
|---------------------|-------|--|--|--|--|--|--|--|--|
| Туре | Total | | | | | | | | |
| Direct | 3 | | | | | | | | |
| Direct (on target) | | | | | | | | | |
| Direct (off target) | | | | | | | | | |
| Indirect | 3 | | | | | | | | |



| Corners | | | | | | | | | | | | |
|----------------------|----------------|--------------------|-------|--|--|--|--|--|--|--|--|--|
| Delivery Type | From Left Side | From Right Side | Total | | | | | | | | | |
| Direct to Area | 0 | 0 | 0 | | | | | | | | | |
| Short | | | | | | | | | | | | |
| Edge of Penalty Area | | | | | | | | | | | | |

| Corners | | | | | | | | |
|----------------|-------|--|--|--|--|--|--|--|
| Delivery Style | Total | | | | | | | |
| Inswing | | | | | | | | |
| Outswing | | | | | | | | |
| Driven | | | | | | | | |



INDIVIDUAL DATA IN POSSESSION





In Possession - Distributions



| # | Player | Passes Attempted | Passes Completed | Pass Completion % | Switches of Play | Crosses Attempted | Crosses Completed | Line Breaks Attempted | Line Breaks Completed | Line Break Completion % | Ball Progressions | Take Ons | Step Ins | Attempts at Goal | Goals |
|----|---------------------|---------------------|---------------------|-------------------------|---------------------|----------------------|----------------------|--------------------------|--------------------------|-------------------------------|----------------------|----------|----------|---------------------|-------|
| 22 | AHMED ALKASSAR | 15 | 15 | 100% | 1 | 0 | 0 | 3 | 3 | 100% | 0 | 0 | 0 | 0 | 0 |
| 4 | ALI LAJAMI | 62 | 60 | 97% | 1 | | | 10 | 9 | 90% | 1 | | 1 | 1 | |
| 5 | ALI ALBULAYHI | 72 | 67 | 93% | | | | 32 | 30 | 93% | 10 | | 10 | 1 | 1 |
| 10 | SALEM ALDAWSARI | 48 | 38 | 79% | 1 | | | 10 | 10 | 100% | | | | 1 | |
| 11 | SALEH ALSHEHRI | 12 | 9 | 75% | 1 | | | 3 | 2 | 66% | 1 | 1 | | 3 | |
| 12 | SAUD ABDULHAMID | 79 | 71 | 90% | 1 | 12 | 2 | 5 | 2 | 40% | 2 | 2 | | 1 | |
| 15 | ABDULLAH ALKHAIBARI | 62 | 54 | 87% | | | | 13 | 12 | 92% | | | | 1 | |
| 16 | SAMI ALNAJI | 37 | 30 | 81% | | 4 | | 5 | 3 | 60% | | | | 1 | |
| 17 | HASSAN ALTAMBAKTI | 81 | 77 | 95% | 1 | 3 | 1 | 22 | 18 | 81% | 3 | | 3 | | |
| 23 | MOHAMED KANNO | 80 | 69 | 86% | 2 | | | 21 | 16 | 76% | 2 | 1 | 1 | 2 | |
| 24 | NASSER ALDAWSARI | 48 | 40 | 83% | | 8 | 1 | 11 | 4 | 36% | 2 | | 2 | 1 | |
| 7 | MUKHTAR ALI | 29 | 27 | 93% | | | | 9 | 7 | 77% | 1 | | 1 | | |
| 9 | FERAS ALBRIKAN | 5 | 2 | 40% | | | | 1 | 1 | 100% | | | | | |
| 18 | ABDULRAHMAN GHAREEB | 16 | 15 | 94% | | 3 | 1 | 7 | 7 | 100% | 2 | 1 | 1 | 2 | 1 |
| 20 | ABDULLAH RADIF | 5 | 3 | 60% | | 1 | | 3 | 1 | 33% | 2 | | 2 | | |
| 26 | FAISAL ALGHAMDI | 17 | 15 | 88% | | 1 | | 6 | 5 | 83% | 3 | 2 | 1 | | |

In Possession - Offers & Receptions





| | | | Offer movement types | | | | | | | | | | | |
|------------------------|--------------|----------|----------------------|-----------|-----------|-----------|-------------|-----------------|--|--|--|--|--|--|
| # Player | Total Offers | In Front | In Between | Out to In | In to Out | In Behind | No Movement | Offers Received | | | | | | |
| 22 AHMED ALKASSAR | 1 | | | | | | 1 | 1 | | | | | | |
| 4 ALI LAJAMI | 17 | 3 | | | | | 14 | 6 | | | | | | |
| 5 ALI ALBULAYHI | 15 | 5 | | | | | 10 | 10 | | | | | | |
| 10 SALEM ALDAWSARI | 68 | 21 | 19 | 3 | 6 | 12 | 7 | 26 | | | | | | |
| 11 SALEH ALSHEHRI | 21 | | 12 | | 1 | 8 | | 7 | | | | | | |
| 12 SAUD ABDULHAMID | 21 | 2 | | | | 18 | 1 | 11 | | | | | | |
| 15 ABDULLAH ALKHAIBARI | 35 | 19 | 5 | | 1 | | 10 | 17 | | | | | | |
| 16 SAMI ALNAJI | 30 | 4 | 14 | | 3 | 8 | 1 | 12 | | | | | | |
| 17 HASSAN ALTAMBAKTI | 10 | 4 | | | | | 6 | 4 | | | | | | |
| 23 MOHAMED KANNO | 49 | 17 | 23 | 1 | | 3 | 5 | 14 | | | | | | |
| 24 NASSER ALDAWSARI | 37 | 3 | 1 | 2 | | 12 | 19 | 14 | | | | | | |
| 7 MUKHTAR ALI | 9 | 6 | 1 | | | | 2 | 6 | | | | | | |
| 9 FERAS ALBRIKAN | 11 | | 4 | | | 6 | 1 | 1 | | | | | | |
| 18 ABDULRAHMAN GHAREEE | 3 22 | 12 | 4 | 1 | 2 | | 3 | 15 | | | | | | |
| 20 ABDULLAH RADIF | 17 | | 8 | | | 9 | | 2 | | | | | | |
| 26 FAISAL ALGHAMDI | 8 | 4 | 1 | | | 3 | | 3 | | | | | | |

In Possession - Distributions



| # | Player | Passes Attempted | Passes Completed | Pass Completion % | Switches of Play | Crosses Attempted | Crosses Completed | Line Breaks Attempted | Line Breaks Completed | Line Break Completion % | Ball Progressions | Take Ons | Step Ins | Attempts at Goal | Goals |
|----|--------------------------|---------------------|---------------------|-------------------------|---------------------|----------------------|----------------------|--------------------------|--------------------------|-------------------------------|----------------------|----------|----------|---------------------|-------|
| 1 | AL MUKHAINI Ibrahim | 26 | 12 | 46% | 2 | 0 | 0 | 17 | 6 | 35% | 0 | 0 | 0 | 0 | 0 |
| 4 | AL ALAWI Arshad | 48 | 35 | 73% | 1 | | | 23 | 13 | 56% | | | | | |
| 6 | AL KHAMISI Ahmed | 43 | 38 | 88% | 2 | | | 12 | 9 | 75% | 1 | | 1 | | |
| 7 | AL SABHI Issam | 5 | 4 | 80% | | 1 | | | | | | | | | |
| 10 | AL YAHMADI Jameel | 33 | 30 | 91% | 2 | 3 | | 9 | 7 | 77% | 2 | 2 | | | |
| 11 | AL GHASSANI Muhsen | 8 | 5 | 62% | | | | | | | | | | | |
| 12 | FAWAZ Abdullah | 32 | 29 | 91% | | | | 5 | 4 | 80% | | | | | |
| 14 | AL KAABI Ahmed | 59 | 50 | 85% | | | | 21 | 17 | 80% | 1 | 1 | | | |
| 16 | AL BRAIKI Khalid | 22 | 19 | 86% | 1 | | | 4 | 1 | 25% | | | | | |
| 20 | AL YAHYAEI Salaah | 26 | 18 | 69% | | 1 | | 9 | 6 | 66% | 6 | 2 | 4 | 3 | 1 |
| 23 | AL SAADI Harib | 37 | 31 | 84% | | | | 9 | 5 | 55% | | | | 1 | |
| 3 | DURBIN Fahmi | 2 | 1 | 50% | | | | 2 | 1 | 50% | | | | | |
| 13 | SALEH Mataz | 13 | 11 | 85% | 1 | | | 3 | 3 | 100% | | | | 1 | |
| 17 | AL BUSAIDI Ali | 3 | 1 | 33% | | | | | | | | | | | |
| 24 | AL BALUSHI Tameem | 4 | 4 | 100% | | | | 1 | 1 | 100% | | | | | |
| 26 | AL MUSHAIFRI Abdulrahman | 3 | 3 | 100% | | | | | | | | | | | |

In Possession - Offers & Receptions



| | | | | Offer move | ement types | | | |
|-----------------------------|--------------|----------|------------|------------|-------------|-----------|-------------|-----------------|
| # Player | Total Offers | In Front | In Between | Out to In | In to Out | In Behind | No Movement | Offers Received |
| 1 AL MUKHAINI Ibrahim | | | | | | | | |
| 4 AL ALAWI Arshad | 7 | 5 | | | | 1 | 1 | 3 |
| 6 AL KHAMISI Ahmed | 17 | | | | | | 17 | 6 |
| 7 AL SABHI Issam | 6 | | 1 | | | 5 | | 3 |
| 10 AL YAHMADI Jameel | 24 | 6 | 1 | | 1 | 15 | 1 | 8 |
| 11 AL GHASSANI Muhsen | 36 | | 9 | 2 | | 22 | 3 | 7 |
| 12 FAWAZ Abdullah | 39 | 13 | 9 | | 3 | 3 | 11 | 16 |
| 14 AL KAABI Ahmed | 9 | 6 | | | | 1 | 2 | 2 |
| 16 AL BRAIKI Khalid | | | | | | | | |
| 20 AL YAHYAEI Salaah | 58 | 13 | 11 | 1 | 7 | 8 | 18 | 20 |
| 23 AL SAADI Harib | 26 | 19 | 6 | 1 | | | | 7 |
| 3 DURBIN Fahmi | | | | | | | | |
| 13 SALEH Mataz | 8 | 3 | 3 | 1 | | | 1 | 3 |
| 17 AL BUSAIDI Ali | 2 | | | | | 2 | | |
| 24 AL BALUSHI Tameem | 6 | 1 | 2 | 1 | | 1 | 1 | 1 |
| 26 AL MUSHAIFRI Abdulrahman | 7 | | 1 | | | 4 | 2 | 1 |



INDIVIDUAL DATA OUT OF POSSESSION





Out of Possession



| # | Player | Tackles Made / Won | Blocks | Interceptions | Pressing Direct | Pressing Indirect | Duels Won - Aerial | Duels Won - Physical | Possession Contests won | Clearances | Loose Ball Receptions | Pushing On | Pushing On into Pressing | Possession Regains | Possession Interrupted |
|----|---------------------|-----------------------|--------|---------------|--------------------|----------------------|-----------------------|-------------------------|-------------------------------|------------|--------------------------|------------|--------------------------|-----------------------|---------------------------|
| 22 | AHMED ALKASSAR | 0 / 0 | 0 | 0 | 0 | 0 | 0 | 0 | 0 | 0 | 3 | 0 | 0 | 8 | 0 |
| 4 | ALI LAJAMI | 2/0 | 3 | 2 | 1 | 3 | 4 | | 6 | 6 | 6 | 1 | | 8 | 9 |
| 5 | ALI ALBULAYHI | 3 / 1 | 1 | 2 | 2 | 2 | 3 | | 4 | | 5 | 6 | 2 | 4 | |
| 10 | SALEM ALDAWSARI | | 3 | 1 | | 25 | | | 1 | | 7 | 25 | 16 | 3 | 3 |
| 11 | SALEH ALSHEHRI | | 3 | | 1 | 17 | 5 | | 5 | | 1 | 8 | 3 | 1 | 2 |
| 12 | SAUD ABDULHAMID | 1/0 | 2 | 1 | 4 | 12 | | | 1 | 2 | 10 | 20 | 7 | 2 | 1 |
| 15 | ABDULLAH ALKHAIBARI | 6 / 1 | 3 | | 6 | 12 | 1 | | 3 | | 4 | 26 | 5 | 3 | 2 |
| 16 | SAMI ALNAJI | 1/0 | | | 9 | 19 | 1 | | 1 | | 4 | 12 | 7 | | 1 |
| 17 | HASSAN ALTAMBAKTI | 9 / 1 | 1 | | 11 | 3 | 2 | | 3 | 4 | 11 | 7 | 5 | 12 | 2 |
| 23 | MOHAMED KANNO | 4 / 0 | 1 | | 3 | 23 | | | | | 12 | 30 | 12 | 1 | 1 |
| 24 | NASSER ALDAWSARI | 6 / 0 | 3 | | 4 | 12 | 1 | | 1 | | 5 | 22 | 9 | 3 | 3 |
| 7 | MUKHTAR ALI | 1/0 | | | 2 | 2 | 1 | | 1 | | 3 | 2 | | 1 | 1 |
| 9 | FERAS ALBRIKAN | | 1 | | 1 | 4 | 3 | | 3 | | 2 | 4 | 2 | 1 | |
| 18 | ABDULRAHMAN GHAREEB | | 1 | | | 3 | | | | | 1 | 2 | 1 | | |
| 20 | ABDULLAH RADIF | 1/1 | 1 | | 3 | 2 | 1 | | 1 | | | 4 | 2 | 1 | 1 |
| 26 | FAISAL ALGHAMDI | | | 1 | 1 | 2 | 2 | | 3 | | 1 | 4 | | 1 | |

Out of Possession



| # | Player | Tackles Made / Won | Blocks | Interceptions | Pressing Direct | Pressing Indirect | Duels Won - Aerial | Duels Won - Physical | Possession Contests won | Clearances | Loose Ball Receptions | Pushing On | Pushing On into Pressing | Possession Regains | Possession Interrupted |
|----|--------------------------|-----------------------|--------|---------------|--------------------|----------------------|-----------------------|-------------------------|-------------------------------|------------|--------------------------|------------|--------------------------|-----------------------|---------------------------|
| 1 | AL MUKHAINI Ibrahim | 0 / 0 | 0 | 0 | 0 | 0 | 0 | 0 | 0 | 0 | 0 | 0 | 0 | 6 | 0 |
| 4 | AL ALAWI Arshad | 2 / 0 | | | 1 | 17 | 2 | | 3 | 7 | 4 | 10 | 7 | 2 | 4 |
| 6 | AL KHAMISI Ahmed | 2 / 0 | 10 | 1 | 4 | 5 | | | | 9 | 5 | 13 | 3 | 11 | 8 |
| 7 | AL SABHI Issam | 2 / 0 | 1 | 1 | 4 | 12 | 1 | | 1 | 1 | 1 | 8 | 4 | 1 | 2 |
| 10 | AL YAHMADI Jameel | 4 / 1 | 3 | | 6 | 26 | | | 2 | 1 | 9 | 13 | 6 | 4 | 2 |
| 11 | AL GHASSANI Muhsen | 4 / 0 | 1 | | 11 | 39 | 4 | | 4 | | 2 | 14 | 8 | 1 | 1 |
| 12 | FAWAZ Abdullah | 4 / 1 | 5 | 3 | 6 | 29 | | | | | 6 | 27 | 14 | 7 | 2 |
| 14 | AL KAABI Ahmed | 3/0 | 4 | 1 | 5 | 5 | | | | 7 | 5 | 20 | 6 | 5 | 7 |
| 16 | AL BRAIKI Khalid | 3/0 | 3 | | 2 | 5 | 1 | | 2 | 7 | 1 | 7 | | 4 | 6 |
| 20 | AL YAHYAEI Salaah | 2 / 1 | 1 | 1 | 6 | 25 | | | | | 6 | 13 | 11 | 3 | |
| 23 | AL SAADI Harib | 7 / 1 | | | 8 | 28 | 1 | | 2 | 3 | 12 | 43 | 18 | 4 | 3 |
| 3 | DURBIN Fahmi | | 1 | | | | | | | 2 | | 2 | | | 2 |
| 13 | SALEH Mataz | 1/0 | 4 | | 1 | 19 | | | | 2 | 1 | 16 | 8 | | 4 |
| 17 | AL BUSAIDI Ali | | | | | 9 | | | | 1 | | 3 | 3 | | |
| 24 | AL BALUSHI Tameem | | 1 | | | 10 | 1 | | 1 | | 1 | 5 | 3 | 1 | |
| 26 | AL MUSHAIFRI Abdulrahman | 3/0 | | | 4 | 13 | 4 | | 5 | | 1 | 3 | 1 | | 1 |



INDIVIDUAL DATA PHYSICAL





Physical Data



| # | Player | Total Distance (m) | Zone 1: 0-7 km/h (m) | Zone 2: 7-15 km/h (m) | Zone 3: 15-20 km/h (m) | Zone 4: 20-25 km/h (m) | Zone 5: 25+ km/h (m) | High Speed Runs (Zone 4) | Sprints (Zone 5) | Top Speed (km/h) |
|----|---------------------|-----------------------|-------------------------|--------------------------|---------------------------|---------------------------|-------------------------|-----------------------------|---------------------|---------------------|
| 22 | AHMED ALKASSAR | 4495.7 | 3706.6 | 724.8 | 64.4 | | | | | 19.3 |
| 4 | ALI LAJAMI | 10472.4 | 4723.5 | 4084.5 | 969.6 | 498.6 | 196.4 | 54.0 | 14.0 | 32.4 |
| 5 | ALI ALBULAYHI | 11989.1 | 4900.7 | 4923.1 | 1315.2 | 655.3 | 194.7 | 66.0 | 13.0 | 32.9 |
| 10 | SALEM ALDAWSARI | 11025.3 | 3639.9 | 4180.7 | 2204.0 | 833.8 | 166.8 | 103.0 | 10.0 | 33.5 |
| 11 | SALEH ALSHEHRI | 9184.4 | 3161.0 | 4380.7 | 1330.5 | 308.8 | 3.5 | 34.0 | 1.0 | 25.5 |
| 12 | SAUD ABDULHAMID | 11977.9 | 4162.6 | 4930.6 | 1595.2 | 817.3 | 472.2 | 119.0 | 34.0 | 32.3 |
| 15 | ABDULLAH ALKHAIBARI | 10573.1 | 3010.5 | 4662.3 | 2297.9 | 538.6 | 63.9 | 56.0 | 5.0 | 29.0 |
| 16 | SAMI ALNAJI | 9507.6 | 2213.7 | 4807.8 | 1679.7 | 616.9 | 189.6 | 79.0 | 15.0 | 31.0 |
| 17 | HASSAN ALTAMBAKTI | 11037.5 | 4228.0 | 4491.0 | 1365.0 | 685.8 | 267.8 | 87.0 | 17.0 | 35.1 |
| 23 | MOHAMED KANNO | 10321.2 | 3682.0 | 4049.9 | 1674.1 | 671.8 | 243.4 | 82.0 | 18.0 | 35.9 |
| 24 | NASSER ALDAWSARI | 13208.9 | 4011.5 | 5152.5 | 2657.0 | 1068.6 | 319.3 | 104.0 | 23.0 | 28.7 |
| 7 | MUKHTAR ALI | 3078.5 | 962.3 | 1314.8 | 609.9 | 180.6 | 10.9 | 22.0 | 1.0 | 26.3 |
| 9 | FERAS ALBRIKAN | 1918.6 | 828.8 | 723.2 | 169.9 | 125.1 | 71.5 | 19.0 | 6.0 | 30.6 |
| 18 | ABDULRAHMAN GHAREEB | 2948.2 | 942.4 | 1281.2 | 486.8 | 201.6 | 36.2 | 28.0 | 4.0 | 27.2 |
| 20 | ABDULLAH RADIF | 4610.9 | 1733.7 | 1867.0 | 657.5 | 217.7 | 135.0 | 34.0 | 14.0 | 33.1 |
| 26 | FAISAL ALGHAMDI | 2377.5 | 801.0 | 978.5 | 442.0 | 125.8 | 30.3 | 20.0 | 4.0 | 30.4 |

Physical Data



| # | Player | Total Distance (m) | Zone 1: 0-7 km/h (m) | Zone 2: 7-15 km/h (m) | Zone 3: 15-20 km/h (m) | Zone 4: 20-25 km/h (m) | Zone 5: 25+ km/h (m) | High Speed Runs (Zone 4) | Sprints (Zone 5) | Top Speed (km/h) |
|----|--------------------------|-----------------------|-------------------------|--------------------------|---------------------------|---------------------------|-------------------------|-----------------------------|---------------------|---------------------|
| 1 | AL MUKHAINI Ibrahim | 4549.7 | 3950.4 | 539.6 | 44.5 | 15.3 | | | | 23.9 |
| 4 | AL ALAWI Arshad | 11627.7 | 4046.8 | 5732.7 | 1381.4 | 418.0 | 48.9 | 49.0 | 4.0 | 29.1 |
| 6 | AL KHAMISI Ahmed | 10779.9 | 3923.3 | 5676.6 | 948.7 | 205.1 | 26.2 | 28.0 | 4.0 | 28.1 |
| 7 | AL SABHI Issam | 5633.9 | 1864.8 | 2346.6 | 748.8 | 474.0 | 199.6 | 56.0 | 14.0 | 33.1 |
| 10 | AL YAHMADI Jameel | 12487.8 | 4207.9 | 4804.5 | 2129.2 | 911.0 | 435.3 | 121.0 | 29.0 | 32.8 |
| 11 | AL GHASSANI Muhsen | 9841.8 | 3406.7 | 3870.9 | 1388.8 | 625.0 | 550.4 | 94.0 | 31.0 | 35.1 |
| 12 | FAWAZ Abdullah | 9505.1 | 3009.4 | 3941.9 | 1808.7 | 623.0 | 122.1 | 74.0 | 12.0 | 29.7 |
| 14 | AL KAABI Ahmed | 10964.1 | 3897.7 | 5448.7 | 1235.0 | 295.6 | 87.0 | 55.0 | 10.0 | 30.8 |
| 16 | AL BRAIKI Khalid | 11635.9 | 4234.7 | 5810.5 | 1228.2 | 318.7 | 43.8 | 52.0 | 6.0 | 28.1 |
| 20 | AL YAHYAEI Salaah | 11314.3 | 3066.1 | 5543.1 | 2045.2 | 462.4 | 197.4 | 48.0 | 10.0 | 31.8 |
| 23 | AL SAADI Harib | 12294.6 | 4003.3 | 5707.2 | 2218.6 | 332.5 | 33.0 | 47.0 | 4.0 | 27.7 |
| 3 | DURBIN Fahmi | 2050.3 | 962.9 | 891.1 | 127.2 | 57.6 | 11.5 | 6.0 | 1.0 | 28.3 |
| 13 | SALEH Mataz | 6475.7 | 2063.4 | 3005.0 | 982.0 | 343.1 | 82.2 | 45.0 | 6.0 | 29.5 |
| 17 | AL BUSAIDI Ali | 2095.8 | 570.6 | 902.0 | 388.4 | 190.1 | 44.6 | 22.0 | 5.0 | 30.4 |
| 24 | AL BALUSHI Tameem | 1380.7 | 289.3 | 673.9 | 264.1 | 101.9 | 51.6 | 11.0 | 4.0 | 28.0 |
| 26 | AL MUSHAIFRI Abdulrahman | 3133.7 | 1085.4 | 1284.5 | 470.9 | 181.5 | 111.4 | 27.0 | 8.0 | 30.1 |

