





Iraq 2 - 1 Japan

Group D - Match 18 19 January 2024 14:30 Kick Off Education City Stadium



Match Summary - Teams



Iraq

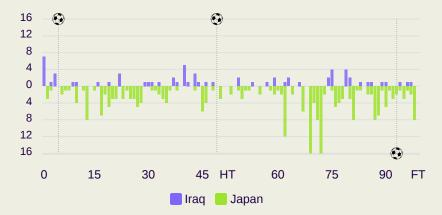
SUBSTITUTES

- 1 GK FAHAD TALIB
- 22 GK AHMED BASIL
- O 6 DF ALI ADNAN 🚹 66'
- 9 FW ALI AL HAMADI
- 10 FW MOHANAD ALI ↑ 45¹
- 11 MF ZIDANE IQBAL
- 13 MF BASHAR RESAN
- 14 DF AKAM HASHIM
- 15 DF ALLAN MOHIDEEN
- 19 MF DANILO AL SAED
- 20 MF OSAMAH JABBAR 62'
- 21 MF AHMED ALLEE
- 23 DF MERCHAS DOSKI 1 45'
- 24 DF ZAID TAHSEEN 1 78'
- 26 MF MONTADER MADJED





Distribution in the Final Third



Japan

STARTING

```
SUZUKI Zion
                        GK 23
      SUGAWARA Yukinari
↓ 45' TANIGUCHI Shogo
           ITAKURA Kou
       MORITA Hidemasa
                        MF 5
        (C) ENDO Wataru
                        MF 6
⊕ 90+3'
       MINAMINO Takumi
                        MF 8
                                (2)
 ▼ 74' 37' ITO Junya
                        MF 14
  4 61'
          ASANO Takuma
                        FW 18
   4 61'
          KUBO Takefusa
                        MF 20
```

ITO Hiroki

SUBSTITUTES

DF 21

MAEKAWA Daiya	GK	1	
NOZAWA Taishi	GK	12	8
MITOMA Kaoru	MF	7	(2)
↑ 61' UEDA Ayase	FW	9	(2)
↑ 61' DOAN Ritsu	MF	10	(2)
HOSOYA Mao	FW	11	8
NAKAMURA Keito	MF	13	0
MACHIDA Koki	DF	15	0
MAIKUMA Seiya	DF	16	(2)
↑ 74' HATATE Reo	MF	17	(2)
NAKAYAMA Yuta	DF	19	(2)
TOMIYASU Takehiro	DF	22	8
WATANABE Tsuyoshi	DF	24	8
74' MAEDA Daizen	FW	25	(2)
SANO Kaishu	MF	26	(2)

1 45'

Match Summary - Key Statistics









Possession

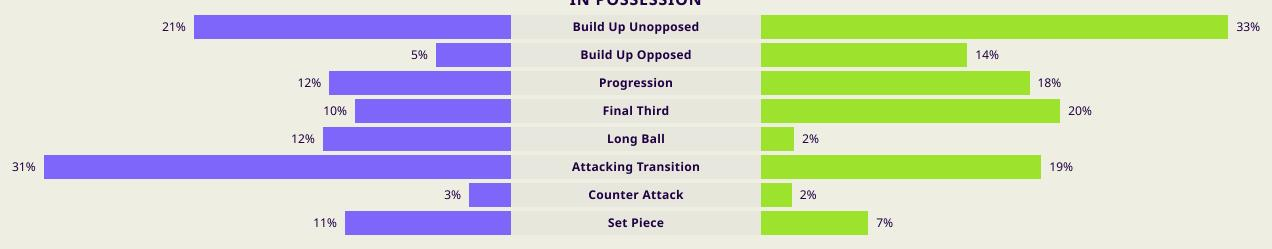
Total	26.2%	15%	58.8%	Total
2			Goals	1
9 (3)		Att	empts at Goal (On Target)	15 (2)
233 (143)		1	otal Passes (Complete)	578 (505)
61 %			Pass Completion %	87 %
53			Completed Line Breaks	132
7			Defensive Line Breaks	27
42		Red	ceptions in the Final Third	192
10			Crosses	45
6			Ball Progressions	20
296 (50)		Defensive P	ressures Applied (Direct Pressures)	147 (42)
70			Forced Turnovers	46
75			Second Balls	94
123.2 km			Total Distance Covered	118.7 km
7.2 km		Zone 4 – L	ow Speed Sprinting: 20-25 km/h	6.6 km



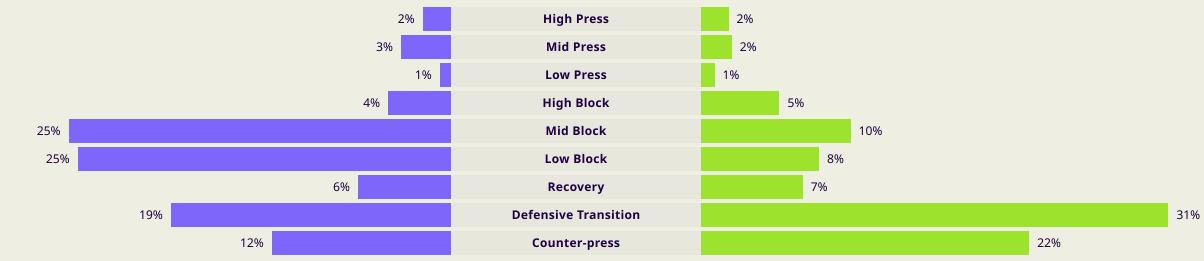
Phases of Play











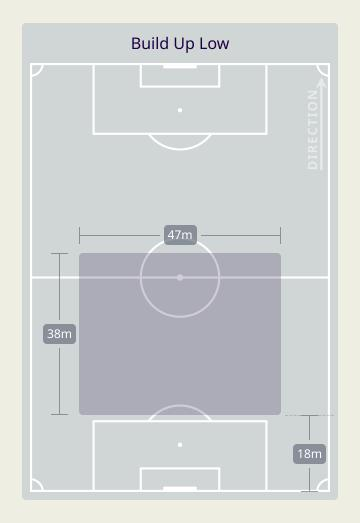


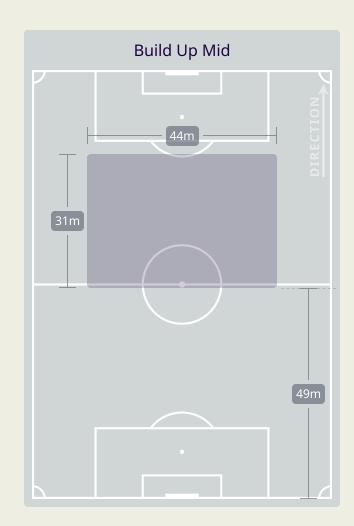
IN POSSESSION

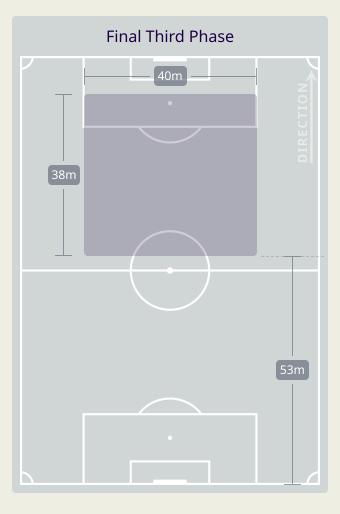


In Possession Line Height & Team Length



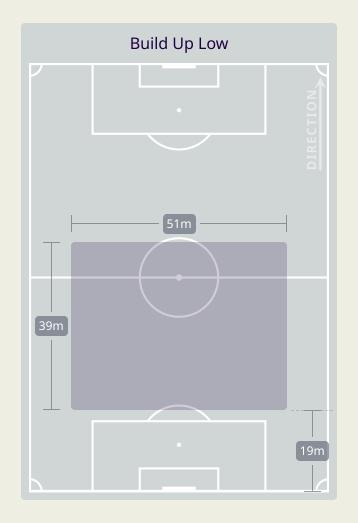


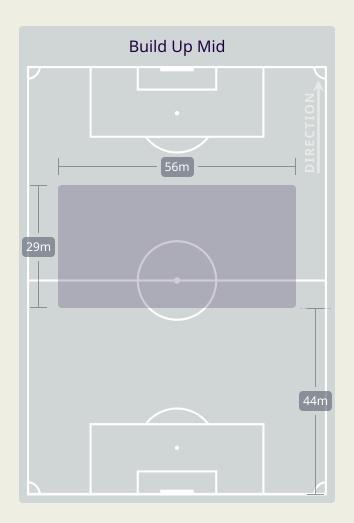


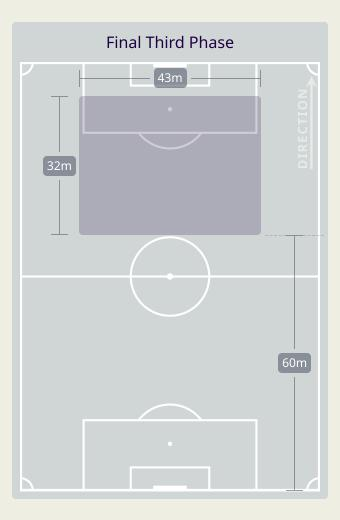


In Possession Line Height & Team Length

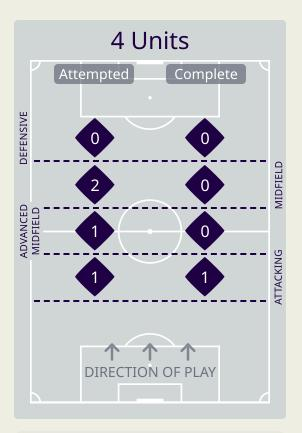












Attempted Line Breaks 4
Inside Shape 3
Outside Shape 1

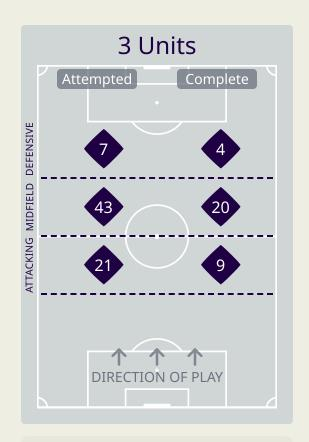
Attempted Line Breaks

115

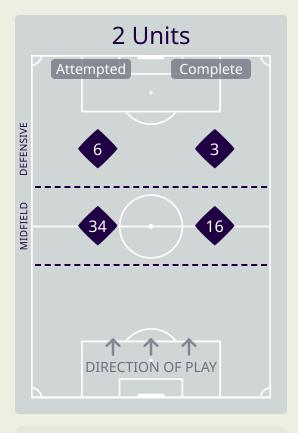






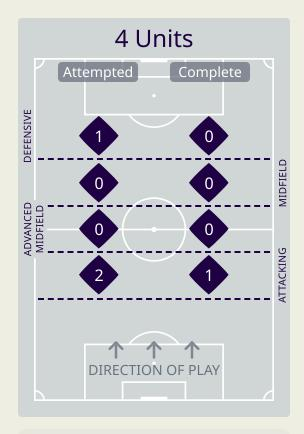


Attempted Line Breaks	71
Inside Shape	60
Outside Shape	11



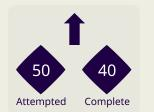
Attempted Line Breaks	40
Inside Shape	30
Outside Shape	10





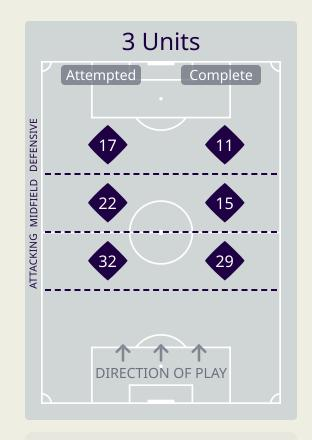
Attempted Line Breaks 3
Inside Shape 3
Outside Shape 0

Attempted Line Breaks 171

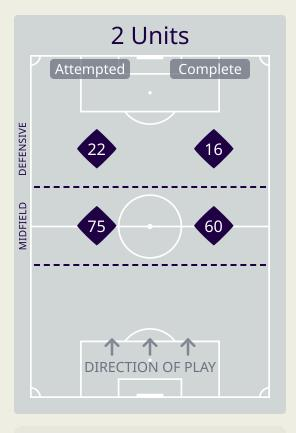








Attempted Line Breaks	71
Inside Shape	35
Outside Shape	36



Attempted Line Breaks	97
Inside Shape	52
Outside Shape	45



						4 U	nits			3 Units		2 U	Inits		Direction		Di	stribution 1	Туре
#	Player	Line Breaks Attempted	Line Breaks Completed	Line Break Completion %	Attacking Line	Attacking Midfield Line	Midfield Line	Defensive Line	Attacking Line	Midfield Line	Defensive Line	Midfield Line	Defensive Line	Through	Around	Over	Pass	Cross	Ball Progression
12	JALAL HASSAN	30	11	36%			2		8	11	1	8				30	30		
2	REBIN GHAREEB	10	2	20%					2	6		2		1		9	10		
3	HUSSEIN ALI	7	4	57%						2		4	1		3	4	7		
4	SUAD NATIQ	9	4	44%	1				4	4				1	1	7	9		
5	FRANS PUTROS	5	3	60%						4		1		3		2	5		
7	YOUSSEF AMYN	1	1	100%						1				1			1		
8	IBRAHIM BAYESH	7	2	28%						2	1	2	2		3	4	6		1
16	AMIR AL AMMARI	9	6	66%						5	1	3		3	2	4	9		
17	ALI JASIM	7	3	42%		1				3	1	1	1		5	2	6	1	
18	AYMEN HUSSEIN	1	1	100%						1						1	1		
25	AHMED YAHYA	14	9	64%					4	1	1	6	2	2	3	9	14		
6	ALI ADNAN	5	1	20%					2	1		2			2	3	5		
10	MOHANAD ALI	1										1			1				1
20	OSAMAH JABBAR	2	1	50%						1		1				2	2		
23	MERCHAS DOSKI	3	3	100%							1	2				3	3		
24	ZAID TAHSEEN	4	2	50%					1	1	1	1		1		3	4		





						4 Uı	nits			3 Units		2 U	nits		Direction		Di	stribution 1	Туре
#	Player	Line Breaks Attempted	Line Breaks Completed	Line Break Completion %	Attacking Line	Attacking Midfield Line	Midfield Line	Defensive Line	Attacking Line	Midfield Line	Defensive Line	Midfield Line	Defensive Line	Through	Around	Over	Pass	Cross	Ball Progression
23	SUZUKI Zion	8	5	62%					5	2	1			1	1	6	8		
2	SUGAWARA Yukinari	24	18	75%					5	2	4	10	3	3	14	7	20	1	3
3	TANIGUCHI Shogo	8	7	87%					5	1		2		2	5	1	8		
4	ITAKURA Kou	11	9	81%	1				6	1		3		1	8	2	11		
5	MORITA Hidemasa	22	18	81%	1				3	1	2	11	4	9	9	4	22		
6	ENDO Wataru	28	21	75%					2	5	2	17	2	15	4	9	28		
8	MINAMINO Takumi	11	10	90%						3		7	1	2	8	1	10		1
14	ITO Junya	7	6	85%							1	1	5	2	3	2	6	1	
18	ASANO Takuma	1	1	100%								1		1			1		
20	KUBO Takefusa	7	5	71%						2	2	1	2	2	4	1	6	1	
21	ITO Hiroki	18	13	72%				1	3	3	3	7	1	3	11	4	16	2	
9	UEDA Ayase	1										1		1					1
10	DOAN Ritsu	5	3	60%						2		2	1	1	2	2	4	1	
17	HATATE Reo	7	5	71%								5	2	2	4	1	5	1	1
22	TOMIYASU Takehiro	12	10	83%					2		2	7	1	4	3	5	12		
25	MAEDA Daizen	1	1	100%					1					1			1		

Passing Networks



#	Passes From \downarrow to \rightarrow	JALAL HASSAN	REBIN GHAREEB	HUSSEIN ALI	SUAD NATIQ	FRANS PUTROS	YOUSSEF AMYN	IBRAHIM BAYESH	AMIR AL AMMARI	ALI JASIM	AYMEN HUSSEIN	AHMED YAHYA	ALI ADNAN	MOHANAD ALI	OSAMAH JABBAR	MERCHAS DOSKI	ZAID TAHSEEN
12	JALAL HASSAN		6	0	3	0	0	0	0	1	1	2	0	1	0	1	0
2	REBIN GHAREEB	5			4	1		1	2			1	1				
3	HUSSEIN ALI	1	0		0		1	1		1							
4	SUAD NATIQ	3	2	3		0		1						1			1
5	FRANS PUTROS						1	1		2	4						
7	YOUSSEF AMYN				1			0	1	2		1					
8	IBRAHIM BAYESH		1	1	1				0	4		1			1	1	1
16	AMIR AL AMMARI		4		1	1	3	1		4			1				
17	ALI JASIM						2	1	3		2				2		
18	AYMEN HUSSEIN		1				1	1		0		2	0				
25	AHMED YAHYA		1			1	2		1	4	0		0			3	
6	ALI ADNAN											1		0			
10	MOHANAD ALI												0		1		
20	OSAMAH JABBAR	1							1					0		0	
23	MERCHAS DOSKI	1			1				1			2		1			0
24	ZAID TAHSEEN							2						1		0	

Top 5 Player to Player Passers									
Player	Passed To	% of Total Team Passes							
JALAL HASSAN	REBIN GHAREEB	4.8%							
REBIN GHAREEB	JALAL HASSAN	4%							
REBIN GHAREEB	SUAD NATIQ	3.2%							
FRANS PUTROS	AYMEN HUSSEIN	3.2%							
IBRAHIM BAYESH	ALI JASIM	3.2%							

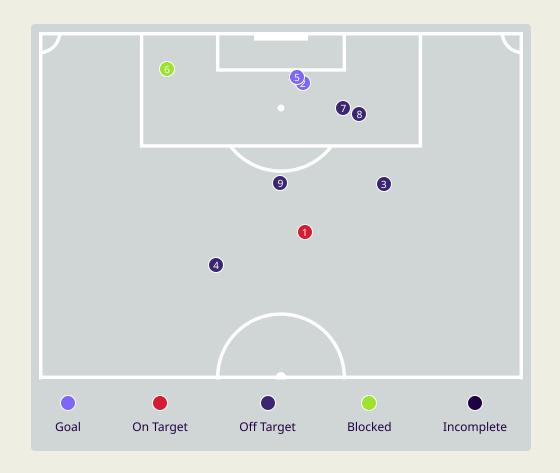
Passing Networks




#	Passes From ↓ to →	SUZUKI Zion	SUGAWARA Yukinari	TANIGUCHI Shogo	ITAKURA Kou	MORITA Hidemasa	ENDO Wataru	MINAMINO Takumi	ITO Junya	ASANO Takuma	KUBO Takefusa	ITO Hiroki	UEDA Ayase	DOAN Ritsu	HATATE Reo	TOMIYASU Takehiro	MAEDA Daizen
23	SUZUKI Zion		1	6	6	0	2	0	1	1	0	5	0	0	0	3	0
2	SUGAWARA Yukinari	3		1	11	1	4	3	6		2	2	1	4	1	2	
3	TANIGUCHI Shogo	7	0		5	9	9	3				6					
4	ITAKURA Kou	3	13	7		2	11	2	4		2	1	1	2		6	
5	MORITA Hidemasa	1	6	7	5		7	4	5	1	2	12		5		4	
6	ENDO Wataru		8	6	11	10		10	4	2	3	7	2	2	2	5	1
8	MINAMINO Takumi		3	2		3	11		1	1	2	4	1		1	1	
14	ITO Junya	1	6	1	1	3	2	2		1	6	4		1		3	
18	ASANO Takuma					1		2	3		1						
20	KUBO Takefusa				1	2			3	1		3					
21	ITO Hiroki	3		6	1	9	10	7	4				1	1	1	4	4
9	UEDA Ayase				1		1	1				1		1			
10	DOAN Ritsu		2		1	2	2	2	1			1	0		0	1	
17	HATATE Reo		1				3					3		2		0	
22	TOMIYASU Takehiro	1	3		6	5	5	2	3	1		8			2		0
25	MAEDA Daizen														2	1	

Top 5 P	layer to Player Passer	s
Player	Passed To	% of Total Team Passes
ITAKURA Kou	SUGAWARA Yukinari	2.7%
MORITA Hidemasa	ITO Hiroki	2.5%
SUGAWARA Yukinari	ITAKURA Kou	2.3%
ITAKURA Kou	ENDO Wataru	2.3%
ENDO Wataru	ITAKURA Kou	2.3%





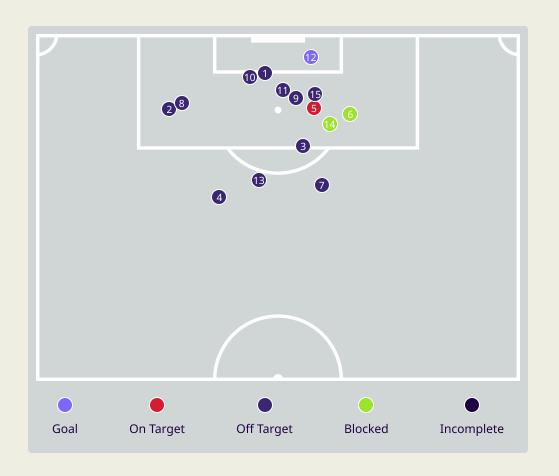


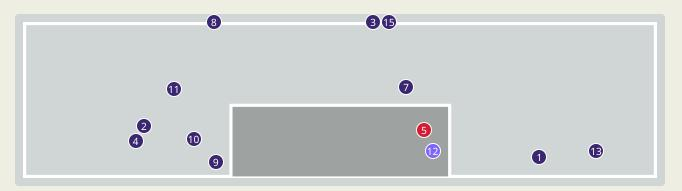
Key	Outcome	Shots
•	Goals	2
•	On Target	1
•	Off Target	5
•	Blocked	1
	Incomplete	0



Time	Player	Outcome	Body Part	Delivery Type
3	17 ALI JASIM	On Target - Saved	Left Foot	Loose Ball
4	18 AYMEN HUSSEIN	On Target - Goal	Head	Loose Ball
10	7 YOUSSEF AMYN	Off Target	Right Foot	Loose Ball
30	16 AMIR AL AMMARI	Off Target	Left Foot	Pass
48	18 AYMEN HUSSEIN	On Target - Goal	Head	Cross
53	10 MOHANAD ALI	Incomplete - Blocked	Left Foot	Loose Ball
67	10 MOHANAD ALI	Off Target	Right Foot	Other
86	10 MOHANAD ALI	Off Target	Right Foot	Freekick
94	10 MOHANAD ALI	Off Target	Right Foot	Loose Ball







Key	Outcome	Shots
•	Goals	1
•	On Target	1
•	Off Target	11
•	Blocked	2
•	Incomplete	0

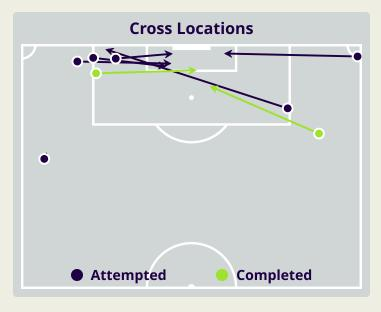


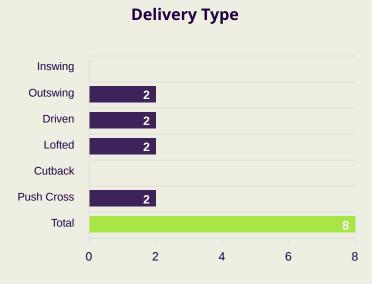
Time	Player	Outcome	Body Part	Delivery Type
21	6 ENDO Wataru	Off Target	Left Foot	Pass
31	18 ASANO Takuma	Off Target	Left Foot	Pass
35	6 ENDO Wataru	Deflected Off Target - Defensive Event	Right Foot	Loose Ball
50	21 ITO Hiroki	Off Target	Left Foot	Loose Ball
59	4 ITAKURA Kou	On Target - Saved	Head	Corner
62	10 DOAN Ritsu	Incomplete - Blocked	Left Foot	Pass
66	10 DOAN Ritsu	Off Target	Left Foot	Freekick
72	10 DOAN Ritsu	Deflected Off Target - Defensive Event	Left Foot	Pass
81	10 DOAN Ritsu	Off Target	Head	Cross
82	25 MAEDA Daizen	Off Target	Head	Cross
89	22 TOMIYASU Takehiro	Off Target	Head	Other
92	6 ENDO Wataru	On Target - Goal	Head	Corner
95	10 DOAN Ritsu	Deflected Off Target - Defensive Event	Left Foot	Pass
95	10 DOAN Ritsu	Incomplete - Blocked	Right Foot	Other
95	10 DOAN Ritsu	Off Target	Left Foot	Loose Ball

Crosses (Open Play)









Cross Zones					
	3		1		
2				2	

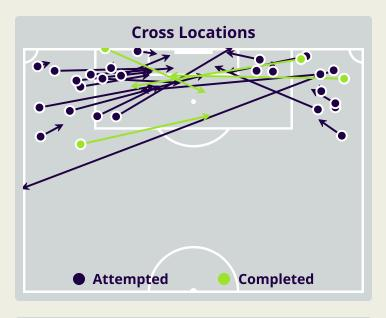


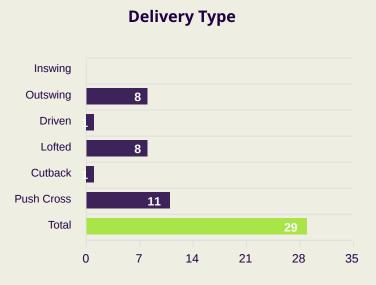
#	Player	Inswing	Outswing	Driven	Lofted	Cutback	Push Cross	Total Attempted
12	JALAL HASSAN							
2	REBIN GHAREEB							
3	HUSSEIN ALI							
4	SUAD NATIQ							
5	FRANS PUTROS							
7	YOUSSEF AMYN							
8	IBRAHIM BAYESH		1				1	2
16	AMIR AL AMMARI				1			1
17	ALI JASIM		1				1	2
18	AYMEN HUSSEIN							
25	AHMED YAHYA				1			1
6	ALI ADNAN							
10	MOHANAD ALI							
20	OSAMAH JABBAR			1				1
23	MERCHAS DOSKI			1				1
24	ZAID TAHSEEN							

Crosses (Open Play)









Cross Zones					
	7	•	3		
9				10	



#	Player	Inswing	Outswing	Driven	Lofted	Cutback	Push Cross	Total Attempted
23	SUZUKI Zion							
2	SUGAWARA Yukinari		2	1		1		4
3	TANIGUCHI Shogo							
4	ITAKURA Kou							
5	MORITA Hidemasa				1		1	2
6	ENDO Wataru							
8	MINAMINO Takumi		1		3			4
14	ITO Junya		3				2	5
18	ASANO Takuma		1					1
20	KUBO Takefusa						1	1
21	ITO Hiroki		1		2		4	7
9	UEDA Ayase							
10	DOAN Ritsu							
17	HATATE Reo				1		1	2
22	TOMIYASU Takehiro				1		1	2
25	MAEDA Daizen						1	1

Offering to Receive

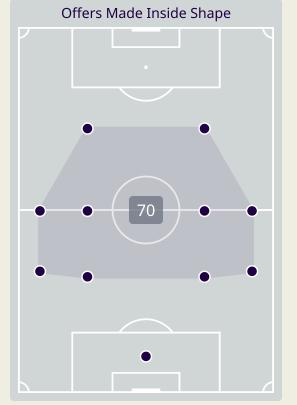














#	Player	Offers Made	Offers Received	% Made & Received
12	JALAL HASSAN	2	1	50%
2	REBIN GHAREEB	2	1	50%
3	HUSSEIN ALI	8	3	37.5%
4	SUAD NATIQ	9	4	44.4%
5	FRANS PUTROS	5	0	0%
7	YOUSSEF AMYN	6	1	16.7%
8	IBRAHIM BAYESH	25	5	20%
16	AMIR AL AMMARI	22	7	31.8%
17	ALI JASIM	21	8	38.1%
18	AYMEN HUSSEIN	12	2	16.7%
25	AHMED YAHYA	16	3	18.8%
6	ALI ADNAN	0	0	0%
10	MOHANAD ALI	8	2	25%
20	OSAMAH JABBAR	1	1	100%
23	MERCHAS DOSKI	18	3	16.7%
24	ZAID TAHSEEN	1	0	0%



Offers Made in Middle Third

Offering to Receive





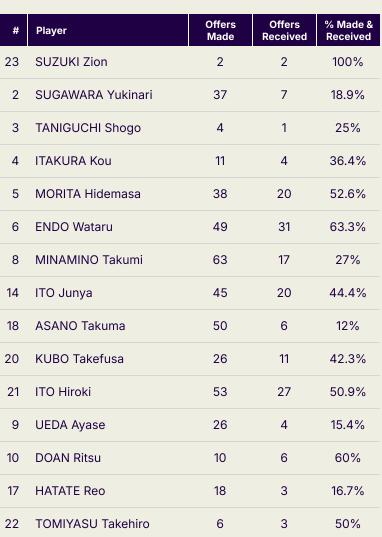






Offers Made Outside Shape

208









38
Offers Made in Defensive Third

Offers Made in Middle Third



Movement to Receive



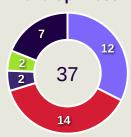
Movement Types by Phase



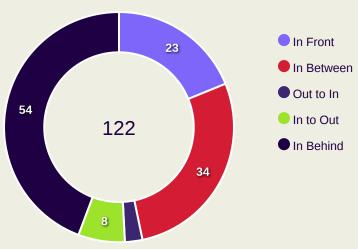
Progression Phase



Build Up Phase

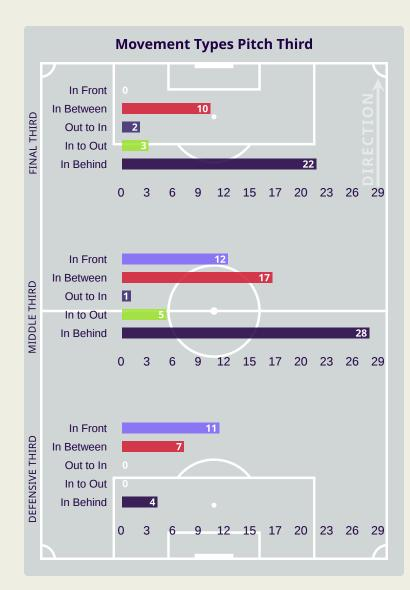






Top Ranked Players

Туре	Player	Movements
In Front	16 AMIR AL AMMARI	10
In Between	18 AYMEN HUSSEIN	9
Out to In	8 IBRAHIM BAYESH	3
In to Out	8 IBRAHIM BAYESH	5
In Behind	17 ALI JASIM	13



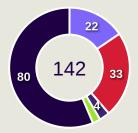
Movement to Receive



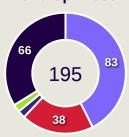
Movement Types by Phase

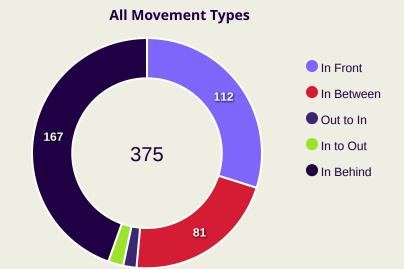


Progression Phase



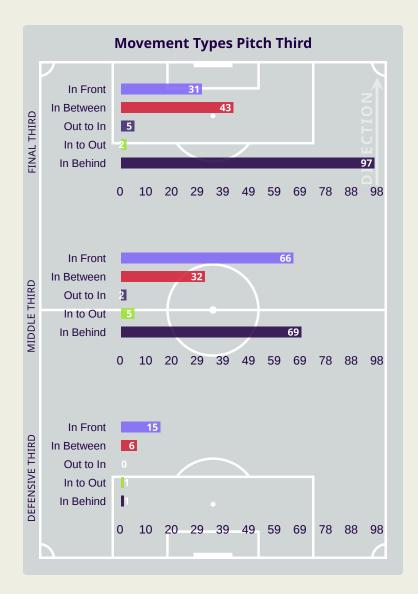
Build Up Phase





Top Ranked Players

Туре	Player	Movements
In Front	6 ENDO Wataru	29
In Between	8 MINAMINO Takumi	18
Out to In	14 ITO Junya	2
In to Out	20 KUBO Takefusa	3
In Behind	18 ASANO Takuma	31





OUT OF POSSESSION



Defensive Actions









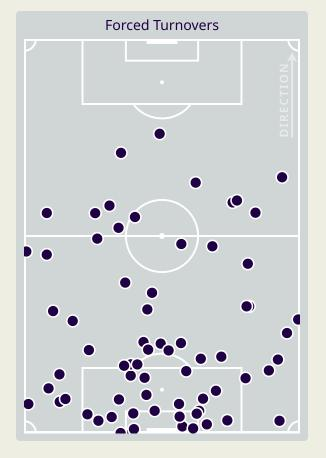


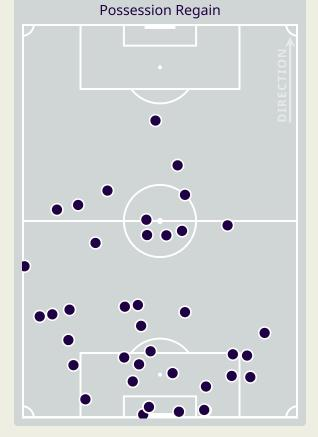


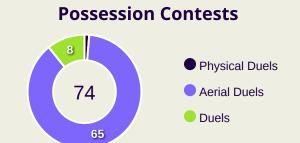












Most Possession Regains
9
JALAL HASSAN GOALKEEPER

#	Player	Total Possession Regains
12	JALAL HASSAN	9
2	REBIN GHAREEB	4
3	HUSSEIN ALI	1
4	SUAD NATIQ	4
5	FRANS PUTROS	5
7	YOUSSEF AMYN	2
8	IBRAHIM BAYESH	
16	AMIR AL AMMARI	8
17	ALI JASIM	1
18	AYMEN HUSSEIN	
25	AHMED YAHYA	5
6	ALI ADNAN	
10	MOHANAD ALI	1
20	OSAMAH JABBAR	2
23	MERCHAS DOSKI	1
24	ZAID TAHSEEN	2

Defensive Actions



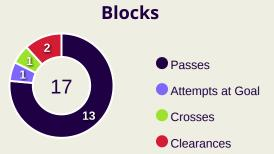




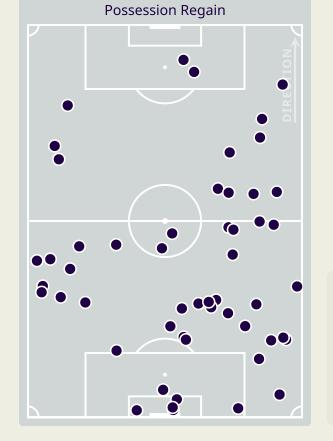


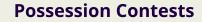


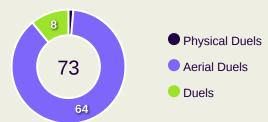












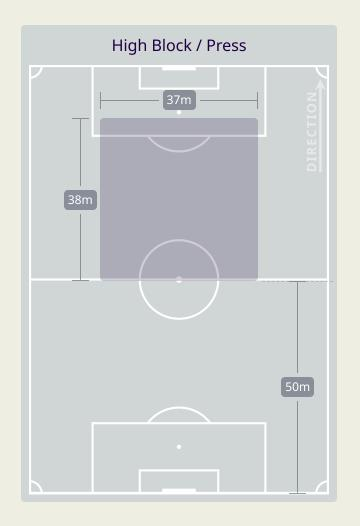
Most Possession Regains

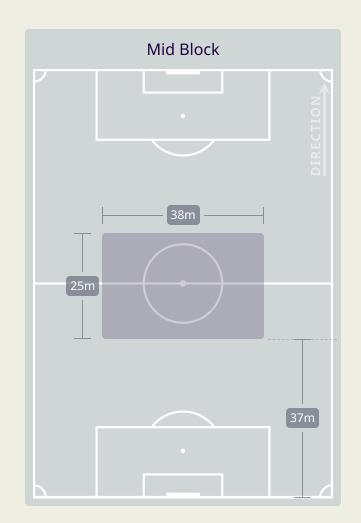
UGAWARA Yukinari	
RIGHT BACK	

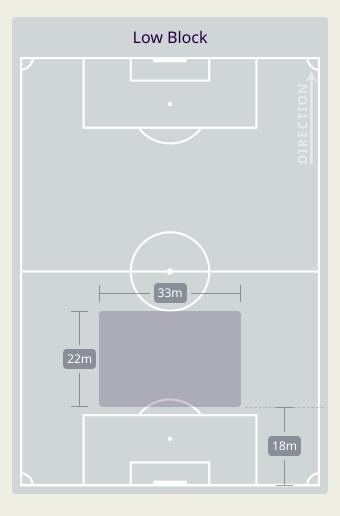
#	Player	Total Possession Regains
23	SUZUKI Zion	4
2	SUGAWARA Yukinari	9
3	TANIGUCHI Shogo	3
4	ITAKURA Kou	9
5	MORITA Hidemasa	2
6	ENDO Wataru	5
8	MINAMINO Takumi	3
14	ITO Junya	2
18	ASANO Takuma	1
20	KUBO Takefusa	2
21	ITO Hiroki	6
9	UEDA Ayase	2
10	DOAN Ritsu	3
17	HATATE Reo	
22	TOMIYASU Takehiro	5
25	MAEDA Daizen	1

Defensive Line Height & Team Length



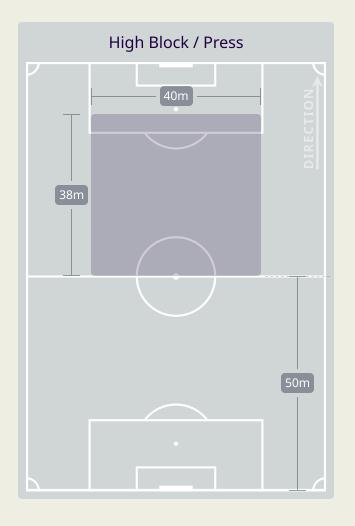


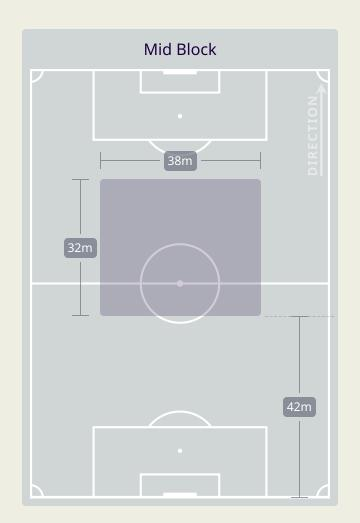


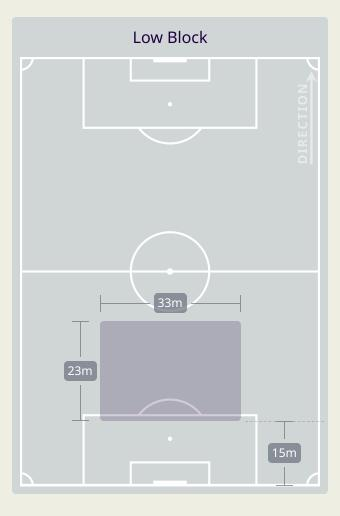


Defensive Line Height & Team Length







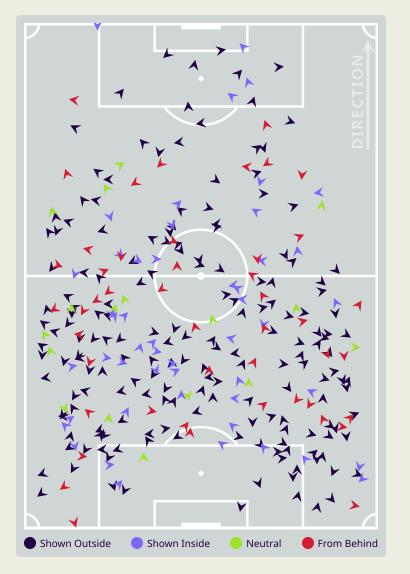


Defensive Pressure









296	Total Pressures	147
50	Direct Pressures	42
1.25s	Avg Pressure Duration	1.42s
70	Forced Turnovers	46
9.98s	Ball Recovery Time	7.42s
120	Pushing on into Pressing	45
244	Pushing on	97
50	Pressing Direction Inside	23
182	Pressing Direction Outside	86

Most Direct Pressures

14

AHMED YAHYA

LEFT BACK

Most Direct Pressures

7
SUGAWARA Yukinari
RIGHT BACK





GOALKEEPING



Goalkeeping Involvement



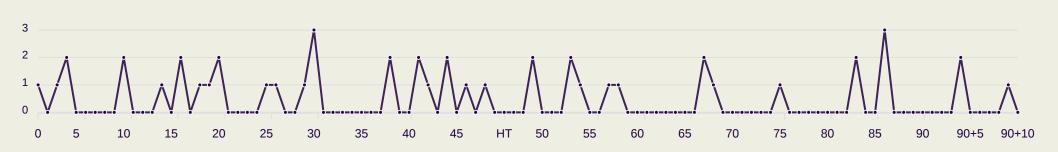
Iraq GK Involvement Timeline







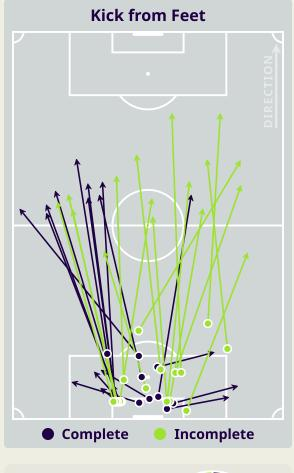
Japan GK Involvement Timeline

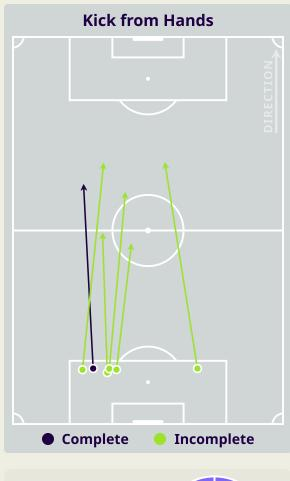


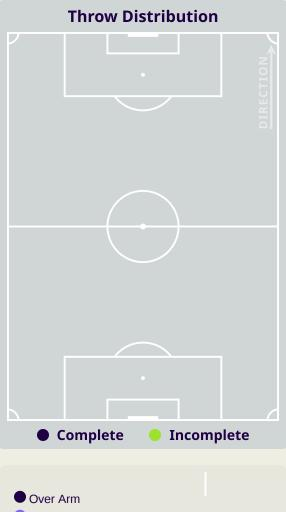


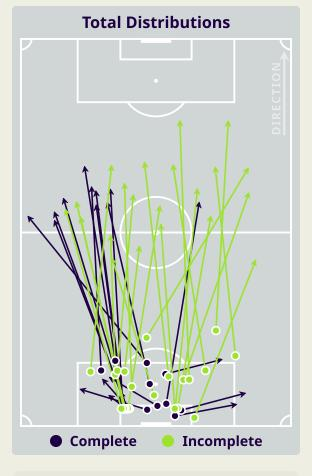
Goalkeeping Distribution













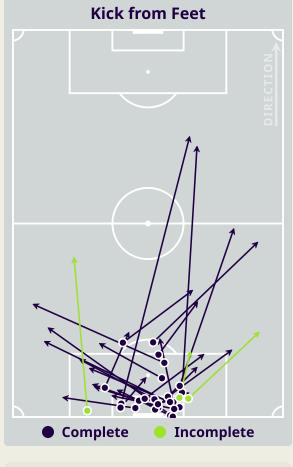


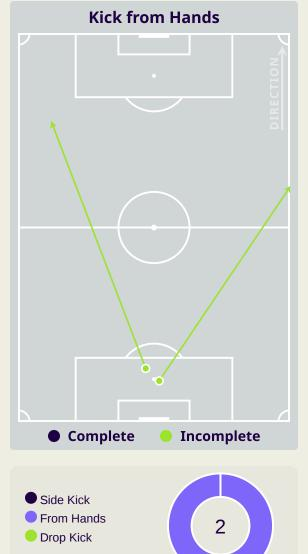


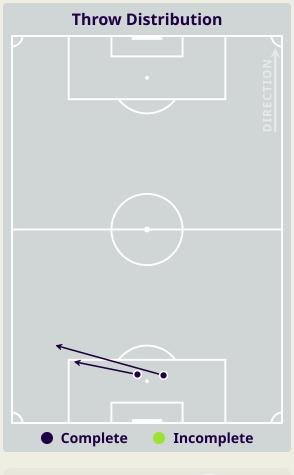


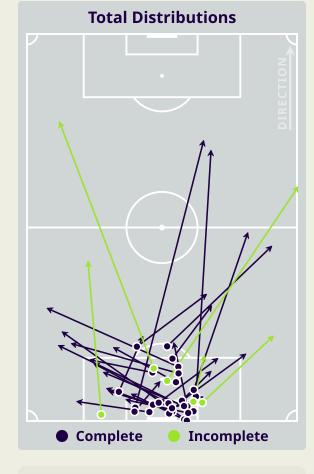
Goalkeeping Distribution















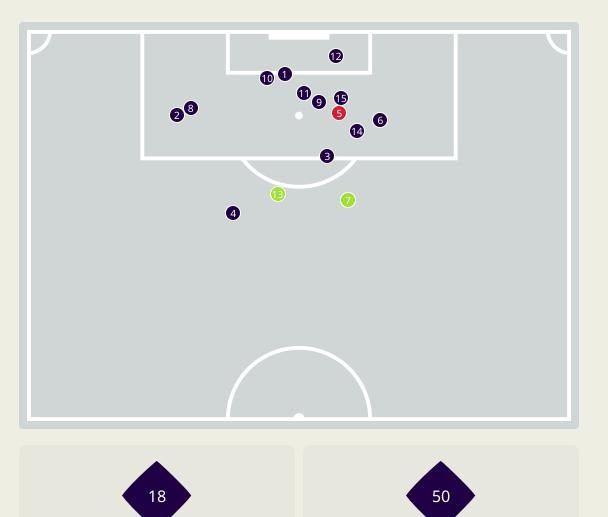




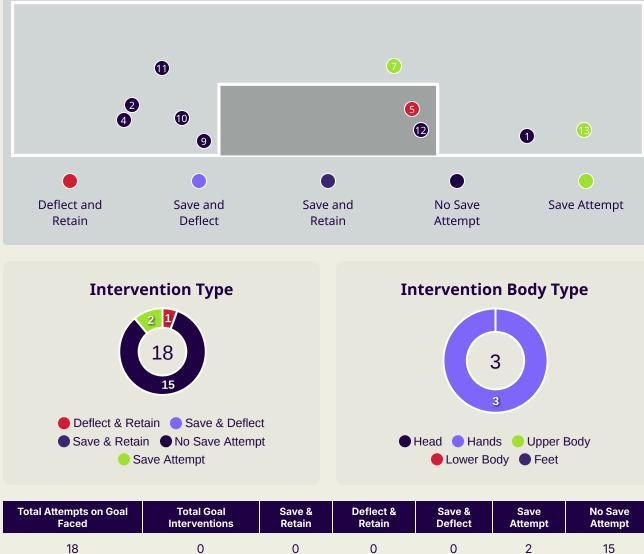
Goal Prevention

Total Attempts on Goal Faced





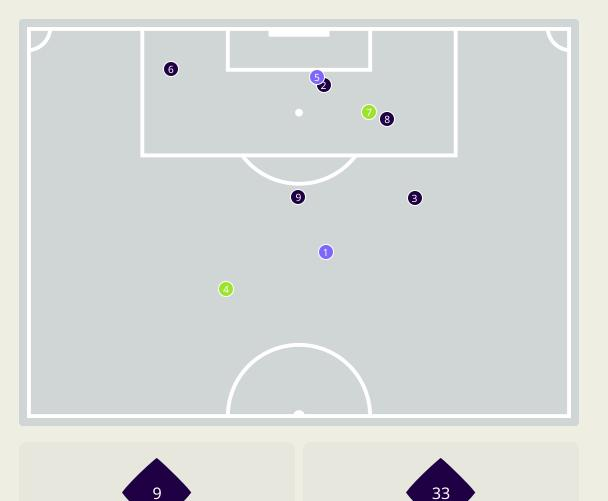
Save %



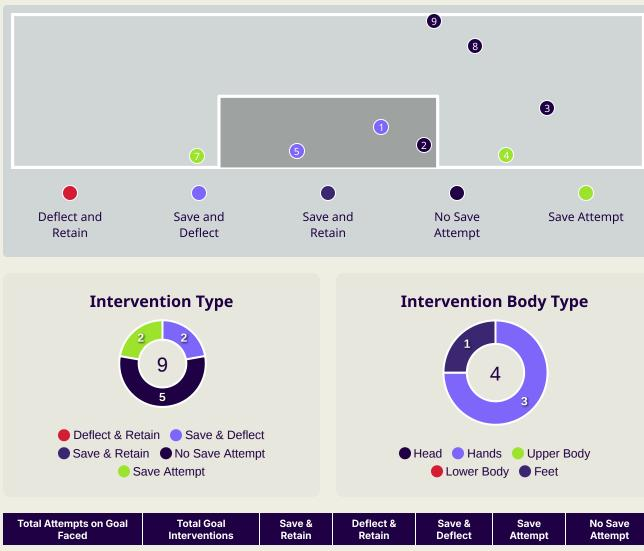
Goal Prevention

Total Attempts on Goal Faced






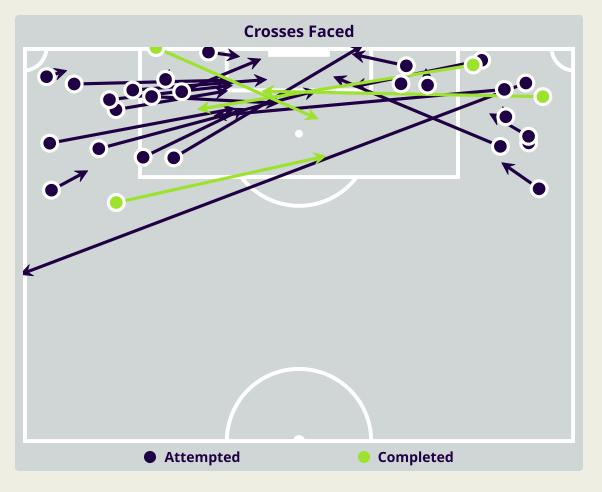
Save %



Aerial Control








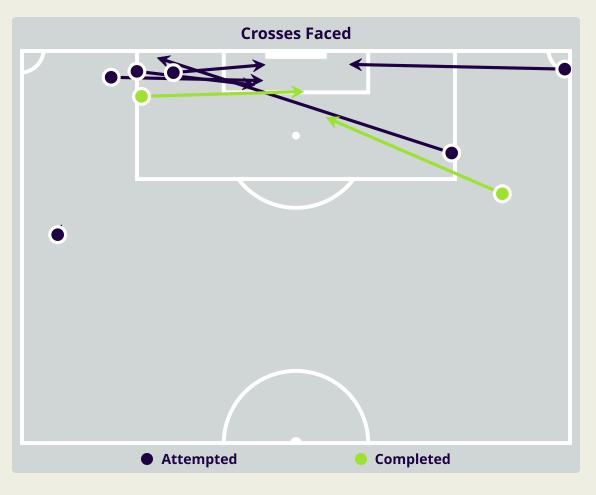
Delivery Types Faced

Total	In Swing	Out Swing	Driven	Lofted	Cutback	Push
45	6	14	1	12	1	11

Aerial Control







Delivery Types Faced

Total	In Swing	Out Swing	Driven	Lofted	Cutback	Push
10	1	2	2	3		2



SET PLAYS



Set Plays



Free Kicks								
Туре	Total							
Direct	13							
Direct (on target)								
Direct (off target)								
Indirect	2							



Corners											
Delivery Type	From Left Side	From Right Side	Total								
Direct to Area	0	1	1								
Short											
Edge of Penalty Area											

Corners	
Delivery Style	Total
Inswing	1
Outswing	
Driven	

Set Plays



Free Kicks								
Туре	Total							
Direct	11							
Direct (on target)								
Direct (off target)	1							
Indirect	3							



Corners											
Delivery Type	From Left Side	From Right Side	Total								
Direct to Area	5	7	13								
Short											
Edge of Penalty Area											

Corners	
Delivery Style	Total
Inswing	5
Outswing	6
Driven	



INDIVIDUAL DATA IN POSSESSION





Iraq v Japan

In Possession - Distributions





#	Player	Passes Attempted	Passes Completed	Pass Completion %	Switches of Play	Crosses Attempted	Crosses Completed	Line Breaks Attempted	Line Breaks Completed	Line Break Completion %	Ball Progressions	Take Ons	Step Ins	Attempts at Goal	Goals
12	JALAL HASSAN	41	20	49%	0	0	0	30	11	36%	0	0	0	0	0
2	REBIN GHAREEB	24	16	67%				10	2	20%					
3	HUSSEIN ALI	11	7	64%				7	4	57%					
4	SUAD NATIQ	20	12	60%				9	4	44%					
5	FRANS PUTROS	11	8	73%				5	3	60%					
7	YOUSSEF AMYN	7	5	71%				1	1	100%	1		1	1	
8	IBRAHIM BAYESH	17	11	65%		2	1	7	2	28%	2		2		
16	AMIR AL AMMARI	20	15	75%		2	1	9	6	66%				1	
17	ALI JASIM	20	11	55%		3		7	3	42%	1	1		1	
18	AYMEN HUSSEIN	6	5	83%				1	1	100%				2	2
25	AHMED YAHYA	24	16	67%		1	1	14	9	64%	1		1		
6	ALI ADNAN	6	1	17%				5	1	20%					
10	MOHANAD ALI	3	1	33%				1			1	1		4	
20	OSAMAH JABBAR	6	3	50%		1		2	1	50%					
23	MERCHAS DOSKI	10	9	90%		1		3	3	100%					
24	ZAID TAHSEEN	7	3	43%				4	2	50%					

In Possession - Offers & Receptions



				Offer move	ement types			
# Player	Total Offers	In Front	In Between	Out to In	In to Out	In Behind	No Movement	Offers Received
12 JALAL HASSAN	2						2	1
2 REBIN GHAREEB	2						2	1
3 HUSSEIN ALI	8	2				4	2	3
4 SUAD NATIQ	9	3					6	4
5 FRANS PUTROS	5	1	3		1			
7 YOUSSEF AMYN	6		2			3	1	1
8 IBRAHIM BAYESH	25	2	6	3	5	7	2	5
16 AMIR AL AMMARI	22	10	7			2	3	7
17 ALI JASIM	21	1	3		1	13	3	8
18 AYMEN HUSSEIN	12		9			3		2
25 AHMED YAHYA	16	3			1	3	9	3
6 ALI ADNAN								
10 MOHANAD ALI	8		1			7		2
20 OSAMAH JABBAR	1		1					1
23 MERCHAS DOSKI	18	1	2			12	3	3
24 ZAID TAHSEEN	1						1	

In Possession - Distributions





#	Player	Passes Attempted	Passes Completed	Pass Completion %	Switches of Play	Crosses Attempted	Crosses Completed	Line Breaks Attempted	Line Breaks Completed	Line Break Completion %	Ball Progressions	Take Ons	Step Ins	Attempts at Goal	Goals
23	SUZUKI Zion	32	26	81%	0	0	0	8	5	62%	0	0	0	0	0
2	SUGAWARA Yukinari	57	48	84%	1	8	1	24	18	75%	5		5		
3	TANIGUCHI Shogo	41	39	95%				8	7	87%					
4	ITAKURA Kou	57	54	95%				11	9	81%	2		2	1	
5	MORITA Hidemasa	65	59	91%	1	2		22	18	81%	1	1			
6	ENDO Wataru	88	73	83%	2			28	21	75%				3	1
8	MINAMINO Takumi	36	32	89%		5	1	11	10	90%	2	1	1		
14	ITO Junya	32	31	97%		5	1	7	6	85%	3	2	1		
18	ASANO Takuma	8	7	88%		1		1	1	100%	1	1		1	
20	KUBO Takefusa	16	10	62%		9	2	7	5	71%	3	1	2		
21	ITO Hiroki	69	61	88%		7	1	18	13	72%				1	
9	UEDA Ayase	6	5	83%				1			1	1			
10	DOAN Ritsu	14	12	86%		2	1	5	3	60%	1	1		7	
17	HATATE Reo	13	9	69%		3	2	7	5	71%	1		1		
22	TOMIYASU Takehiro	40	36	90%		2		12	10	83%				1	
25	MAEDA Daizen	4	3	75%		1		1	1	100%				1	

In Possession - Offers & Receptions



					Offer move	ment types			
# Player	r	Total Offers	In Front	In Between	Out to In	In to Out	In Behind	No Movement	Offers Received
23 SUZUI	JKI Zion	2						2	2
2 SUGA	AWARA Yukinari	37	8	1			20	8	7
3 TANIG	GUCHI Shogo	4						4	1
4 ITAKU	URA Kou	11	3					8	4
5 MORIT	ITA Hidemasa	38	22	6		1	6	3	20
6 ENDO	O Wataru	49	29	13				7	31
8 MINA	AMINO Takumi	63	10	18		1	27	7	17
14 ITO Ju	Junya	45	5	6	2	2	18	12	20
18 ASAN	NO Takuma	50	1	15	2	1	31		6
20 KUBO	O Takefusa	26	8	4		3	8	3	11
21 ITO Hi	Hiroki	53	17	2			15	19	27
9 UEDA	A Ayase	26	1	6	1		18		4
10 DOAN	N Ritsu	10		5	1		2	2	6
17 HATAT	ATE Reo	18	7	5	1		4	1	3
22 TOMIN	IYASU Takehiro	6	1				3	2	3
25 MAED	DA Daizen	17					15	2	3



INDIVIDUAL DATA OUT OF POSSESSION





Iraq v Japan

Out of Possession





#	Player	Tackles Made / Won	Blocks	Interceptions	Pressing Direct	Pressing Indirect	Duels Won - Aerial	Duels Won - Physical	Possession Contests won	Clearances	Loose Ball Receptions	Pushing On	Pushing On into Pressing	Possession Regains	Possession Interrupted
12	JALAL HASSAN	0 / 0	0	0	0	0	0	0	0	0	3	0	0	9	0
2	REBIN GHAREEB	4 / 0	4	1	6	2	2		2	8	3	3	3	4	7
3	HUSSEIN ALI		2			6	1		1	1	1	8	3	1	1
4	SUAD NATIQ	2 / 0	5		3	7	1		1	11	5	12	2	4	10
5	FRANS PUTROS	4 / 1	4	1	1	7	1		2	1	5	22	4	5	4
7	YOUSSEF AMYN		3		2	23				1	3	16	11	2	1
8	IBRAHIM BAYESH	1/0	2		3	42	1	1	2	3	7	32	20		6
16	AMIR AL AMMARI	4 / 0	4	3	5	40				5	5	36	15	8	7
17	ALI JASIM	4 / 0	1		6	47			1		10	24	20	1	2
18	AYMEN HUSSEIN	1/0			2	11	7		7	1	1	12	5		1
25	AHMED YAHYA	8 / 1	2	1	14	15	2		2	3	3	33	15	5	4
6	ALI ADNAN		1			1				3		3			3
10	MOHANAD ALI	1/0	1		3	15	10		10	2	3	13	9	1	2
20	OSAMAH JABBAR	1/0	3			6	1		2	3	4	7	2	2	3
23	MERCHAS DOSKI	1/0	1		4	22	1		1	1	1	21	11	1	1
24	ZAID TAHSEEN	1/0	2	1	1	2	1		1	3	1	2		2	3

Out of Possession





#	Player	Tackles Made / Won	Blocks	Interceptions	Pressing Direct	Pressing Indirect	Duels Won - Aerial	Duels Won - Physical	Possession Contests won	Clearances	Loose Ball Receptions	Pushing On	Pushing On into Pressing	Possession Regains	Possession Interrupted
23	SUZUKI Zion	0 / 0	0	0	0	0	0	0	0	0	0	0	0	4	0
2	SUGAWARA Yukinari	10 / 0	3	2	7	7	2		2	4	6	8	2	9	7
3	TANIGUCHI Shogo	3 / 0			2	1	3		3	5	4			3	4
4	ITAKURA Kou		1	1	3		7		7	9	5	6	2	9	6
5	MORITA Hidemasa	3 / 0	1		6	4	1		1	3	9	15	5	2	3
6	ENDO Wataru		1	1	5	10	4		5	6	12	3	1	5	5
8	MINAMINO Takumi	3 / 0	2		3	18	1		1		5	16	12	3	
14	ITO Junya	3 / 1	2		3	12	1		1		3	4	2	2	1
18	ASANO Takuma	1/1			3	24	2		2		2	17	10	1	
20	KUBO Takefusa	2/0	1	1	3	10	1		2		2	2	1	2	1
21	ITO Hiroki	1/0	2	1	3	6	5		7	4	7	12	3	6	3
9	UEDA Ayase		1			2	1		1		1	4	1	2	
10	DOAN Ritsu	2 / 2	1		2	4	1		2		6	3	3	3	
17	HATATE Reo	1/0			1	3					5	3	2		
22	TOMIYASU Takehiro			1		1	5		5	1	7			5	
25	MAEDA Daizen		2		1	3	1		1		1	4	1	1	



INDIVIDUAL DATA PHYSICAL



Physical Data





#	Player	Total Distance (m)	Zone 1: 0-7 km/h (m)	Zone 2: 7-15 km/h (m)	Zone 3: 15-20 km/h (m)	Zone 4: 20-25 km/h (m)	Zone 5: 25+ km/h (m)	High Speed Runs (Zone 4)	Sprints (Zone 5)	Top Speed (km/h)
12	JALAL HASSAN	5572.1	4301.9	1165.3	90.2	14.7				22.5
2	REBIN GHAREEB	9975.0	4287.3	4117.4	1050.7	367.5	152.0	47.0	13.0	29.9
3	HUSSEIN ALI	6024.8	2236.9	2339.1	990.7	326.6	131.5	47.0	12.0	30.5
4	SUAD NATIQ	10154.4	4462.7	4101.3	1045.0	401.2	144.2	57.0	12.0	31.5
5	FRANS PUTROS	8068.8	2518.1	3319.8	1573.9	635.7	21.5	59.0	5.0	27.3
7	YOUSSEF AMYN	8688.3	2613.7	3658.5	1489.0	644.2	282.9	87.0	21.0	32.4
8	IBRAHIM BAYESH	11792.1	4700.0	4530.9	1726.7	675.2	159.4	83.0	13.0	30.6
16	AMIR AL AMMARI	11493.4	4743.1	4116.7	1613.0	727.2	293.3	94.0	23.0	30.6
17	ALI JASIM	10782.9	3062.1	4555.8	1902.2	984.3	278.4	92.0	16.0	30.4
18	AYMEN HUSSEIN	5415.5	2392.0	2087.2	550.1	251.2	134.9	41.0	9.0	32.1
25	AHMED YAHYA	11951.6	4718.9	4648.9	1551.1	755.5	277.3	99.0	19.0	34.2
6	ALI ADNAN	3570.2	1609.8	1307.1	417.8	203.6	31.9	22.0	4.0	26.3
10	MOHANAD ALI	5994.5	2561.7	2120.8	695.7	409.1	207.2	65.0	18.0	30.4
20	OSAMAH JABBAR	4554.5	1508.3	2086.2	776.1	169.5	14.4	20.0	1.0	26.6
23	MERCHAS DOSKI	6468.0	2198.3	2760.8	858.4	462.2	188.4	59.0	18.0	31.8
24	ZAID TAHSEEN	2647.9	924.3	1148.4	374.5	153.7	46.9	19.0	3.0	27.6

Physical Data





#	Player	Total Distance (m)	Zone 1: 0-7 km/h (m)	Zone 2: 7-15 km/h (m)	Zone 3: 15-20 km/h (m)	Zone 4: 20-25 km/h (m)	Zone 5: 25+ km/h (m)	High Speed Runs (Zone 4)	Sprints (Zone 5)	Top Speed (km/h)
23	SUZUKI Zion	5117.4	3821.4	1175.8	80.6	39.7				24.4
2	SUGAWARA Yukinari	11454.3	4112.3	4730.1	1484.0	756.1	371.7	98.0	31.0	31.3
3	TANIGUCHI Shogo	5109.8	2014.3	2218.2	582.0	200.1	95.3	25.0	6.0	30.1
4	ITAKURA Kou	9538.4	4360.8	4033.0	832.7	227.3	84.8	34.0	6.0	32.0
5	MORITA Hidemasa	9523.0	2689.1	4505.1	1641.9	590.7	96.2	63.0	9.0	29.5
6	ENDO Wataru	12115.3	3745.5	5849.2	1983.6	472.0	65.1	55.0	6.0	28.0
8	MINAMINO Takumi	11995.3	4109.2	4838.8	1862.2	836.0	349.2	98.0	27.0	31.1
14	ITO Junya	7107.2	3098.5	2521.4	769.0	453.3	264.9	60.0	16.0	32.6
18	ASANO Takuma	7588.9	2342.5	3078.0	1315.7	523.2	329.4	87.0	27.0	32.9
20	KUBO Takefusa	6998.1	2995.0	2556.8	882.8	461.0	102.5	54.0	12.0	28.8
21	ITO Hiroki	11278.9	4355.1	4647.3	1271.0	620.6	384.9	77.0	22.0	33.2
9	UEDA Ayase	3819.9	1575.0	1689.1	373.3	149.7	32.8	24.0	5.0	29.4
10	DOAN Ritsu	4319.8	1573.5	1737.6	604.5	262.3	141.8	28.0	7.0	31.4
17	HATATE Reo	3164.2	1017.2	1209.2	573.6	331.9	32.3	27.0	4.0	26.5
22	TOMIYASU Takehiro	6251.2	1997.7	2915.4	896.0	349.8	92.3	40.0	7.0	28.7
25	MAEDA Daizen	3364.0	1108.1	1167.2	603.0	311.7	174.0	45.0	12.0	33.2

