





Kyrgyz Republic 0 - 2 Saudi Arabia

Group F - Match 24 21 January 2024 20:30 Kick Off Ahmad Bin Ali Stadium



POST MATCH SUMMARY REPORT

Match Summary - Teams



Kyrgyz Republic

STARTING

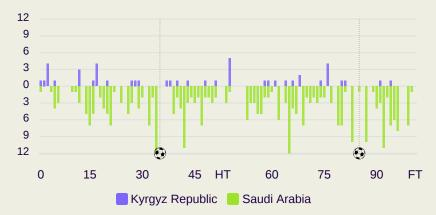
- **GK TOKOTAYEV Erzhan**
- BRAUZMAN Khristiyan 22'
- DF KOZUBAEV Tamirlan (C)
- DF AKMATOV Aizar 7'
- FW BATYRKANOV Ernist
- MF ALYKULOV Gulzhigit 464'
- DF SAGYNBAYEV Bekzhan 487'
- MF ABDURAKHMANOV Odilzhon + 73'
- DF MISHCHENKO Aleksandr
- DF ZHYRGALBEK Kairat + 73'
- MF MERK Kimi

SUBSTITUTES

- **GK CHOMOEV Sultan**
- **GK ISLAMKULOV Marsel**
- MF KADYRZHANOV Adil **1** 73'
- DF SHAMURZAEV Amantur 1 87'
- FW KOJO Joel
- MF AZAROV Azim
- MF MERK Kai 1 73'
- MAMYRALIEV Suyuntbek
- MF ALMAZBEKOV Beknaz
- DUISHOBEKOV Baktyiar
- MF MUSABEKOV Farkhat
- MF SHUKUROV Alimardon
- MF STALBEKOV Nurdoolot **1** 64'
- FW TOKTOSUNOV Dastanbek
- MF DZHUMASHEV Atay



Distribution in the Final Third



Saudi Arabia



STARTING

- AHMED ALKASSAR
 - ALI LAJAMI
- ALI ALBULAYHI
- ABDULELAH ALMALKI
- - FERAS ALBRIKAN
 - (C) SALEM ALDAWSARI FW 10
 - SAUD ABDULHAMID
 - **♣ 64'** SAMI ALNAJI
- HASSAN ALTAMBAKTI
- MOHAMED KANNO
 - MOHAMMED ALBURAYK MF 25

SUBSTITUTES

- MOHAMMED ALYAMI GK
 - GK 21 RAGHED NAJJAR
 - FAWAZ ALYAMI DF
 - **AWN ALSALULI**
- **EID ALMUWALLAD** MF
- **1** 77' MUKHTAR ALI MF
- 63' 🛊 54' SALEH ALSHEHRI
 - HASSAN KADESH
 - TALAL HAJI FW 14
 - ABDULLAH ALKHAIBARI
- ABDULRAHMAN GHAREEB
 - **RAYAN HAMED** DF
 - **1** 65' ABDULLAH RADIF FW 20
 - NASSER ALDAWSARI MF 24
- FAISAL ALGHAMDI **9 85' 1** 77'

Match Summary - Key Statistics

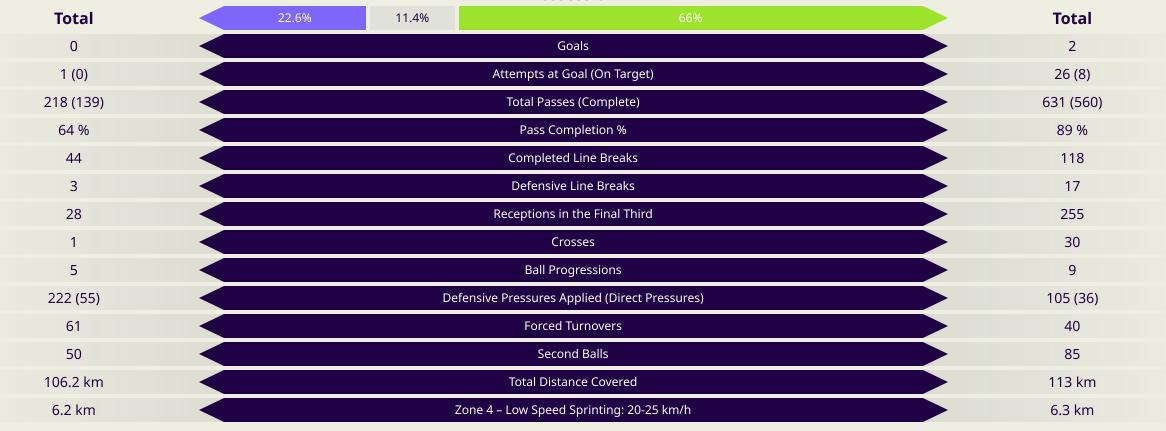




Saudi Arabia



Possession



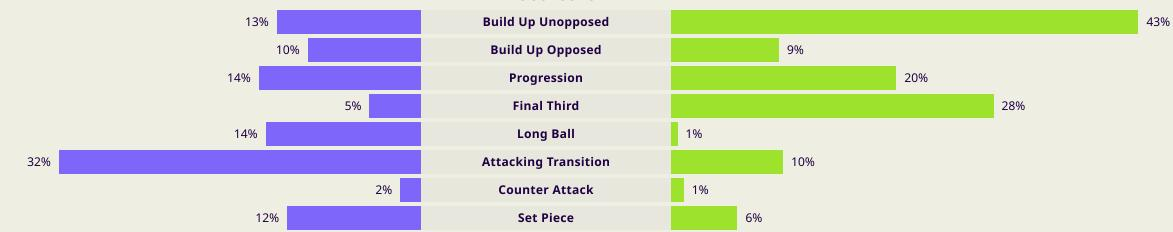


Phases of Play

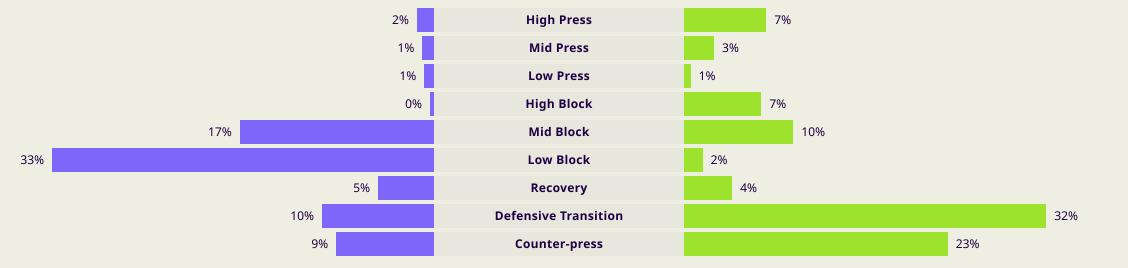








OUT OF POSSESSION





IN POSSESSION

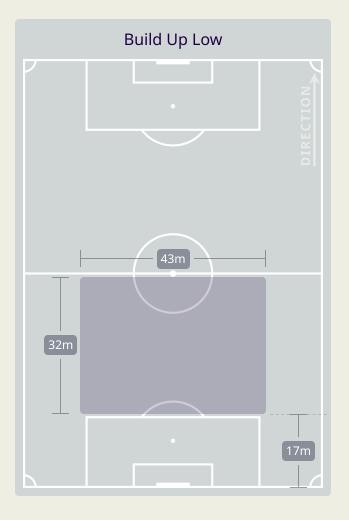


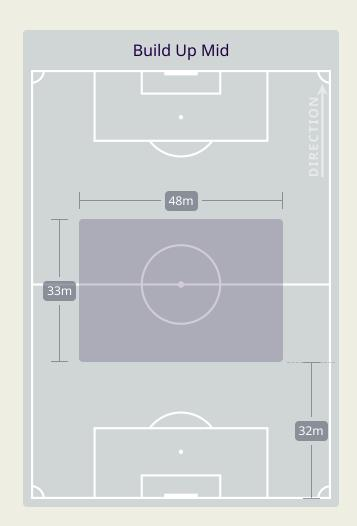


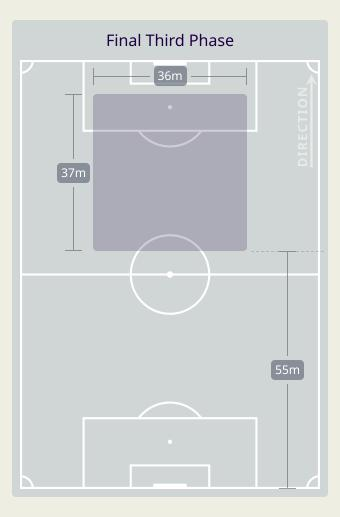
Kyrgyz Republic v Saudi Arabia

In Possession Line Height & Team Length





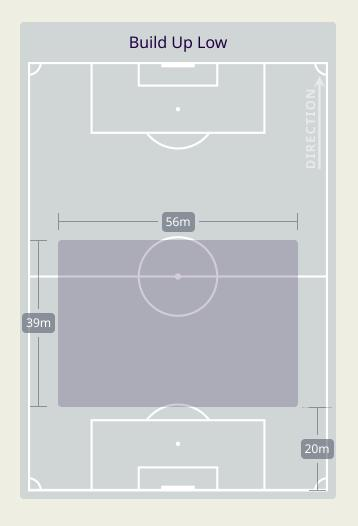


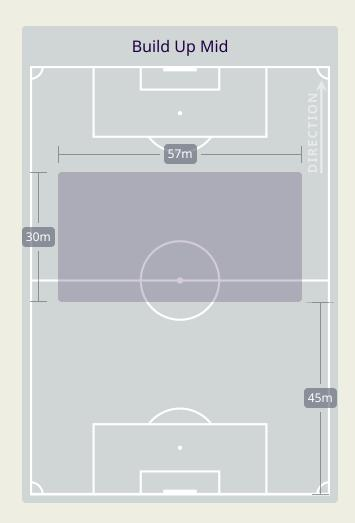


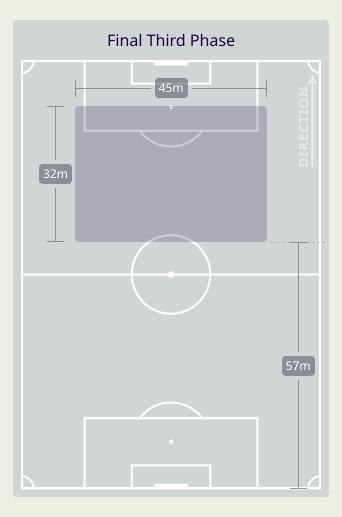
In Possession Line Height & Team Length



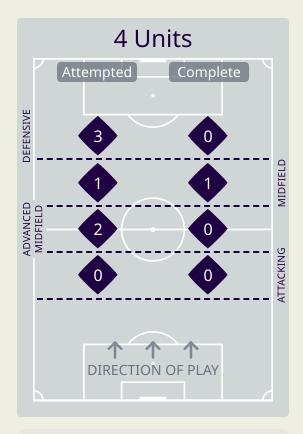












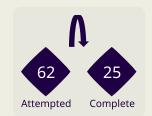
Attempted Line Breaks 6
Inside Shape 5
Outside Shape 1

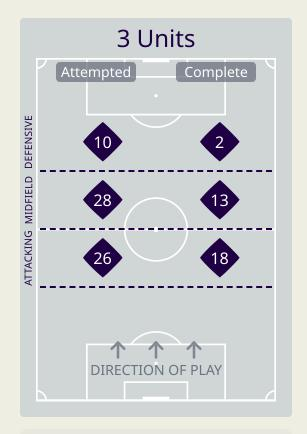
Attempted Line Breaks

94

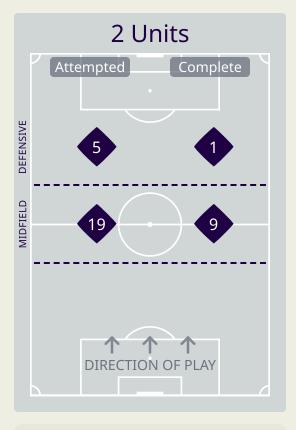






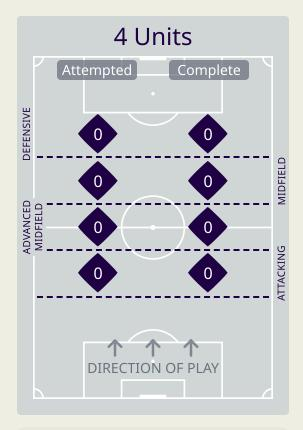


Attempted Line Breaks	64
Inside Shape	45
Outside Shape	19



Attempted Line Breaks	24
Inside Shape	18
Outside Shape	6





Attempted Line Breaks 0
Inside Shape 0
Outside Shape 0

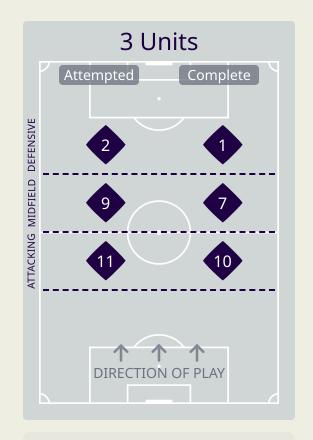
Attempted Line Breaks

147

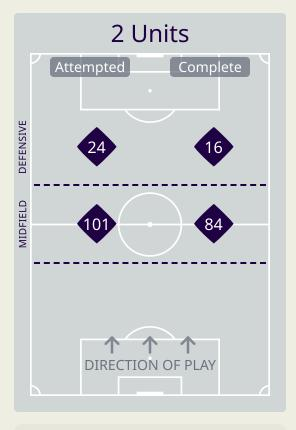








Attempted Line Breaks	22
Inside Shape	12
Outside Shape	10



Attempted Line Breaks	125
Inside Shape	60
Outside Shape	65





					4 Uı	nits			3 Units		2 L	nits		Direction		Di	stribution 1	Гуре
#	Player	Line Breaks Attempted	Line Breaks Completed	Line Break Completion %	Attacking Midfield Line	Midfield Line	Defensive Line	Attacking Line	Midfield Line	Defensive Line	Midfield Line	Defensive Line	Through	Around	Over	Pass	Cross	Ball Progression
1	TOKOTAYEV Erzhan	30	12	40%	1		1	9	14		5		1		29	30		
2	BRAUZMAN Khristiyan	6	2	33%	1			2			3			2	4	6		
3	KOZUBAEV Tamirlan	2	1	50%					1	1					2	2		
5	AKMATOV Aizar	2								2			1	1		2		
9	BATYRKANOV Ernist	3					1		1	1				2	1	3		
10	ALYKULOV Gulzhigit	2	1	50%					1			1	1	1		1		1
11	SAGYNBAYEV Bekzhan	15	9	60%				4	4	2	4	1		4	11	15		
12	ABDURAKHMANOV Odilzhon	5	3	60%				3	1			1	2	1	2	5		
14	MISHCHENKO Aleksandr	12	8	66%		1		4	2	2	3		2	3	7	12		
18	ZHYRGALBEK Kairat	7	2	28%			1	2	1		2	1	5	1	1	5	1	1
24	MERK Kimi	3	3	100%					1		1	1	1		2	3		
4	KADYRZHANOV Adil	3	1	33%				2		1				1	2	3		
6	SHAMURZAEV Amantur	2	1	50%					2				1		1	2		
15	MERK Kai	1									1		1			1		
20	DUISHOBEKOV Baktyiar	1	1	100%						1				1		1		
23	STALBEKOV Nurdoolot																	



						4 U	nits			3 Units		2 U	nits		Direction		Di	stribution 1	Туре
#	Player	Line Breaks Attempted	Line Breaks Completed	Line Break Completion %	Attacking Line	Attacking Midfield Line	Midfield Line	Defensive Line	Attacking Line	Midfield Line	Defensive Line	Midfield Line	Defensive Line	Through	Around	Over	Pass	Cross	Ball Progression
22	AHMED ALKASSAR	2	2	100%					1	1					1	1	2		
4	ALI LAJAMI	11	8	72%					3	2		6		2	4	5	11		
5	ALI ALBULAYHI	15	15	100%					4	1		10		1	13	1	15		
8	ABDULELAH ALMALKI	10	9	90%					1			8	1	3	6	1	10		
9	FERAS ALBRIKAN	2										1	1	1		1	2		
10	SALEM ALDAWSARI	6	4	66%								4	2	3	2	1	6		
12	SAUD ABDULHAMID	9	5	55%						1	1	4	3	1	4	4	6	2	1
16	SAMI ALNAJI	5	3	60%						1		2	2	2	2	1	5		
17	HASSAN ALTAMBAKTI	13	12	92%					2	1		10		2	10	1	13		
23	MOHAMED KANNO	31	26	83%							1	28	2	10	17	4	31		
25	MOHAMMED ALBURAYK	20	16	80%						1		12	7	2	11	7	14	6	
7	MUKHTAR ALI	6	4	66%						1		3	2	1	2	3	5	1	
11	SALEH ALSHEHRI	3										2	1	1	2		2		1
18	ABDULRAHMAN GHAREEB	6	6	100%								3	3		6		6		
20	ABDULLAH RADIF																		
26	FAISAL ALGHAMDI	8	8	100%								8			6	2	6	2	

Passing Networks





# Passes From \downarrow to \rightarrow	TOKOTAYEV Erzhan	BRAUZMAN Khristiyan	KOZUBAEV Tamirlan	AKMATOV Aizar	BATYRKANOV Ernist	ALYKULOV Gulzhigit	SAGYNBAYEV Bekzhan	ABDURAKHMANOV Odilzhon	MISHCHENKO Aleksandr	ZHYRGALBEK Kairat	MERK Kimi	KADYRZHANOV Adil	SHAMURZAEV Amantur	MERK Kai	DUISHOBEKOV Baktyiar	STALBEKOV Nurdoolot
1 TOKOTAYEV Erzhan		1	1		2			3	1	1			2	1	1	
2 BRAUZMAN Khristiyan	2		0					2	3						1	
3 KOZUBAEV Tamirlan	2	0		1	0	1	2	1								
5 AKMATOV Aizar			1		0											
9 BATYRKANOV Ernist						2	1	2	2	2	1					
10 ALYKULOV Gulzhigit					2		3	1			1					
11 SAGYNBAYEV Bekzhan	1		2		3	3		1			1					1
12 ABDURAKHMANOV Odilzhon		3	1		2	2	5		2	2	1					
14 MISHCHENKO Aleksandr		4			2		1			4				2	1	
18 ZHYRGALBEK Kairat		1			1			3	4		0	0				
24 MERK Kimi			1	1	1		2	3	1	0		0				
4 KADYRZHANOV Adil									2				1	1	1	
6 SHAMURZAEV Amantur														0	2	
15 MERK Kai												2	0		1	
20 DUISHOBEKOV Baktyiar							1		1			1		1		1
23 STALBEKOV Nurdoolot															0	

Top 5 Player to Player Passers									
Player	Passed To	% of Total Team Passes							
ABDURAKHMANOV Odilzhon	SAGYNBAYEV Bekzhan	4.1%							
MISHCHENKO Aleksandr	ZHYRGALBEK Kairat	3.3%							
MISHCHENKO Aleksandr	BRAUZMAN Khristiyan	3.3%							
ZHYRGALBEK Kairat	MISHCHENKO Aleksandr	3.3%							
TOKOTAYEV Erzhan	ABDURAKHMANOV Odilzhon	2.4%							

Passing Networks

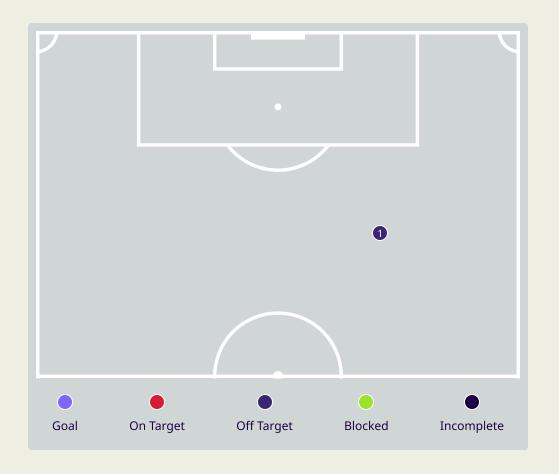



# Passes From \bigvee to \longrightarrow	AHMED ALKASSAR	ALI LAJAMI	ALI ALBULAYHI	ABDULELAH ALMALKI	FERAS ALBRIKAN	SALEM ALDAWSARI	SAUD ABDULHAMID	SAMI ALNAJI	HASSAN ALTAMBAKTI	MOHAMED KANNO	MOHAMMED ALBURAYK	MUKHTAR ALI	SALEH ALSHEHRI	ABDULRAHMAN GHAREEB	ABDULLAH RADIF	FAISAL ALGHAMDI
22 AHMED ALKASSAR		7	5						3	1		1		1		
4 ALI LAJAMI	2		14	7		2	3	3	9	6	2		1			
5 ALI ALBULAYHI	3	5		6	2	5		1	3	13	18	3		2		1
8 ABDULELAH ALMALKI		5	4		4	1	4	8	10	16	1					
9 FERAS ALBRIKAN			1	2		1	1	1		3	3					
10 SALEM ALDAWSARI		2	7	3	4		1			10	7					
12 SAUD ABDULHAMID		1	1	3		3		6	8	4	1	4		2		3
16 SAMI ALNAJI				6		1	9		4	2	2					
17 HASSAN ALTAMBAKTI	2	17	2	5	1		8	6		5						
23 MOHAMED KANNO		2	5	13	1	10	7	4	5		16	6	4	6		1
25 MOHAMMED ALBURAYK		1	5	2	3	15	1	2		9		3		9		
7 MUKHTAR ALI	1		3				2			6	2		0	3		12
11 SALEH ALSHEHRI			1			1						2		1		2
18 ABDULRAHMAN GHAREEB				1						6	6	2	1		2	2
20 ABDULLAH RADIF				1										0		0
26 FAISAL ALGHAMDI		1					4			1	4	5	1	2		

Top 5 Player to Player Passers										
Player	Passed To	% of Total Team Passes								
ALI ALBULAYHI	MOHAMMED ALBURAYK	3.3%								
HASSAN ALTAMBAKTI	ALI LAJAMI	3.2%								
ABDULELAH ALMALKI	MOHAMED KANNO	3%								
MOHAMED KANNO	MOHAMMED ALBURAYK	3%								
MOHAMMED ALBURAYK	SALEM ALDAWSARI	2.8%								







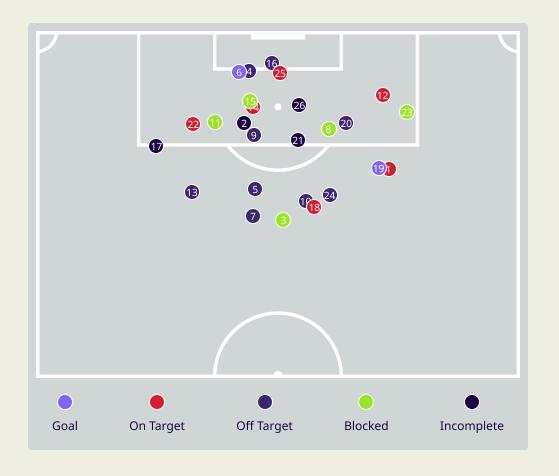


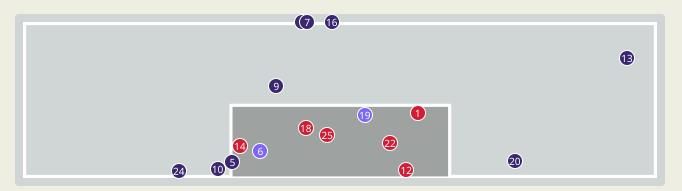
Key	Outcome	Shots
•	Goals	0
•	On Target	0
•	Off Target	1
	Blocked	0
•	Incomplete	0



Time	Player	Outcome	Body Part	Delivery Type
48	12 ABDURAKHMANOV Odilzhon	Off Target	Right Foot	Loose Ball







Key	Outcome	Shots
•	Goals	2
	On Target	6
•	Off Target	9
•	Blocked	5
•	Incomplete	4

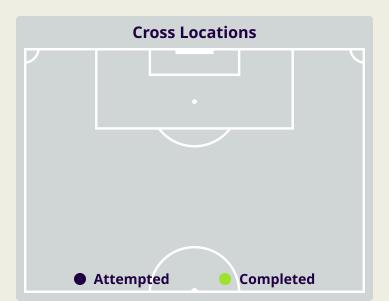



Time	Player	Outcome	Body Part	Delivery Type
10	25 MOHAMMED ALBURAYK	On Target - Saved	Right Foot	Freekick
15	9 FERAS ALBRIKAN	Incomplete	Left Foot	Loose Ball
21	23 MOHAMED KANNO	Incomplete - Blocked	Right Foot	Pass
26	9 FERAS ALBRIKAN	Off Target	Head	Cross
34	8 ABDULELAH ALMALKI	Off Target	Right Foot	Pass
34	23 MOHAMED KANNO	On Target - Goal	Right Foot	Cross
36	8 ABDULELAH ALMALKI	Off Target	Right Foot	Loose Ball
43	10 SALEM ALDAWSARI	Incomplete - Blocked	Right Foot	Tackle
46	10 SALEM ALDAWSARI	Off Target	Right Foot	Loose Ball
55	23 MOHAMED KANNO	Off Target	Right Foot	Interception
56	11 SALEH ALSHEHRI	Incomplete - Blocked	Left Foot	Loose Ball
59	11 SALEH ALSHEHRI	On Target - Saved	Right Foot	Other
67	23 MOHAMED KANNO	Off Target	Right Foot	Pass
71	23 MOHAMED KANNO	On Target - Saved	Head	Corner
75	11 SALEH ALSHEHRI	Incomplete - Blocked	Right Foot	Cross
77	11 SALEH ALSHEHRI	Off Target	Head	Cross
80	25 MOHAMMED ALBURAYK	Incomplete - Defensive Event	Right Foot	Corner



Time	Player	Outcome	Body Part	Delivery Type
80	7 MUKHTAR ALI	On Target - Saved	Right Foot	Pass
83	26 FAISAL ALGHAMDI	On Target - Goal	Right Foot	Pass
85	11 SALEH ALSHEHRI	Off Target	Left Foot	Loose Ball
90	18 ABDULRAHMAN GHAREEB	Incomplete - Referee Event	Right Foot	Freekick
92	18 ABDULRAHMAN GHAREEB	On Target - Saved	Right Foot	Pass
92	12 SAUD ABDULHAMID	Incomplete - Blocked	Right Foot	Pass
94	23 MOHAMED KANNO	Off Target	Right Foot	Pass
99	20 ABDULLAH RADIF	On Target - Saved	Head	Freekick
100	11 SALEH ALSHEHRI	Incomplete - Player On Ball Error	Head	Cross

Crosses (Open Play)









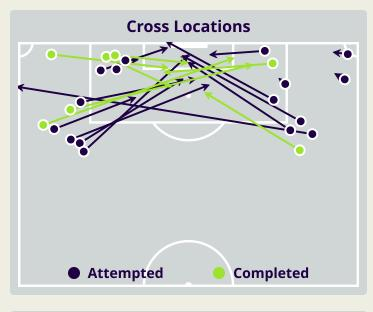
Kyrgyz Republic

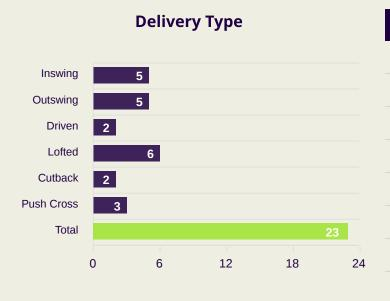


#	Player	Inswing	Outswing	Driven	Lofted	Cutback	Push Cross	Total Attempted
1	TOKOTAYEV Erzhan	0	0	0	0	0	0	0
2	BRAUZMAN Khristiyan							
3	KOZUBAEV Tamirlan							
5	AKMATOV Aizar							
9	BATYRKANOV Ernist							
10	ALYKULOV Gulzhigit							
11	SAGYNBAYEV Bekzhan							
12	ABDURAKHMANOV Odilzhon							
14	MISHCHENKO Aleksandr							
18	ZHYRGALBEK Kairat							
24	MERK Kimi							
4	KADYRZHANOV Adil							
6	SHAMURZAEV Amantur							
15	MERK Kai							
20	DUISHOBEKOV Baktyiar							
23	STALBEKOV Nurdoolot							

Crosses (Open Play)







Cross Zones						
	5		4			
8				6		



	_							
#	Player	Inswing	Outswing	Driven	Lofted	Cutback	Push Cross	Total Attempted
22	AHMED ALKASSAR							
4	ALI LAJAMI							
5	ALI ALBULAYHI							
8	ABDULELAH ALMALKI							
9	FERAS ALBRIKAN							
10	SALEM ALDAWSARI							
12	SAUD ABDULHAMID		1	1	3			5
16	SAMI ALNAJI		2			1		3
17	HASSAN ALTAMBAKTI							
23	MOHAMED KANNO							
25	MOHAMMED ALBURAYK	4	1		2	1	1	9
7	MUKHTAR ALI	1						1
11	SALEH ALSHEHRI							
18	ABDULRAHMAN GHAREEB			1				1
20	ABDULLAH RADIF						2	2
26	FAISAL ALGHAMDI		1		1			2

Offering to Receive







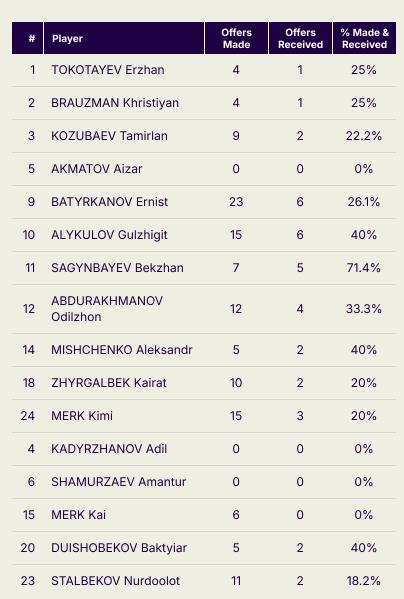


126
Total Offers Made





Offers Made Outside Shape

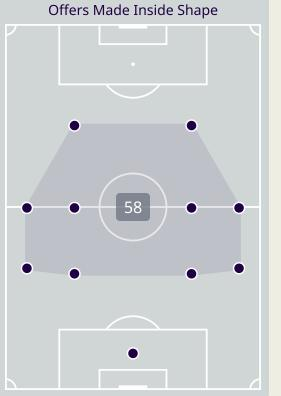




Offers Made in Middle Third

Offers Made in Defensive Third







Offering to Receive

Saudi Arabia

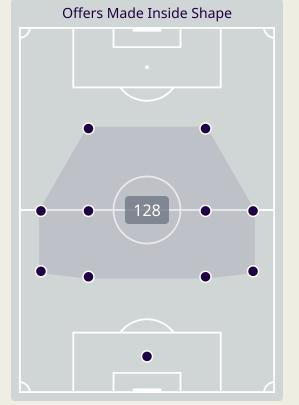














#	Player	Offers Made	Offers Received	% Made & Received
22	AHMED ALKASSAR	0	0	0%
4	ALI LAJAMI	5	0	0%
5	ALI ALBULAYHI	8	5	62.5%
8	ABDULELAH ALMALKI	9	4	44.4%
9	FERAS ALBRIKAN	17	3	17.6%
10	SALEM ALDAWSARI	26	16	61.5%
12	SAUD ABDULHAMID	32	8	25%
16	SAMI ALNAJI	38	11	28.9%
17	HASSAN ALTAMBAKTI	7	4	57.1%
23	MOHAMED KANNO	25	6	24%
25	MOHAMMED ALBURAYK	34	12	35.3%
7	MUKHTAR ALI	0	0	0%
11	SALEH ALSHEHRI	28	6	21.4%
18	ABDULRAHMAN GHAREEB	5	3	60%
20	ABDULLAH RADIF	13	2	15.4%
26	FAISAL ALGHAMDI	2	1	50%

15
Offers Made in Defensive Third

Offers Made in Middle Third

Movement to Receive

Kyrgyz Republic



Movement Types by Phase

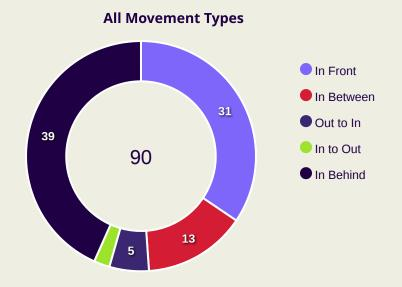


Progression Phase



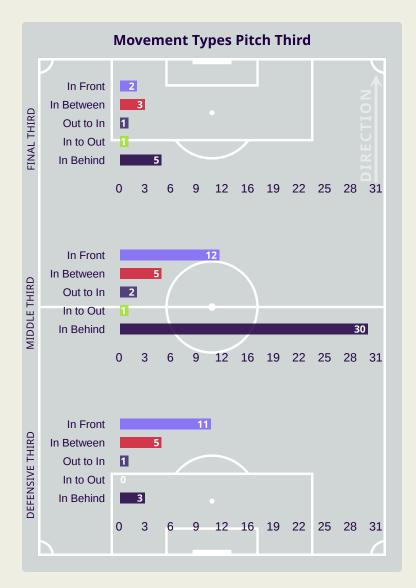
Build Up Phase





Top Ranked Players

Туре	Player	Movements
In Front	12 ABDURAKHMANOV Odilzhon	9
In Between	24MERK Kimi	4
Out to In	9 BATYRKANOV Ernist	2
In to Out	9 BATYRKANOV Ernist	1
In Behind	9 BATYRKANOV Ernist	11



Movement to Receive

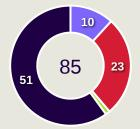
Saudi Arabia



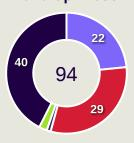
Movement Types by Phase

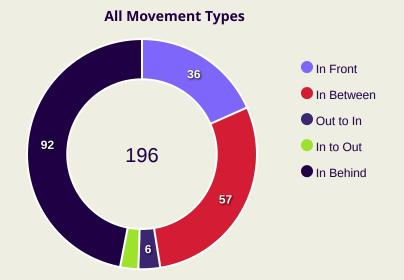


Progression Phase



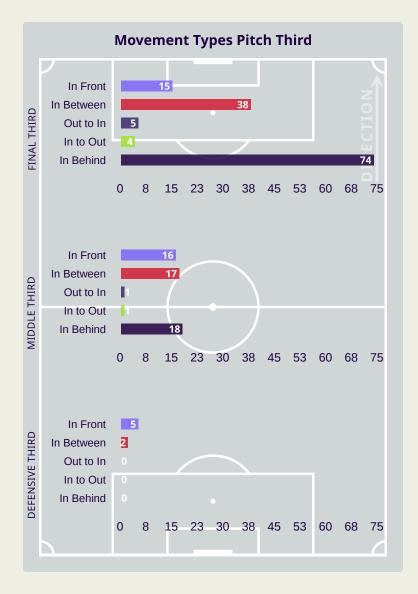
Build Up Phase





Top Ranked Players

Туре	Player	Movements
In Front	10 SALEM ALDAWSARI	10
In Between	16 SAMI ALNAJI	14
Out to In	16 SAMI ALNAJI	2
In to Out	16 SAMI ALNAJI	3
In Behind	12 SAUD ABDULHAMID	24





OUT OF POSSESSION





Kyrgyz Republic v Saudi Arabia

Defensive Actions

Kyrgyz Republic



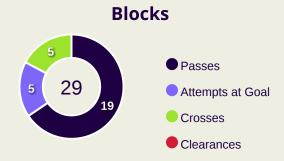




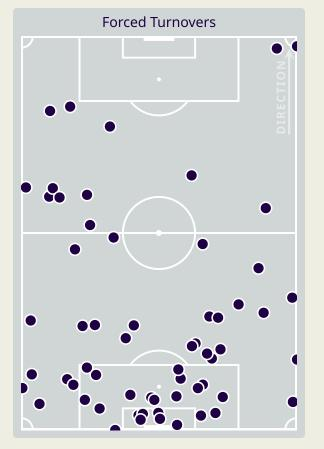


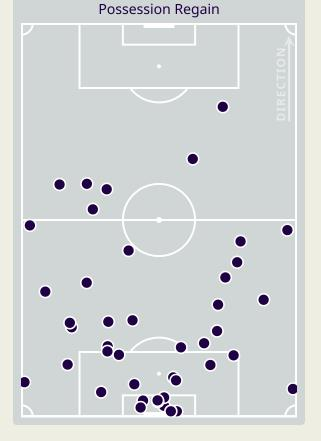


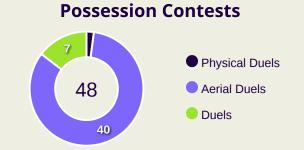












Most Possession Regains TOKOTAYEV Erzhan GOALKEEPER

#	Player	Total Possession Regains
1	TOKOTAYEV Erzhan	8
2	BRAUZMAN Khristiyan	4
3	KOZUBAEV Tamirlan	4
5	AKMATOV Aizar	
9	BATYRKANOV Ernist	1
10	ALYKULOV Gulzhigit	5
11	SAGYNBAYEV Bekzhan	7
12	ABDURAKHMANOV Odilzhon	
14	MISHCHENKO Aleksandr	3
18	ZHYRGALBEK Kairat	5
24	MERK Kimi	4
4	KADYRZHANOV Adil	1
6	SHAMURZAEV Amantur	1
15	MERK Kai	1
20	DUISHOBEKOV Baktyiar	3
23	STALBEKOV Nurdoolot	

Defensive Actions

Forced

Turnovers







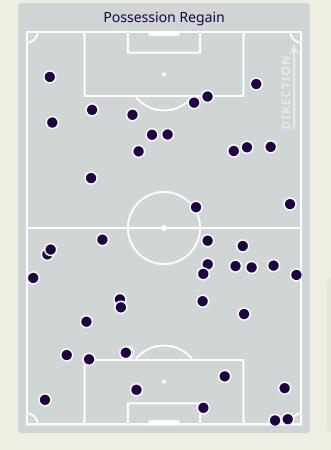


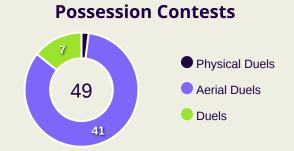






Forced Tur	novers
	DIRECTION



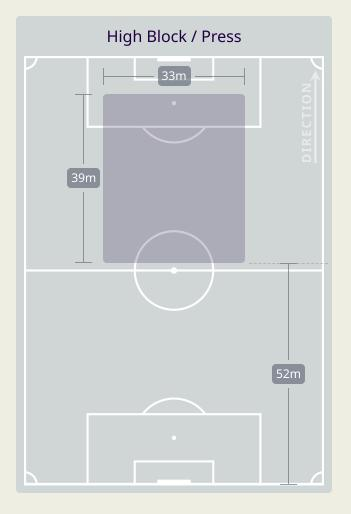


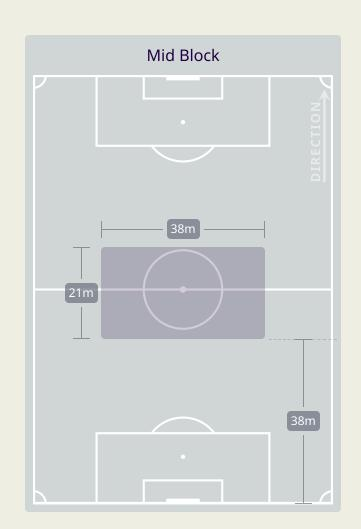
Most Possession Regains ALI LAJAMI CENTRE BACK

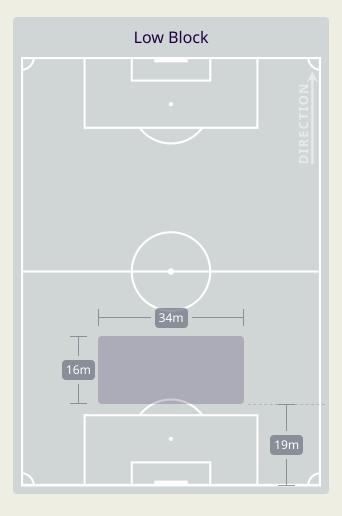
#	Player	Total Possession Regains
22	AHMED ALKASSAR	3
4	ALI LAJAMI	8
5	ALI ALBULAYHI	7
8	ABDULELAH ALMALKI	5
9	FERAS ALBRIKAN	1
10	SALEM ALDAWSARI	2
12	SAUD ABDULHAMID	5
16	SAMI ALNAJI	3
17	HASSAN ALTAMBAKTI	1
23	MOHAMED KANNO	6
25	MOHAMMED ALBURAYK	7
7	MUKHTAR ALI	2
11	SALEH ALSHEHRI	
18	ABDULRAHMAN GHAREEB	
20	ABDULLAH RADIF	
26	FAISAL ALGHAMDI	1

Defensive Line Height & Team Length





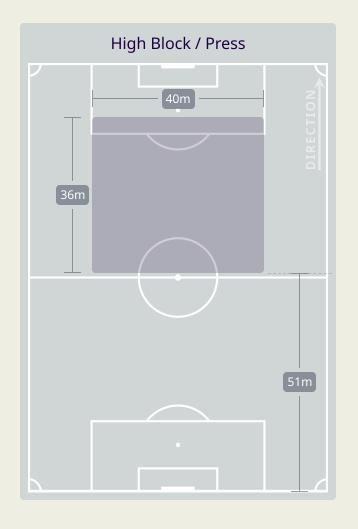


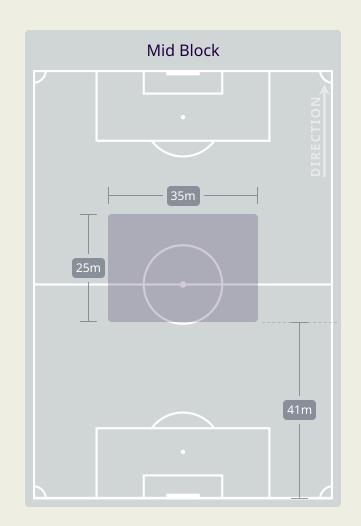


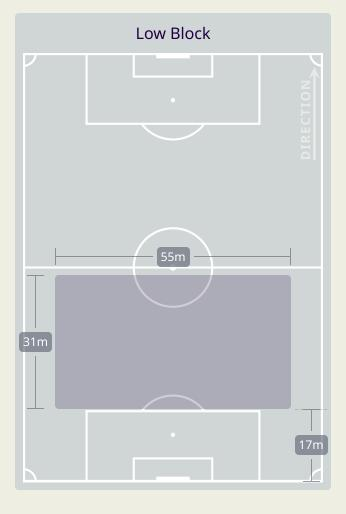
Defensive Line Height & Team Length











Defensive Pressure



Kyrgyz Republic







222	Total Pressures	105
55	Direct Pressures	36
1.11s	Avg Pressure Duration	1.43s
61	Forced Turnovers	40
14.84s	Ball Recovery Time	6.03s
79	Pushing on into Pressing	39
240	Pushing on	93
33	Pressing Direction Inside	13
124	Pressing Direction Outside	53

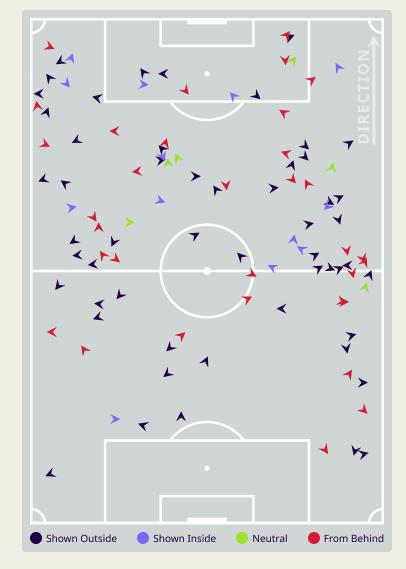
Most Direct Pressures

13

ZHYRGALBEK Kairat
RIGHT WINGER

Most Direct Pressures

5
ABDULELAH ALMALKI
RIGHT CENTRE MIDFIELD





GOALKEEPING





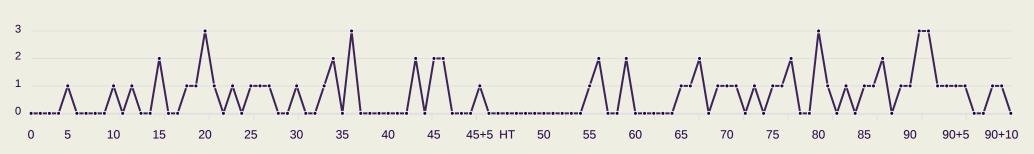
Kyrgyz Republic v Saudi Arabia

Goalkeeping Involvement



Kyrgyz Republic

Kyrgyz Republic GK Involvement Timeline

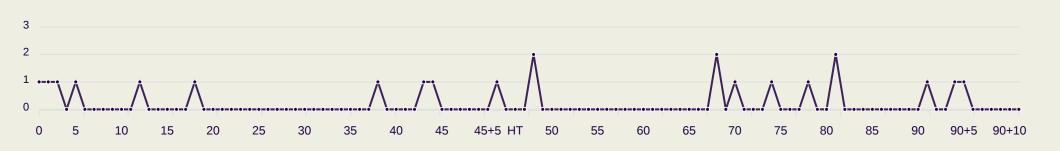






Saudi Arabia

Saudi Arabia GK Involvement Timeline

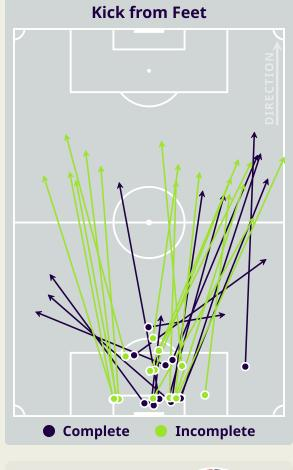


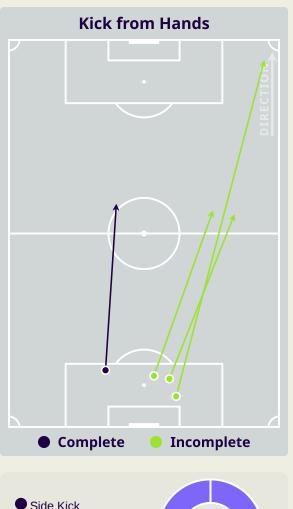


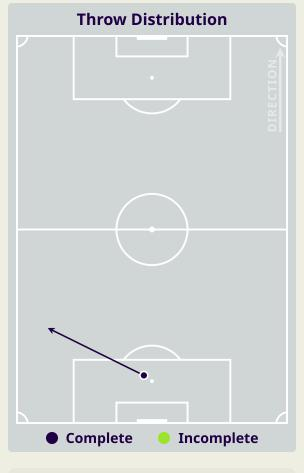
Goalkeeping Distribution

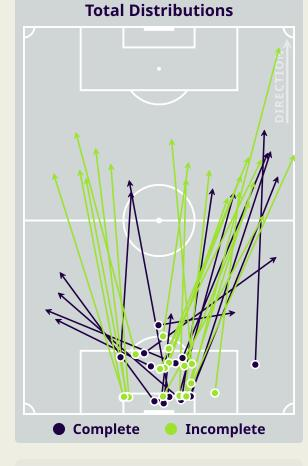


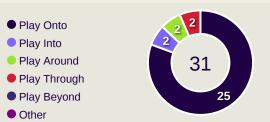










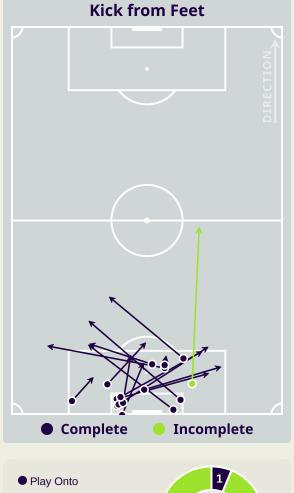




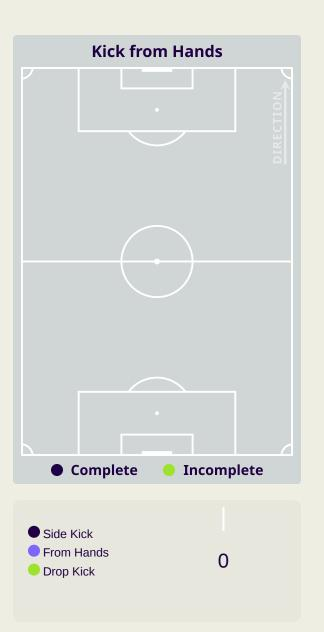


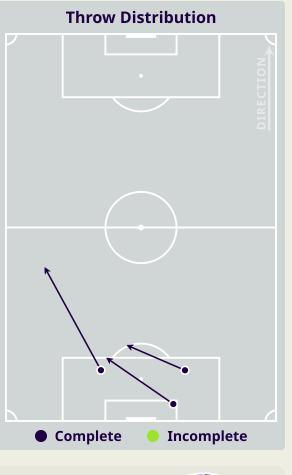


Goalkeeping Distribution










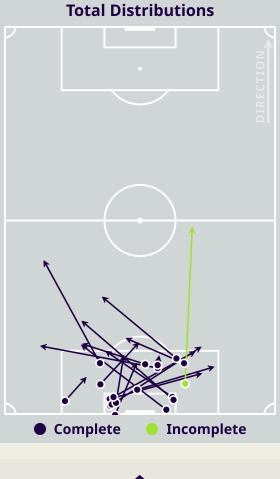
Over Arm

Under Arm

Side Arm

Chest



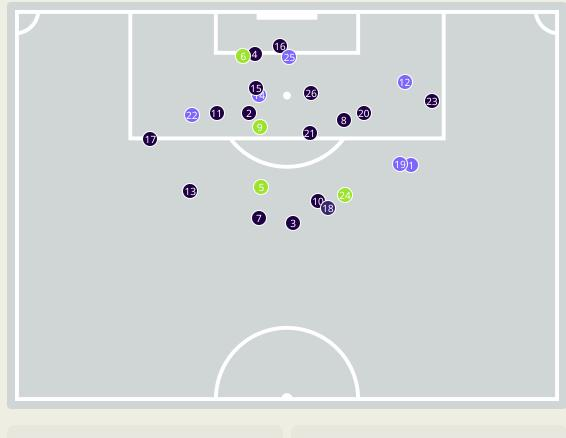




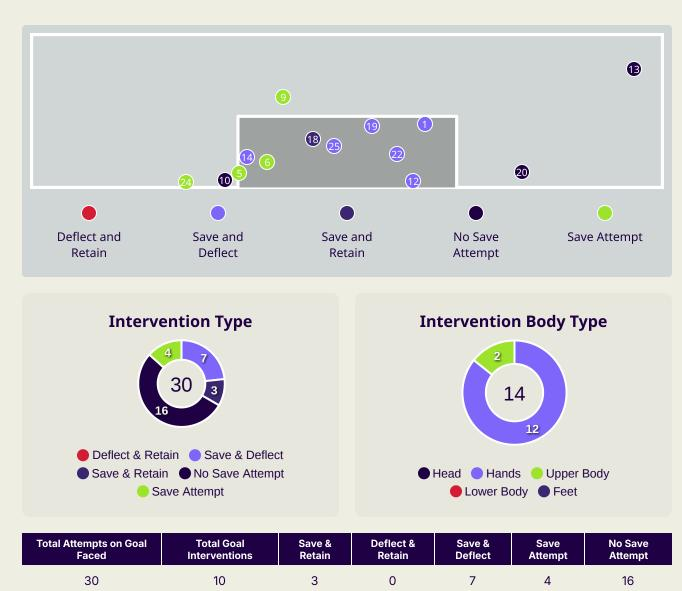
Goal Prevention





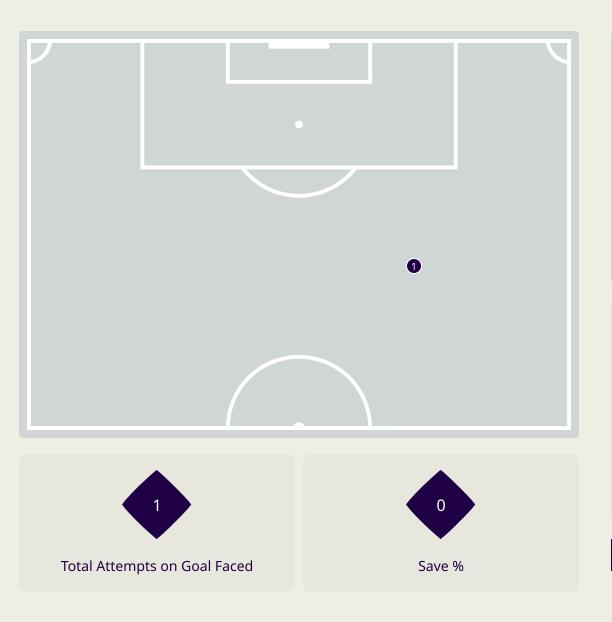


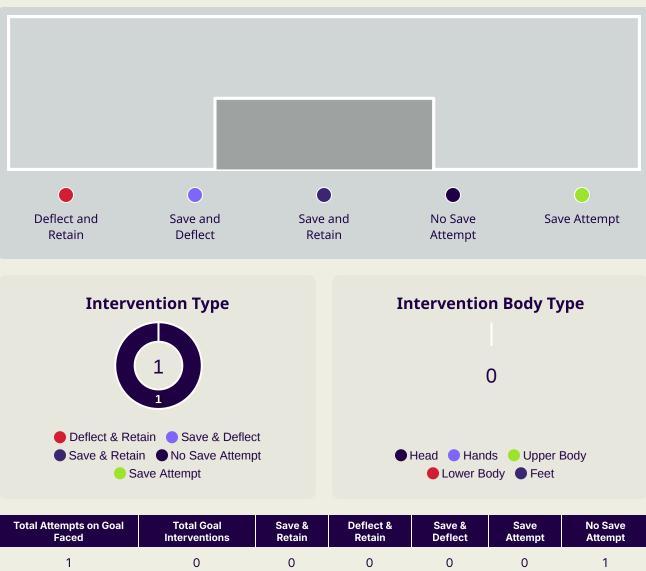




Goal Prevention






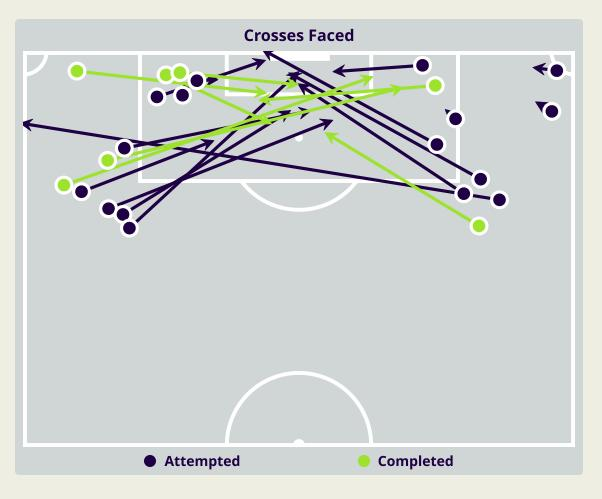


Aerial Control










Delivery Types Faced

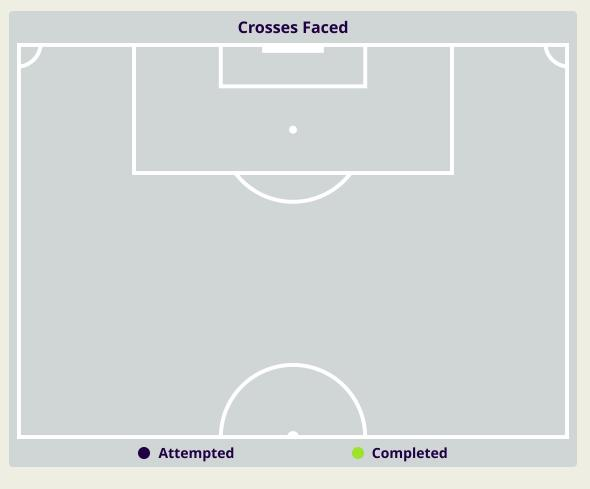
Total	In Swing	Out Swing	Driven	Lofted	Cutback	Push	
30	8	8	2	7	2	3	

Aerial Control

Saudi Arabia







Delivery Types Faced

Total	In Swing	Out Swing	Driven	Lofted	Cutback	Push	
1		1					



SET PLAYS





Set Plays



Free Kicks	
Туре	Total
Direct	15
Direct (on target)	
Direct (off target)	
Indirect	1

Kyrgyz Republic



Corners									
Delivery Type	From Left Side	From Right Side	Total						
Direct to Area									
Short									
Edge of Penalty Area									

Corne	ers
Delivery Style	Total
Inswing	
Outswing	
Driven	

Set Plays



Free Kicks						
Туре	Total					
Direct	14					
Direct (on target)	1					
Direct (off target)						
Indirect	3					



Corners									
Delivery Type	From Left Side	From Right Side	Total						
Direct to Area	2	3	5						
Short	2	1	3						
Edge of Penalty Area									

Corners	
Delivery Style	Total
Inswing	2
Outswing	3
Driven	



INDIVIDUAL DATA IN POSSESSION





In Possession - Distributions





#	Player	Passes Attempted	Passes Completed	Pass Completion %	Switches of Play	Crosses Attempted	Crosses Completed	Line Breaks Attempted	Line Breaks Completed	Line Break Completion %	Ball Progressions	Take Ons	Step Ins	Attempts at Goal	Goals
1	TOKOTAYEV Erzhan	36	16	44%	0	0	0	30	12	40%	0	0	0	0	0
2	BRAUZMAN Khristiyan	15	8	53%	1			6	2	33%					
3	KOZUBAEV Tamirlan	8	7	88%				2	1	50%					
5	AKMATOV Aizar	4	1	25%				2							
9	BATYRKANOV Ernist	18	10	56%				3							
10	ALYKULOV Gulzhigit	8	7	88%				2	1	50%	1	1			
11	SAGYNBAYEV Bekzhan	28	18	64%				15	9	60%					
12	ABDURAKHMANOV Odilzhon	23	18	78%				5	3	60%	1		1	1	
14	MISHCHENKO Aleksandr	28	21	75%				12	8	66%					
18	ZHYRGALBEK Kairat	17	9	53%		1		7	2	28%	3	2	1		
24	MERK Kimi	10	9	90%				3	3	100%					
4	KADYRZHANOV Adil	7	5	71%				3	1	33%					
6	SHAMURZAEV Amantur	4	2	50%				2	1	50%					
15	MERK Kai	5	3	60%				1							
20	DUISHOBEKOV Baktyiar	7	5	71%				1	1	100%					
23	STALBEKOV Nurdoolot														

In Possession - Offers & Receptions





			Offer movement types								
#	Player	Total Offers	In Front	In Between	Out to In	In to Out	In Behind	No Movement	Offers Received		
1	TOKOTAYEV Erzhan	4						4	1		
2	BRAUZMAN Khristiyan	4	1					3	1		
3	KOZUBAEV Tamirlan	9	1	1				7	2		
5	AKMATOV Aizar										
9	BATYRKANOV Ernist	23	3	3	2	1	11	3	6		
10	ALYKULOV Gulzhigit	15	5			1	4	5	6		
11	SAGYNBAYEV Bekzhan	7	3				1	3	5		
12	ABDURAKHMANOV Odilzhon	12	9	2			1		4		
14	MISHCHENKO Aleksandr	5	2					3	2		
18	ZHYRGALBEK Kairat	10			1		7	2	2		
24	MERK Kimi	15	7	4	2		2		3		
4	KADYRZHANOV Adil										
6	SHAMURZAEV Amantur										
15	MERK Kai	6					5	1			
20	DUISHOBEKOV Baktyiar	5		3				2	2		
23	STALBEKOV Nurdoolot	11					8	3	2		

In Possession - Distributions



#	Player	Passes Attempted	Passes Completed	Pass Completion %	Switches of Play	Crosses Attempted	Crosses Completed	Line Breaks Attempted	Line Breaks Completed	Line Break Completion %	Ball Progressions	Take Ons	Step Ins	Attempts at Goal	Goals
22	AHMED ALKASSAR	19	18	95%	0	0	0	2	2	100%	0	0	0	0	0
4	ALI LAJAMI	56	50	89%				11	8	72%					
5	ALI ALBULAYHI	64	63	98%	1			15	15	100%					
8	ABDULELAH ALMALKI	58	53	91%	1			10	9	90%	1	1		2	
9	FERAS ALBRIKAN	17	13	76%				2						2	
10	SALEM ALDAWSARI	40	34	85%		1		6	4	66%				2	
12	SAUD ABDULHAMID	54	43	80%	1	5	1	9	5	55%	2	2		1	
16	SAMI ALNAJI	36	25	69%	1	6	1	5	3	60%					
17	HASSAN ALTAMBAKTI	50	47	94%				13	12	92%	1		1		
23	MOHAMED KANNO	89	81	91%				31	26	83%	1		1	6	1
25	MOHAMMED ALBURAYK	63	55	87%	1	11	5	20	16	80%	1	1		2	
7	MUKHTAR ALI	31	30	97%		1		6	4	66%				1	
11	SALEH ALSHEHRI	10	7	70%				3			1	1		6	
18	ABDULRAHMAN GHAREEB	22	21	95%		1		6	6	100%				2	
20	ABDULLAH RADIF	2	2	100%		2								1	
26	FAISAL ALGHAMDI	20	18	90%		3	3	8	8	100%	2	1	1	1	1

In Possession - Offers & Receptions





			Offer movement types								
#	Player	Total Offers	In Front	In Between	Out to In	In to Out	In Behind	No Movement	Offers Received		
22	AHMED ALKASSAR	0	0	0	0	0	0	0	0		
4	ALI LAJAMI	5						5			
5	ALI ALBULAYHI	8	1					7	5		
8	ABDULELAH ALMALKI	9	4	1	1			3	4		
9	FERAS ALBRIKAN	17		10	1		5	1	3		
10	SALEM ALDAWSARI	26	10	6	1		4	5	16		
12	SAUD ABDULHAMID	32		3			24	5	8		
16	SAMI ALNAJI	38	4	14	2	3	10	5	11		
17	HASSAN ALTAMBAKTI	7	4					3	4		
23	MOHAMED KANNO	25	9	7			5	4	6		
25	MOHAMMED ALBURAYK	34			1	1	21	11	12		
7	MUKHTAR ALI										
11	SALEH ALSHEHRI	28	3	11			13	1	6		
18	ABDULRAHMAN GHAREEB	5				1	2	2	3		
20	ABDULLAH RADIF	13	1	5			6	1	2		
26	FAISAL ALGHAMDI	2					2		1		



INDIVIDUAL DATA OUT OF POSSESSION





Out of Possession





#	Player	Tackles Made / Won	Blocks	Interceptions	Pressing Direct	Pressing Indirect	Duels Won - Aerial	Duels Won - Physical	Possession Contests won	Clearances	Loose Ball Receptions	Pushing On	Pushing On into Pressing	Possession Regains	Possession Interrupted
1	TOKOTAYEV Erzhan	0 / 0	0	0	0	0	0	0	0	0	0	0	0	8	0
2	BRAUZMAN Khristiyan	2 / 0	2		3	3	1		1	7	2	16	5	4	6
3	KOZUBAEV Tamirlan	3 / 0	9		4	4	2		2	7	4	37	6	4	11
5	AKMATOV Aizar								1			3			
9	BATYRKANOV Ernist	2 / 0	1		5	13	3		4	2	3	13	2	1	1
10	ALYKULOV Gulzhigit	2 / 0	2	3	3	16			1	2	3	17	9	5	1
11	SAGYNBAYEV Bekzhan	6 / 0	4	1	7	4	1		1	8	3	7	3	7	8
12	ABDURAKHMANOV Odilzhon	3 / 0	2	1	5	24	1		2	4	8	20	10		6
14	MISHCHENKO Aleksandr	1/0	1	2	1	17				5	2	41	4	3	4
18	ZHYRGALBEK Kairat	7 / 1	3	2	13	17	1		1		5	22	13	5	2
24	MERK Kimi	5 / 1	2		7	27	1		1	2	2	34	12	4	3
4	KADYRZHANOV Adil	1/1			1	7				1	2	4	1	1	1
6	SHAMURZAEV Amantur	3 / 0	1		2	2				2	1	2		1	3
15	MERK Kai			1		8	1		1		1	10	7	1	
20	DUISHOBEKOV Baktyiar	1/0	2		1	12				2	2	10	4	3	2
23	STALBEKOV Nurdoolot	2 / 0			3	13	1		1	1	2	4	3		2

Out of Possession



#	Player	Tackles Made / Won	Blocks	Interceptions	Pressing Direct	Pressing Indirect	Duels Won - Aerial	Duels Won - Physical	Possession Contests won	Clearances	Loose Ball Receptions	Pushing On	Pushing On into Pressing	Possession Regains	Possession Interrupted
22	AHMED ALKASSAR	0 / 0	0	0	0	0	0	0	0	0	2	0	0	3	0
4	ALI LAJAMI	2/0		2	3	4	6		6	1	6	8	5	8	1
5	ALI ALBULAYHI	3 / 1	1	1	3	3	1		1	1	7	3	2	7	1
8	ABDULELAH ALMALKI	4 / 1	3	1	5	6	2		2		7	13	4	5	1
9	FERAS ALBRIKAN	2/0			2	5	3		3	2	4	7	3	1	2
10	SALEM ALDAWSARI	2 / 1	1	1	4	7			1		4	7	4	2	1
12	SAUD ABDULHAMID	4 / 1	1		4	4	4	1	5	2	7	10	5	5	3
16	SAMI ALNAJI	3/0	2	1	4	10	2		2		4	11	5	3	2
17	HASSAN ALTAMBAKTI	2/0	1	1	1	2					3	9	2	1	
23	MOHAMED KANNO	1/0	3	1	2	6	3		3	1	9	6	3	6	2
25	MOHAMMED ALBURAYK	2/0	3	1	2	5	4		5	4	6	4		7	4
7	MUKHTAR ALI	1/1			1						1	1		2	
11	SALEH ALSHEHRI	2/0	1		2	11	1		2		6	10	4		1
18	ABDULRAHMAN GHAREEB	1/0			1	1					1				
20	ABDULLAH RADIF		1			5					2	2	1		
26	FAISAL ALGHAMDI	1/1			2		2		2			2	1	1	



INDIVIDUAL DATA PHYSICAL





Physical Data





#	Player	Total Distance (m)	Zone 1: 0-7 km/h (m)	Zone 2: 7-15 km/h (m)	Zone 3: 15-20 km/h (m)	Zone 4: 20-25 km/h (m)	Zone 5: 25+ km/h (m)	High Speed Runs (Zone 4)	Sprints (Zone 5)	Top Speed (km/h)
1	TOKOTAYEV Erzhan	5722.0	4481.4	1113.6	121.0	6.0				22.5
2	BRAUZMAN Khristiyan	10551.4	4523.5	4265.0	1305.0	414.9	43.0	48.0	5.0	27.3
3	KOZUBAEV Tamirlan	10164.8	4141.9	4333.4	1256.1	365.9	67.5	51.0	6.0	30.8
5	AKMATOV Aizar	962.3	328.0	441.3	143.2	42.5	7.2	7.0	1.0	26.7
9	BATYRKANOV Ernist	8223.5	2463.9	4083.4	1053.3	437.8	185.1	64.0	15.0	29.0
10	ALYKULOV Gulzhigit	8018.4	2922.7	2959.4	1305.9	578.2	252.3	73.0	19.0	32.8
11	SAGYNBAYEV Bekzhan	9341.1	4027.6	3601.2	1125.7	473.8	112.9	60.0	15.0	29.2
12	ABDURAKHMANOV Odilzhon	9180.3	2973.9	3940.5	1739.1	458.7	68.1	59.0	9.0	27.0
14	MISHCHENKO Aleksandr	11322.9	3625.1	5182.6	1776.2	661.7	77.2	86.0	7.0	32.1
18	ZHYRGALBEK Kairat	8342.3	3036.6	2983.9	1236.2	639.2	446.4	84.0	25.0	32.3
24	MERK Kimi	6867.9	2084.3	2920.7	1267.6	502.9	92.5	48.0	8.0	29.4
4	KADYRZHANOV Adil	3307.1	911.1	1368.5	747.3	262.6	17.6	21.0	2.0	25.6
6	SHAMURZAEV Amantur	1419.5	384.8	716.2	233.1	63.6	21.8	9.0	2.0	27.5
15	MERK Kai	3319.8	1065.3	1203.2	599.4	341.1	110.7	27.0	6.0	30.9
20	DUISHOBEKOV Baktyiar	4635.1	1148.0	1859.0	1146.8	427.3	54.0	40.0	5.0	27.1
23	STALBEKOV Nurdoolot	4821.5	1370.5	1660.5	981.5	561.5	247.4	59.0	17.0	31.7

Physical Data



#	Player	Total Distance (m)	Zone 1: 0-7 km/h (m)	Zone 2: 7-15 km/h (m)	Zone 3: 15-20 km/h (m)	Zone 4: 20-25 km/h (m)	Zone 5: 25+ km/h (m)	High Speed Runs (Zone 4)	Sprints (Zone 5)	Top Speed (km/h)
22	AHMED ALKASSAR	4275.0	3571.9	615.0	69.9	18.2				22.4
4	ALI LAJAMI	9450.0	4432.2	3416.2	1041.3	436.1	124.1	55.0	13.0	30.3
5	ALI ALBULAYHI	10226.3	4848.1	3652.2	1169.9	403.5	152.6	49.0	13.0	30.0
8	ABDULELAH ALMALKI	8807.0	3083.8	3543.4	1519.7	590.6	69.5	61.0	6.0	27.7
9	FERAS ALBRIKAN	8167.8	3279.8	3454.2	938.6	368.8	126.4	51.0	8.0	33.5
10	SALEM ALDAWSARI	7518.8	2997.0	2664.1	1083.0	588.6	186.2	83.0	18.0	32.7
12	SAUD ABDULHAMID	10836.2	4061.6	3894.7	1545.3	805.8	528.8	112.0	34.0	32.6
16	SAMI ALNAJI	8268.9	2342.6	3900.5	1312.6	596.2	117.0	73.0	11.0	29.0
17	HASSAN ALTAMBAKTI	5854.6	2241.8	2300.8	948.7	293.7	69.6	35.0	7.0	30.1
23	MOHAMED KANNO	10414.4	4786.7	3687.9	1353.7	419.2	166.9	61.0	14.0	31.9
25	MOHAMMED ALBURAYK	11750.6	3494.8	5127.1	1929.0	942.3	257.4	101.0	21.0	31.4
7	MUKHTAR ALI	2485.6	840.8	1060.4	505.4	75.4	3.6	9.0	1.0	25.8
11	SALEH ALSHEHRI	4882.9	1733.8	2195.7	714.3	209.3	29.8	24.0	4.0	29.6
18	ABDULRAHMAN GHAREEB	3578.2	1258.3	1592.2	488.5	174.3	64.9	22.0	4.0	32.8
20	ABDULLAH RADIF	3603.5	1364.6	1503.6	522.3	187.3	25.7	30.0	4.0	29.1
26	FAISAL ALGHAMDI	2885.2	870.3	1350.3	406.9	192.8	64.9	23.0	4.0	30.2

