





Syria 1 - 0 India

Group B - Match 28 23 January 2024 14:30 Kick Off Al Bayt Stadium



POST MATCH SUMMARY REPORT

Match Summary - Teams



Syria

STARTING

- GK MADANIEH Ahmad (C)
- **OUSOU Aiham**
- DF ALAJAAN Mouaiad
- MF HAM Ezequiel
- FW SABBAG Pablo **45**'
- RAMADAN Ammar 469'
- KROUMA Thaer
- MF ELIAS Jalil
- MF HESAR Ibrahim
- DF OUES Ampntoul 26'
- FW ALASWAD Mahmood **4** 82'

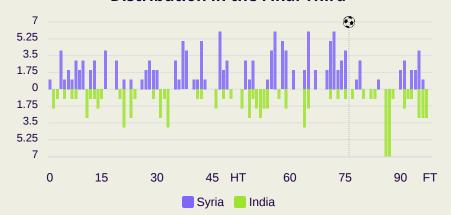
SUBSTITUTES

- GK ALMA Ibrahim
- **GK** MOUSA Taha
- **GK SARRAF Maksim**
- DF ALMIDANI Amr
- DF JENIAT Amro
- FW KHRBIN Omar **1** 45' **3** 76' **7**7'
- MF HMEISHEH Kamel
- FW DALI Alaa Aldin 69'
- MOHAMMAD ALMARMOUR
- MF MOHAMMAD ANEZ 1 82'
- KOURDOGHLI Khaled
 - MF ABRAHAM Elmar
- MF YOUSSEF Fahad
- ALKHOULI Moaiad
- FW YAKOUB Antonio





Distribution in the Final Third







STARTING

- SINGH Gurpreet GK 1
- 1' BHEKE Rahul
 - **BOSE Subhasish** DF
- **↓ 47'** JHINGAN Sandesh
 - MISHRA Akash
 - **↓ 64'** SINGH Manvir FW
 - (C) CHHETRI Sunil FW 11 (2)
- **26'** MAHESH Naorem MF 14
- CHHANGTE Lallianzuala MF 17 APUIA RALTE Lalengmawia
 - **↓ 64'** TANGRI Deepak MF 25

SUBSTITUTES

- GK 13 KAITH Vishal GK 23 SINGH Amrinder
- LAL Chungnunga
- ↑ 81' THAPA Anirudh MF 7
- WANGJAM Suresh MF 8
 - **FERNANDES Brandon** MF 10
 - **COLACO Liston** MF 12
 - SINGH Udanta MF 15
 - **KP Rahul** MF 16
 - SAMAD Sahal Abdul MF 18
 - **KOTAL Pritam** DF 20
- POOJARY Nikhil **1** 47' 21
 - SINGH Mehtab DF 22
- PARTAP SINGH Vikram FW 24
- - **PANDITA Ishan**

Match Summary - Key Statistics





India



Possession

Total	44.3%	16.8%	38.9%	Total
1		Goals		0
20 (4)		Attempts at Goal (On Target)		9 (1)
346 (257)		Total Passes (Complete)		318 (241)
74 %		Pass Completion %		76 %
77		Completed Line Breaks		59
8		Defensive Line Breaks		5
121		Receptions in the Final Third		72
35		Crosses		14
15		Ball Progressions		8
146 (36)	Defensiv	ve Pressures Applied (Direct Pressur	res)	204 (53)
50		Forced Turnovers		64
101		Second Balls		68
105.1 km		Total Distance Covered		105.8 km
6.2 km	Zone 4	4 – Low Speed Sprinting: 20-25 km/ł	h	6.2 km

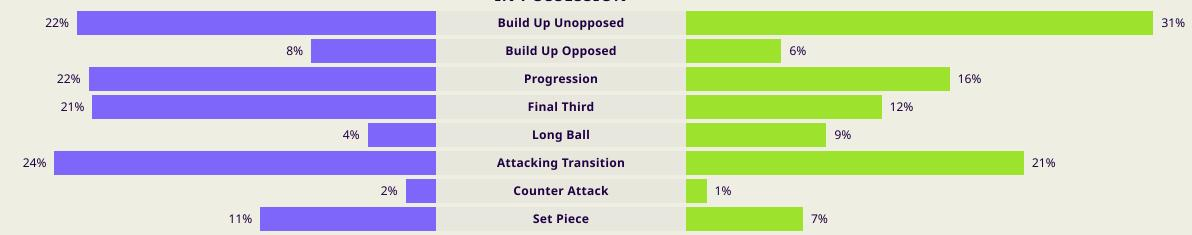


Phases of Play

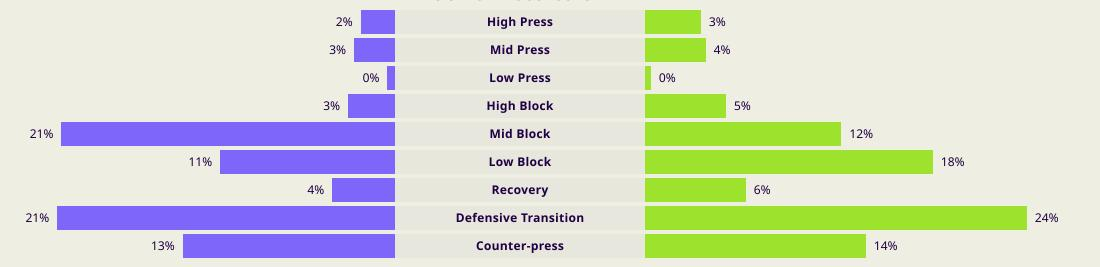








OUT OF POSSESSION



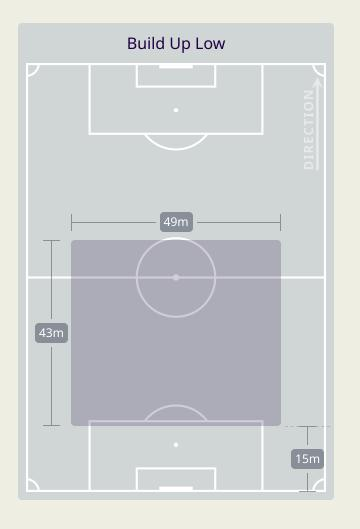


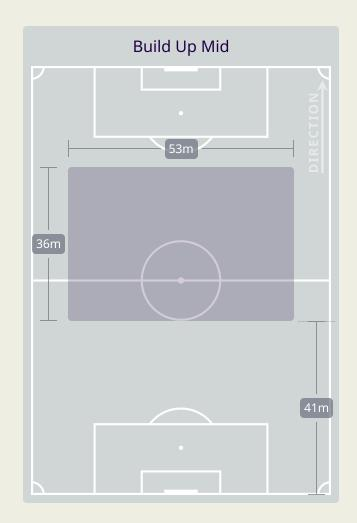
IN POSSESSION

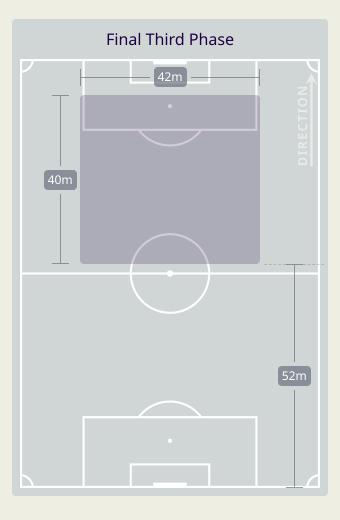


In Possession Line Height & Team Length



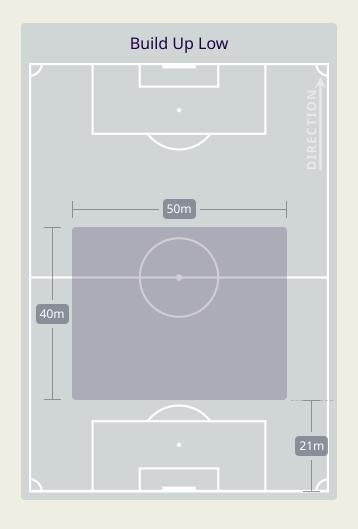


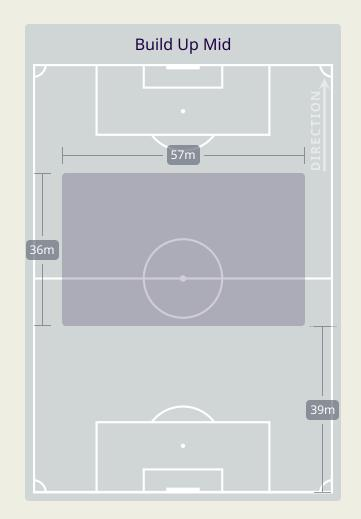


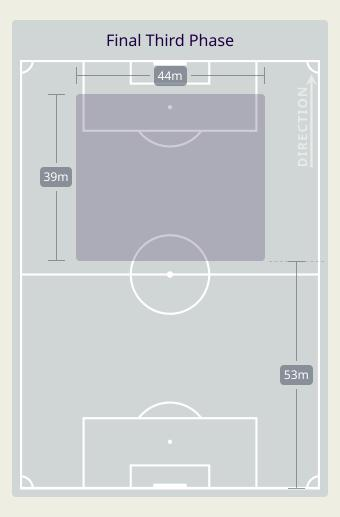


In Possession Line Height & Team Length





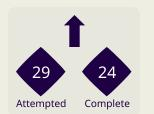







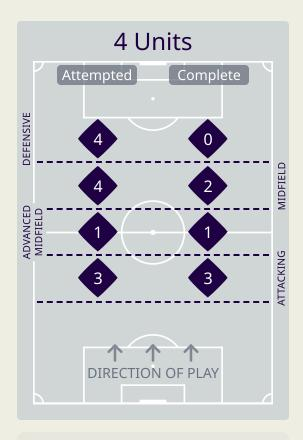
Attempted Line Breaks

133

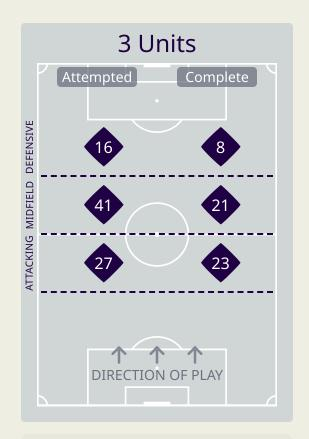




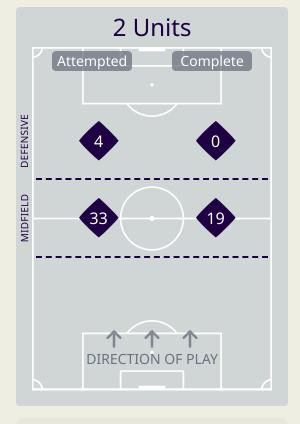




Attempted Line Breaks	12
Inside Shape	7
Outside Shape	5



Attempted Line Breaks	84
Inside Shape	53
Outside Shape	31



Attempted Line Breaks	37
Inside Shape	26
Outside Shape	11

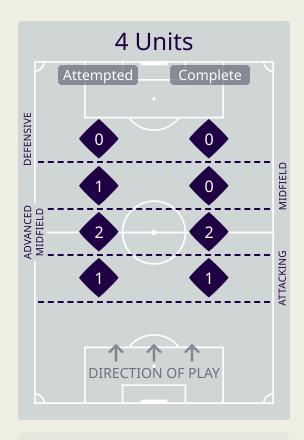


Attempted Line Breaks 102

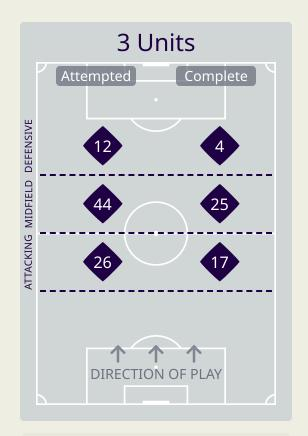




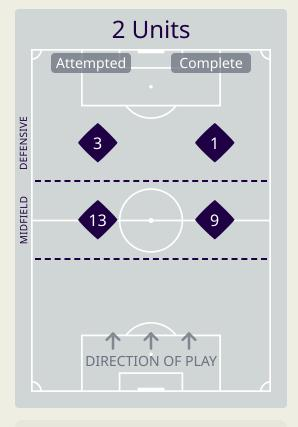




Attempted Line Breaks	4
Inside Shape	3
Outside Shape	1



Attempted Line Breaks	82
Inside Shape	51
Outside Shape	31



Attempted Line Breaks	16
Inside Shape	10
Outside Shape	6



						4 U	nits		3 Units			2 (Jnits	Direction			Distribution Type		
#	Player	Line Breaks Attempted	Line Breaks Completed	Line Break Completion %	Attacking Line	Attacking Midfield Line	Midfield Line	Defensive Line	Attacking Line	Midfield Line	Defensive Line	Midfield Line	Defensive Line	Through	Around	Over	Pass	Cross	Ball Progression
22	MADANIEH Ahmad	8	3	37%	1	0	0	0	2	2	0	3	0	0	0	8	8	0	0
2	OUSOU Aiham	13	10	76%	1				6	2	2	2		2	7	4	12		1
3	ALAJAAN Mouaiad	13	8	61%	1				2	5		5		1	4	8	12	1	
4	HAM Ezequiel	8	6	75%				1	2		1	4		2	4	2	8		
11	SABBAG Pablo																		
12	RAMADAN Ammar	5	4	80%					1	3	1			2	1	2	5		
13	KROUMA Thaer	10	7	70%					5	5				3	1	6	10		
18	ELIAS Jalil	29	17	58%			2		6	7	4	10		11	5	13	25	2	2
21	HESAR Ibrahim	3	1	33%						1	1	1				3	3		
24	OUES Ampntoul	28	13	46%		1	2	3	3	8	2	7	2	4	3	21	22	4	2
25	ALASWAD Mahmood	9	2	22%						6	1	1	1	2	2	5	7	1	1
7	KHRBIN Omar	6	5	83%						1	4		1	2	3	1	6		
9	DALI Alaa Aldin	1	1	100%						1					1		1		
14	MOHAMMAD ANEZ																		





						4 Ur	nits		3 Units			2 Units		Direction			Distribution Type		
#	Player	Line Breaks Attempted	Line Breaks Completed	Line Break Completion %	Attacking Line	Attacking Midfield Line	Midfield Line	Defensive Line	Attacking Line	Midfield Line	Defensive Line	Midfield Line	Defensive Line	Through	Around	Over	Pass	Cross	Ball Progression
1	SINGH Gurpreet	27	11	40%	1	1	1		7	10	3	4			1	26	27		
2	BHEKE Rahul	13	7	53%					6	6	1				5	8	11	1	1
3	BOSE Subhasish	15	9	60%					3	7	1	4			6	9	14		1
5	JHINGAN Sandesh	2	1	50%					2							2	2		
6	MISHRA Akash	9	7	77%		1			1	3	2	1	1	2	5	2	7	1	1
9	SINGH Manvir	1									1				1		1		
11	CHHETRI Sunil	5	5	100%						4	1			2	2	1	5		
14	MAHESH Naorem	4	2	50%						2	2			1	2	1	2	1	1
17	CHHANGTE Lallianzuala	3	1	33%						2			1		2	1	2		1
19	APUIA RALTE Lalengmawia	5	3	60%					1			3	1	2	2	1	4	1	
25	TANGRI Deepak	1	1	100%					1					1			1		
7	THAPA Anirudh	4	3	75%						3		1			2	2	4		
8	WANGJAM Suresh	5	3	60%					2	3				1	2	2	5		
15	SINGH Udanta	2	2	100%						2					1	1	2		
18	SAMAD Sahal Abdul	1	1	100%							1				1		1		
21	POOJARY Nikhil	5	3	60%					3	2					1	4	5		

Passing Networks



# Passes From ↓ to →	MADANIEH Ahmad	OUSOU Aiham	ALAJAAN Mouaiad			RAMADAN Ammar	KROUMA Thaer	ELIAS Jalil	HESAR Ibrahim	OUES Ampntoul	ALASWAD Mahmood	KHRBIN Omar	DALI Alaa Aldin	MOHAMMAD ANEZ
22 MADANIEH Ahmad		6	1	0	0	0	2	0	0	2	0	0	0	0
2 OUSOU Aiham	2		2	6		1	3	4		5	6			
3 ALAJAAN Mouaiad	1	2		5	0	4	5	4	2				2	1
4 HAM Ezequiel		2	8		0	1	3	6	1	7	1	1	1	
11 SABBAG Pablo						0								
12 RAMADAN Ammar				2	1		0	2		2	2			
13 KROUMA Thaer	1	2	6	2		2		2	1	1	1			
18 ELIAS Jalil		2	7	4	2	3	2		3	5	4	2	1	2
21 HESAR Ibrahim			2	2		1		2		1	4	3		
24 OUES Ampntoul		3		2		1	1	2	1		8	3		
25 ALASWAD Mahmood			1	1				5	3	7		0		
7 KHRBIN Omar				1		1		2	3		3		0	1
9 DALI Alaa Aldin				1					1			2		0
14 MOHAMMAD ANEZ		2	1							1				

Top 5	Player to Player F	Passers
Player	Passed To	% of Total Team Passes
HAM Ezequiel	ALAJAAN Mouaiad	3.4%
OUES Ampntoul	ALASWAD Mahmood	3.4%
HAM Ezequiel	OUES Ampntoul	3%
ELIAS Jalil	ALAJAAN Mouaiad	3%
ALASWAD Mahmood	OUES Ampntoul	3%

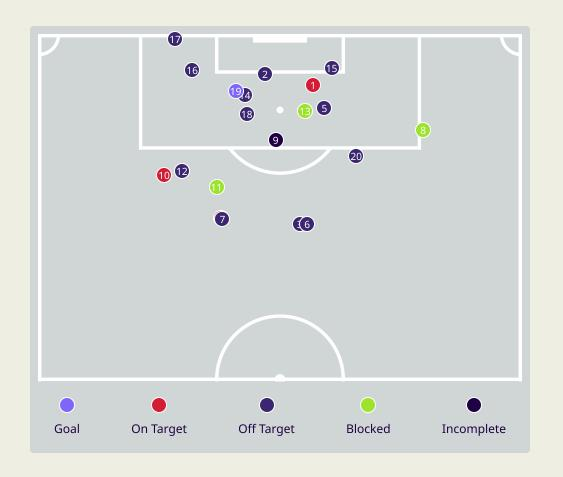
Passing Networks

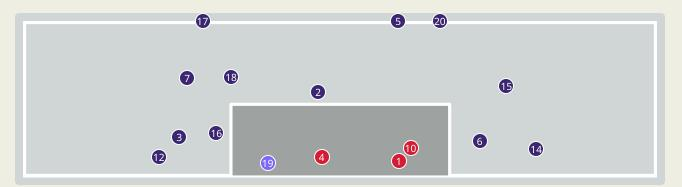


# Passes From \downarrow to \rightarrow	SINGH Gurpreet	BHEKE Rahul	BOSE Subhasish	JHINGAN Sandesh	MISHRA Akash	SINGH Manvir	CHHETRI Sunil	MAHESH Naorem	CHHANGTE Lallianzuala	APUIA RALTE Lalengmawia	TANGRI Deepak	159565	THAPA Anirudh	WANGJAM Suresh	SINGH Udanta	SAMAD Sahal Abdul	POOJARY Nikhil
1 SINGH Gurpreet		2	8	1	3	1			3						2		2
2 BHEKE Rahul	4		6	1		1	2		2	1				2	3		
3 BOSE Subhasish	4	5		6	9		1	2	1	3	1		2	1			
5 JHINGAN Sandesh	3	3	5		0	0		1		4							
6 MISHRA Akash	3		5	1		1	2	2	5	1			2	1			
9 SINGH Manvir					1		1	2		1							
11 CHHETRI Sunil					1	1		0	4	4	1		1		1	2	1
14 MAHESH Naorem				1	1	1	0		1	1							
17 CHHANGTE Lallianzuala		4	2		2		3	3		0	1						
19 APUIA RALTE Lalengmawia	1	2	6	2	2		3		2		2			1		1	
25 TANGRI Deepak		1	2		1			1		1		0					
0 159565											0		0	0			
7 THAPA Anirudh		1	2		3				1			0		0	1		
8 WANGJAM Suresh		2	1										2		2	1	4
15 SINGH Udanta	1					1				1				1		0	3
18 SAMAD Sahal Abdul															1		1
21 POOJARY Nikhil	1	2	0	0	0	0	0	0	0	0	0	0	0	0	1	1	

Top 5 Player to Player Passers					
Player	Passed To	% of Total Team Passes			
BOSE Subhasish	MISHRA Akash	4.1%			
SINGH Gurpreet	BOSE Subhasish	3.6%			
BHEKE Rahul	BOSE Subhasish	2.7%			
BOSE Subhasish	JHINGAN Sandesh	2.7%			
APUIA RALTE Lalengmawia	BOSE Subhasish	2.7%			







Key	Outcome	Shots
•	Goals	1
•	On Target	3
•	Off Target	12
•	Blocked	3
•	Incomplete	1

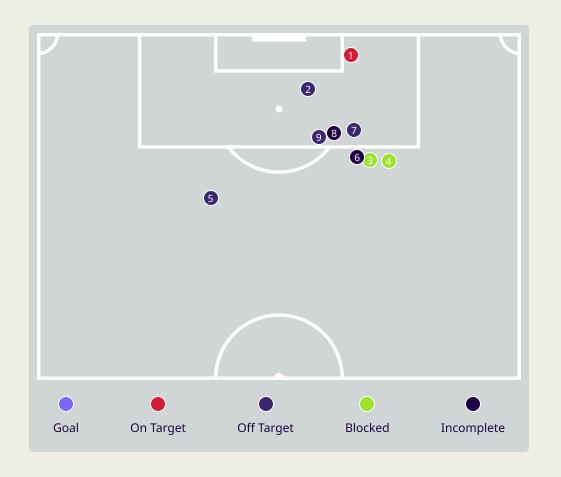



Time	Player	Outcome	Body Part	Delivery Type
6	11 SABBAG Pablo	On Target - Saved	Head	Corner
6	2 OUSOU Aiham	Off Target	Head	Cross
13	4 HAM Ezequiel	Off Target	Right Foot	Pass
18	21 HESAR Ibrahim	On Target - Saved	Left Foot	Tackle
18	4 HAM Ezequiel	Deflected Off Target - Defensive Event	Right Foot	Other
19	4 HAM Ezequiel	Deflected Off Target - Defensive Event	Right Foot	Pass
19	3 ALAJAAN Mouaiad	Off Target	Left Foot	Loose Ball
22	11 SABBAG Pablo	Incomplete - Blocked	Right Foot	Other
26	21 HESAR Ibrahim	Incomplete - Player On Ball Error	Right Foot	Loose Ball
38	12 RAMADAN Ammar	On Target - Saved	Right Foot	Pass
47	4 HAM Ezequiel	Incomplete - Blocked	Right Foot	Pass
47	3 ALAJAAN Mouaiad	Deflected Off Target - Defensive Event	Left Foot	Pass
50	7 KHRBIN Omar	Incomplete - Blocked	Right Foot	Pass
50	21 HESAR Ibrahim	Off Target	Head	Cross
61	7 KHRBIN Omar	Off Target	Head	Cross
67	12 RAMADAN Ammar	Off Target	Left Foot	Pass
73	9 DALI Alaa Aldin	Off Target - Saved	Left Foot	Loose Ball



Time	Player	Outcome	Body Part	Delivery Type
74	2 OUSOU Aiham	Off Target	Right Foot	Cross
75	7 KHRBIN Omar	On Target - Goal	Right Foot	Pass
79	18 ELIAS Jalil	Off Target	Right Foot	Ball Progression







Key	Outcome	Shots
•	Goals	0
•	On Target	1
•	Off Target	4
	Blocked	2
•	Incomplete	2

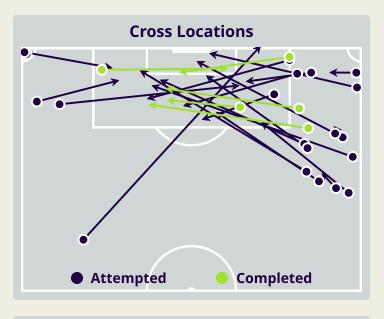


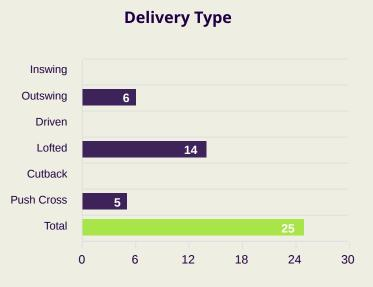


Time	Player	Outcome	Body Part	Delivery Type
3	14 MAHESH Naorem	On Target - Saved	Right Foot	Pass
23	11 CHHETRI Sunil	Off Target	Head	Cross
31	19 APUIA RALTE Lalengmawia	Incomplete - Blocked	Right Foot	Pass
33	17 CHHANGTE Lallianzuala	Incomplete - Blocked	Left Foot	Loose Ball
51	11 CHHETRI Sunil	Off Target	Left Foot	Other
66	18 SAMAD Sahal Abdul	Incomplete - Defensive Event	Right Foot	Pass
88	2 BHEKE Rahul	Off Target	Head	Freekick
97	2 BHEKE Rahul	Incomplete - Player On Ball Error	Right Foot	Other
97	2 BHEKE Rahul	Deflected Off Target - Defensive Event	Right Foot	Loose Ball

Crosses (Open Play)









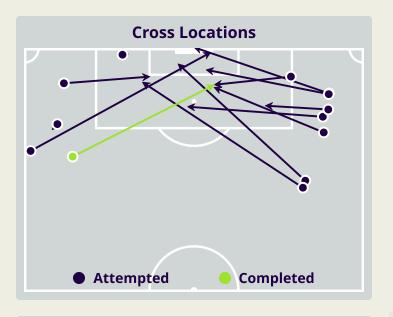


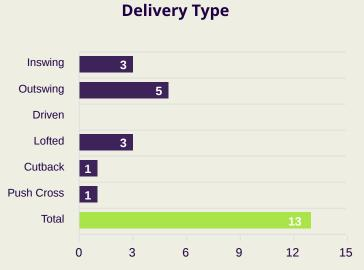
#	Player	Inswing	Outswing	Driven	Lofted	Cutback	Push Cross	Total Attempted
22	MADANIEH Ahmad	0	0	0	0	0	0	0
2	OUSOU Aiham							
3	ALAJAAN Mouaiad				2		1	3
4	HAM Ezequiel							
11	SABBAG Pablo							
12	RAMADAN Ammar							
13	KROUMA Thaer				3			3
18	ELIAS Jalil		1		1			2
21	HESAR Ibrahim		1				2	3
24	OUES Ampntoul				6		1	7
25	ALASWAD Mahmood		4		1		1	6
7	KHRBIN Omar				1			1
9	DALI Alaa Aldin							
14	MOHAMMAD ANEZ							

Crosses (Open Play)









Cross Zones				
	1	•	1	
4				7
	(



#	Player	Inswing	Outswing	Driven	Lofted	Cutback	Push Cross	Total Attempted
1	SINGH Gurpreet	0	0	0	0	0	0	0
2	BHEKE Rahul				1			1
3	BOSE Subhasish							
5	JHINGAN Sandesh							
6	MISHRA Akash				1			1
9	SINGH Manvir							
11	CHHETRI Sunil							
14	MAHESH Naorem		1					1
17	CHHANGTE Lallianzuala	2	2			1		5
19	APUIA RALTE Lalengmawia		1					1
25	TANGRI Deepak							
7	THAPA Anirudh							
8	WANGJAM Suresh							
15	SINGH Udanta	1	1				1	3
18	SAMAD Sahal Abdul							
21	POOJARY Nikhil				1			1

Offering to Receive

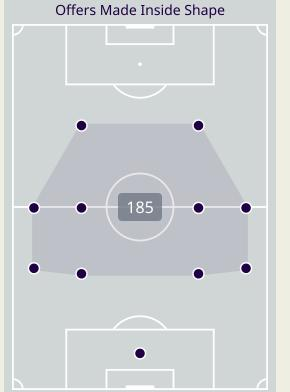














#	Player	Offers Made	Offers Received	% Made & Received
22	MADANIEH Ahmad	0	0	0%
2	OUSOU Aiham	6	2	33.3%
3	ALAJAAN Mouaiad	21	7	33.3%
4	HAM Ezequiel	31	11	35.5%
11	SABBAG Pablo	21	2	9.5%
12	RAMADAN Ammar	42	7	16.7%
13	KROUMA Thaer	6	4	66.7%
18	ELIAS Jalil	41	9	22%
21	HESAR Ibrahim	82	9	11%
24	OUES Ampntoul	39	12	30.8%
25	ALASWAD Mahmood	39	8	20.5%
7	KHRBIN Omar	16	7	43.8%
9	DALI Alaa Aldin	11	3	27.3%
14	MOHAMMAD ANEZ	1	1	100%

18
Offers Made in Defensive Third

135

Offers Made in Middle Third

Offering to Receive



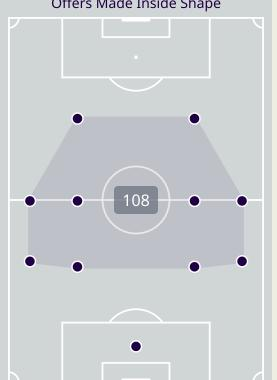


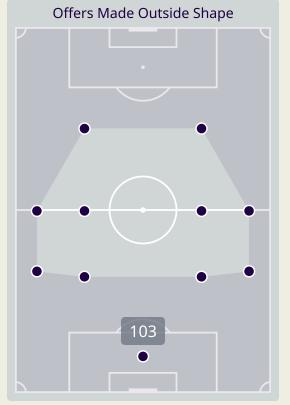












iotal offers made	iotal Officia Reserved
94 Offers Made in Final Third	Offers Made Inside Shape
94 Offers Made in Middle Third	108
Offers Made in Defensive Third	

#	Player	Offers Made	Offers Received	% Made & Received
1	SINGH Gurpreet	0	0	0%
2	BHEKE Rahul	3	0	0%
3	BOSE Subhasish	7	5	71.4%
5	JHINGAN Sandesh	4	3	75%
6	MISHRA Akash	13	3	23.1%
9	SINGH Manvir	14	3	21.4%
11	CHHETRI Sunil	6	3	50%
14	MAHESH Naorem	21	4	19%
17	CHHANGTE Lallianzuala	33	10	30.3%
19	APUIA RALTE Lalengmawia	32	11	34.4%
25	TANGRI Deepak	5	3	60%
7	THAPA Anirudh	10	3	30%
8	WANGJAM Suresh	16	4	25%
15	SINGH Udanta	31	7	22.6%
18	SAMAD Sahal Abdul	7	2	28.6%
21	POOJARY Nikhil	9	3	33.3%

Movement to Receive



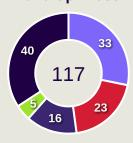
Movement Types by Phase



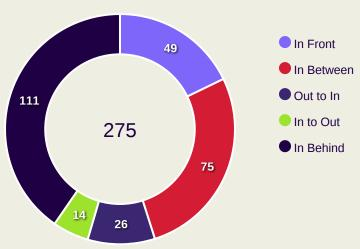
Progression Phase



Build Up Phase

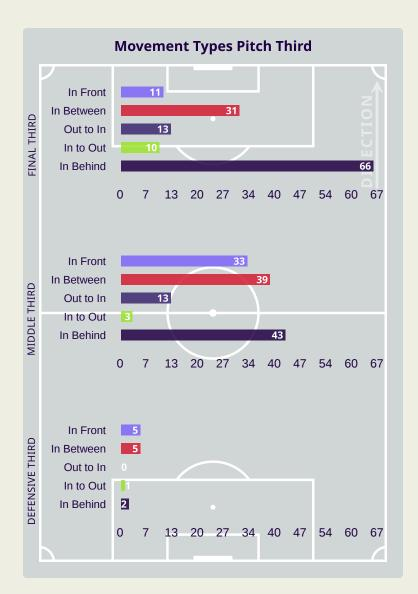


All Movement Types



Top Ranked Players

Туре	Player	Movements
In Front	4 HAM Ezequiel	16
In Between	21 HESAR Ibrahim	29
Out to In	12 RAMADAN Ammar	7
In to Out	21 HESAR Ibrahim	5
In Behind	21 HESAR Ibrahim	28



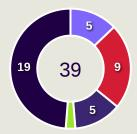
Movement to Receive



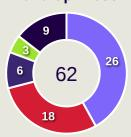
Movement Types by Phase



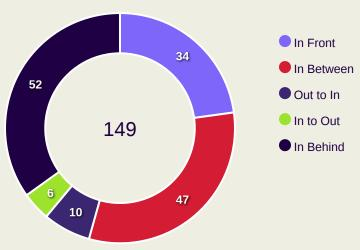
Progression Phase



Build Up Phase

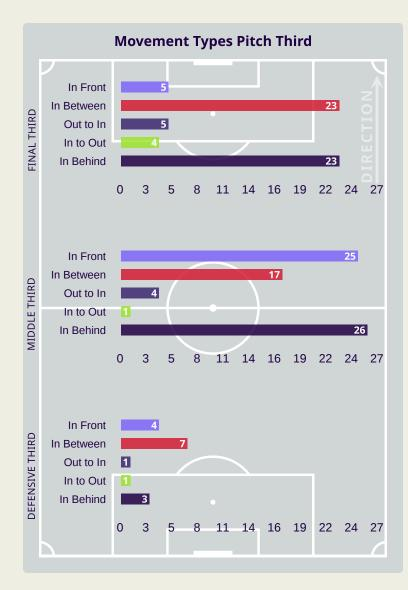






Top Ranked Players

Туре	Player	Movements
In Front	19 APUIA RALTE Lalengmawia	11
In Between	19 APUIA RALTE Lalengmawia	13
Out to In	11 CHHETRI Sunil	3
In to Out	15 SINGH Udanta	3
In Behind	17 CHHANGTE Lallianzuala	13





OUT OF POSSESSION



Defensive Actions





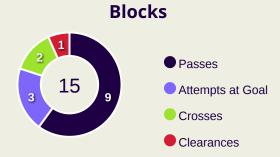




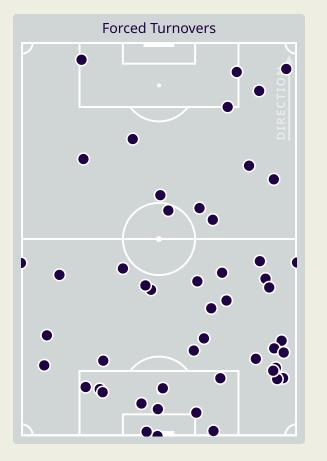


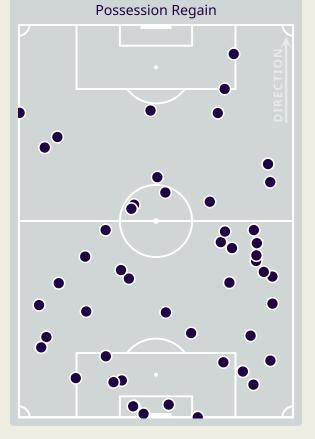














Most Possession Regains
10
ELIAS Jalil RIGHT CENTRE MIDFIELD

#	Player	Total Possession Regains
22	MADANIEH Ahmad	6
2	OUSOU Aiham	7
3	ALAJAAN Mouaiad	4
4	HAM Ezequiel	6
11	SABBAG Pablo	
12	RAMADAN Ammar	1
13	KROUMA Thaer	4
18	ELIAS Jalil	10
21	HESAR Ibrahim	5
24	OUES Ampntoul	3
25	ALASWAD Mahmood	7
7	KHRBIN Omar	1
9	DALI Alaa Aldin	
14	MOHAMMAD ANEZ	1

Defensive Actions





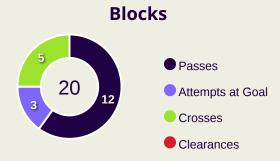




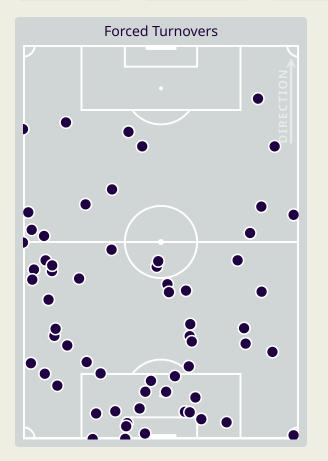


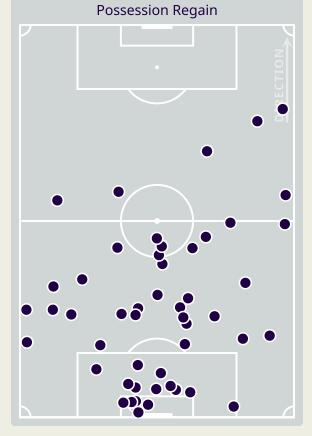




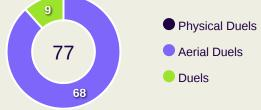












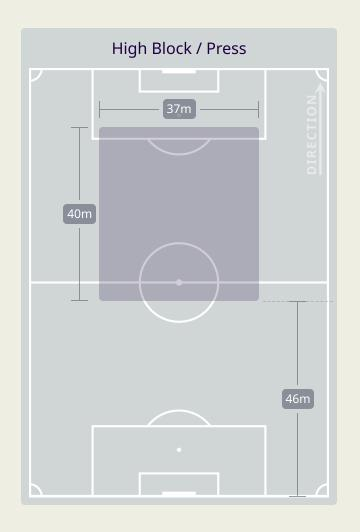
Most Possession Regains

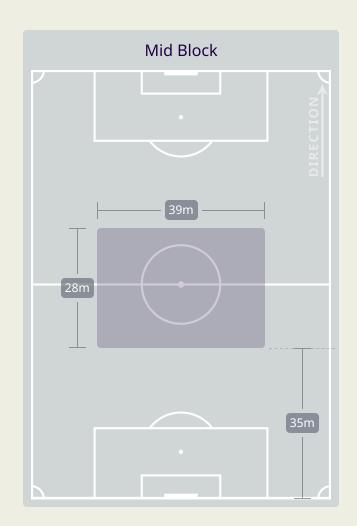
SINGH Gurpreet GOALKEEPER

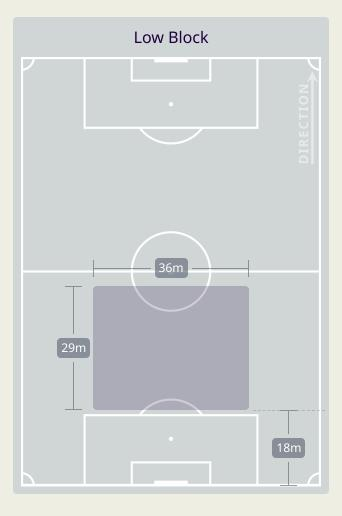
#	Player	Total Possession Regains
1	SINGH Gurpreet	12
2	BHEKE Rahul	5
3	BOSE Subhasish	6
5	JHINGAN Sandesh	4
6	MISHRA Akash	10
9	SINGH Manvir	
11	CHHETRI Sunil	1
14	MAHESH Naorem	5
17	CHHANGTE Lallianzuala	1
19	APUIA RALTE Lalengmawia	6
25	TANGRI Deepak	8
7	THAPA Anirudh	1
8	WANGJAM Suresh	
15	SINGH Udanta	1
18	SAMAD Sahal Abdul	
21	POOJARY Nikhil	2

Defensive Line Height & Team Length



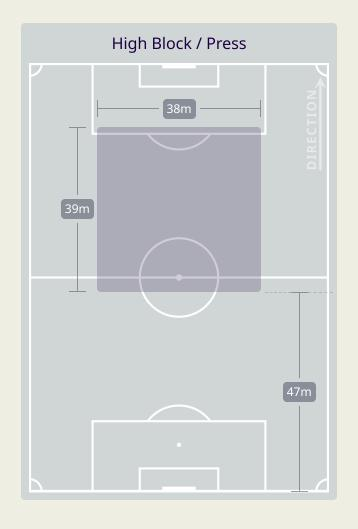


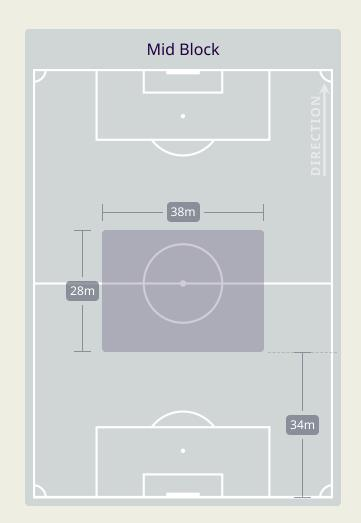


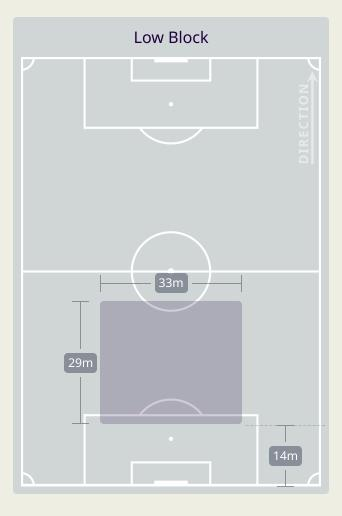


Defensive Line Height & Team Length







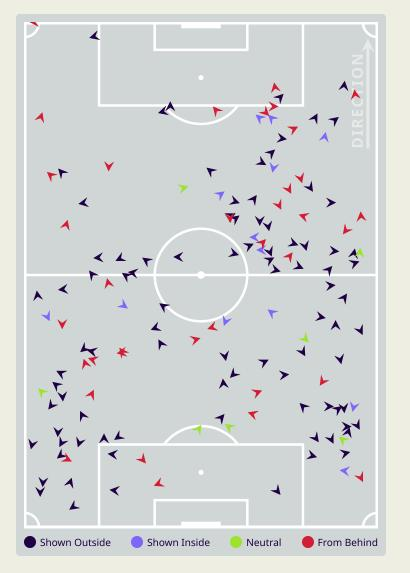


Defensive Pressure





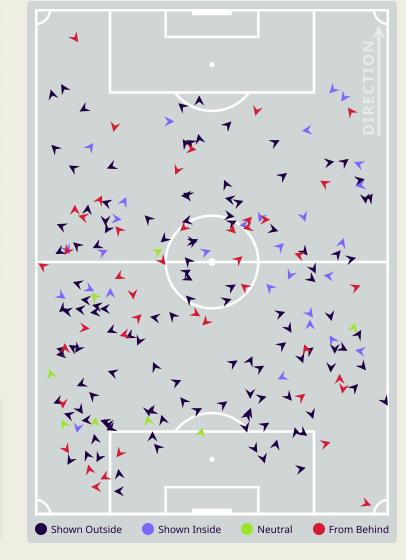








Most Direct Pressures MAHESH Naorem ATTACKING MIDFIELD LEFT





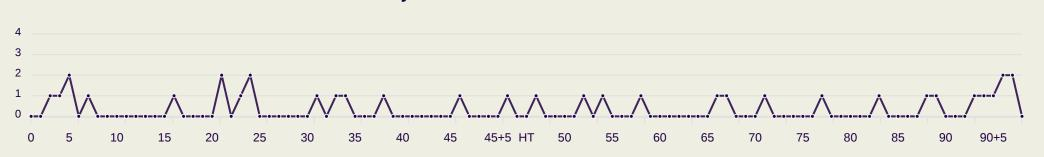
GOALKEEPING



Goalkeeping Involvement



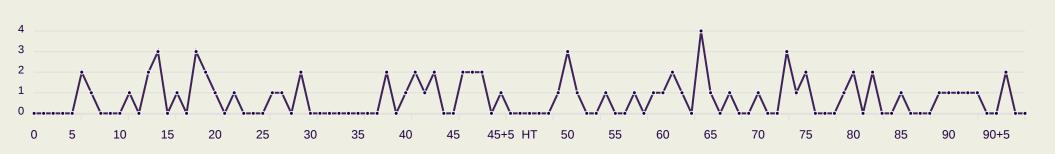
Syria GK Involvement Timeline







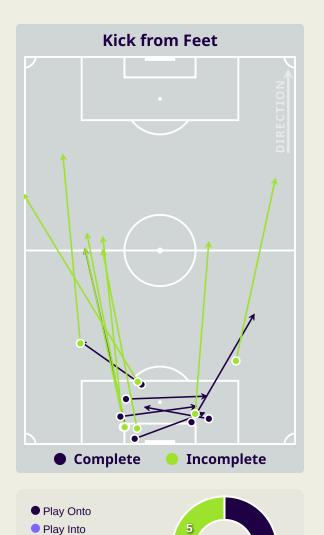
India GK Involvement Timeline





Goalkeeping Distribution



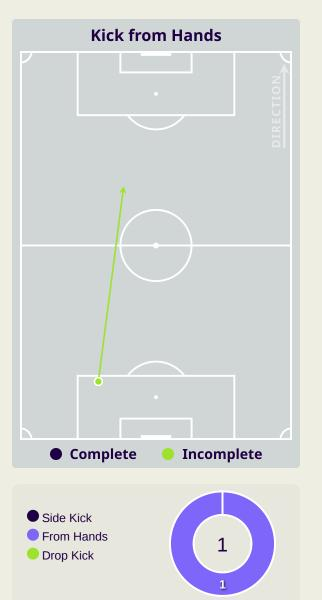


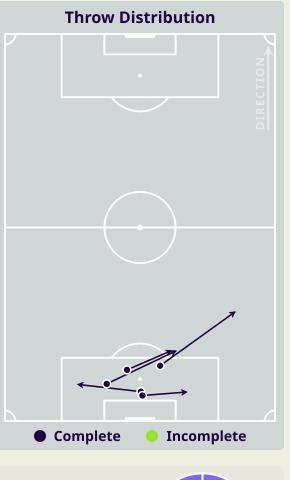
Play Around

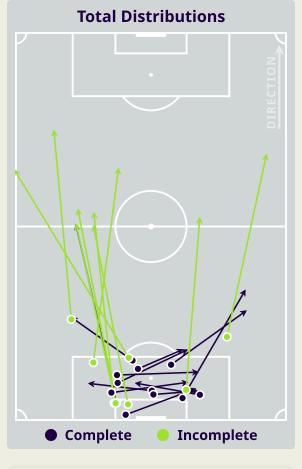
Play Through

Play Beyond

Other



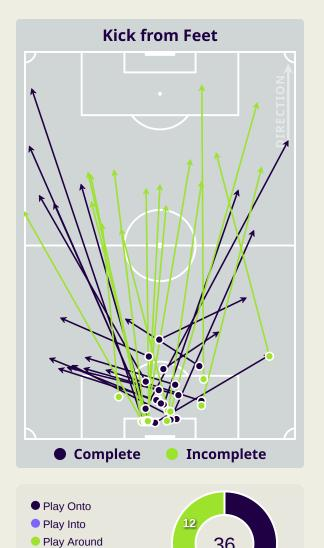






Goalkeeping Distribution

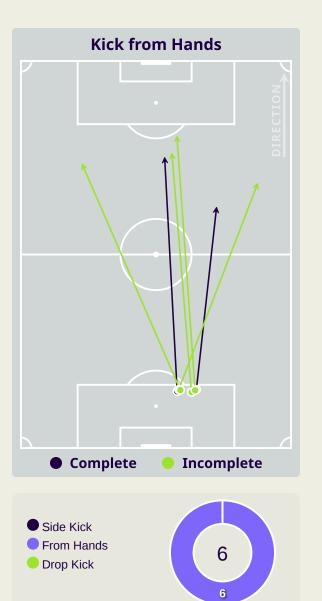


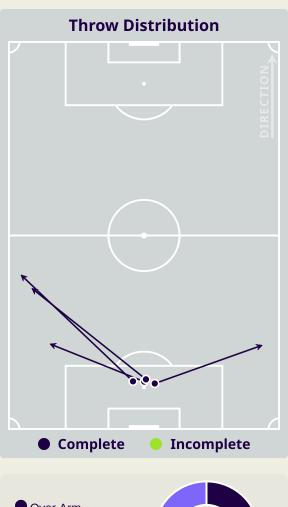


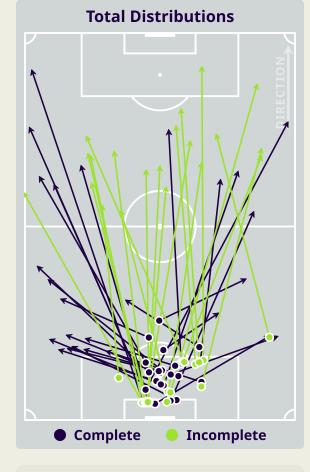
Play Through

Play Beyond

Other





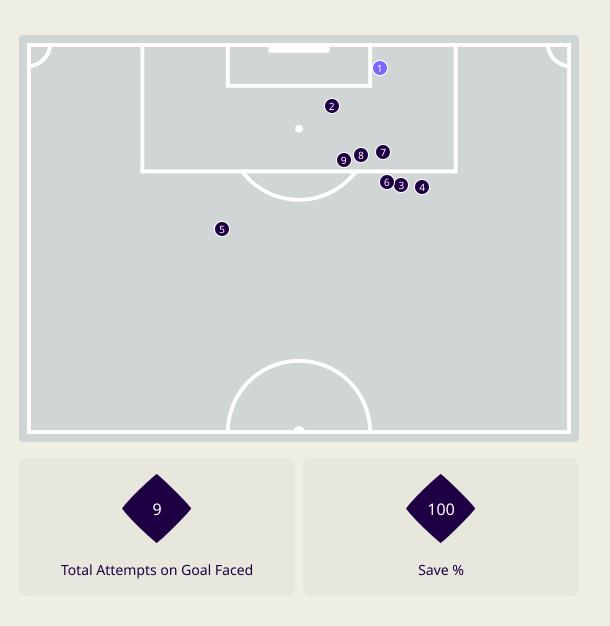


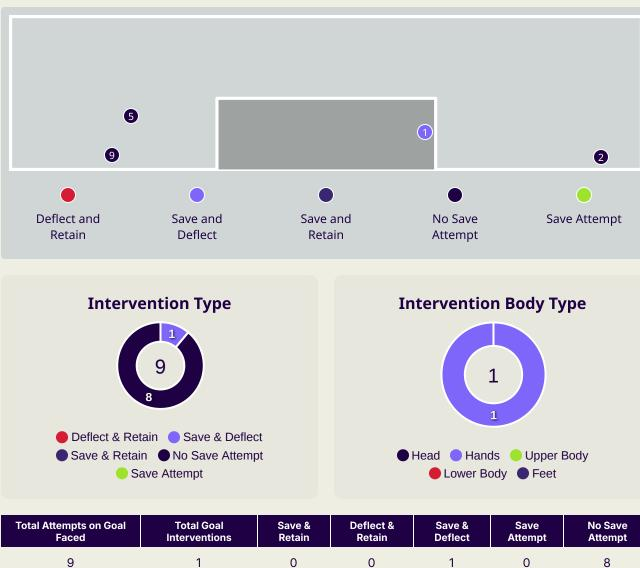




Goal Prevention

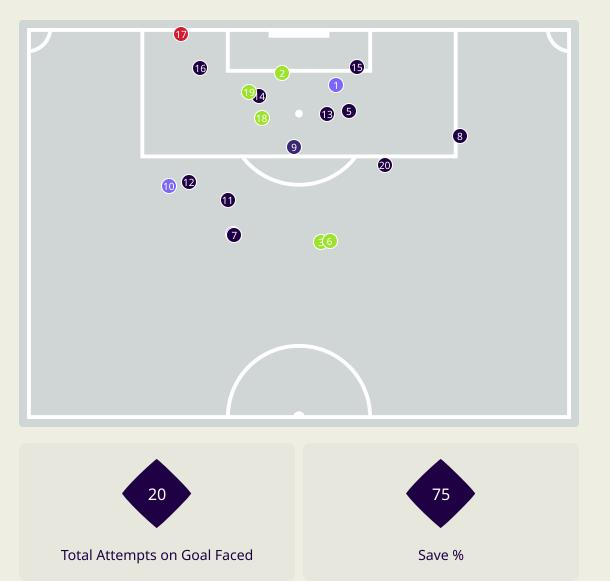


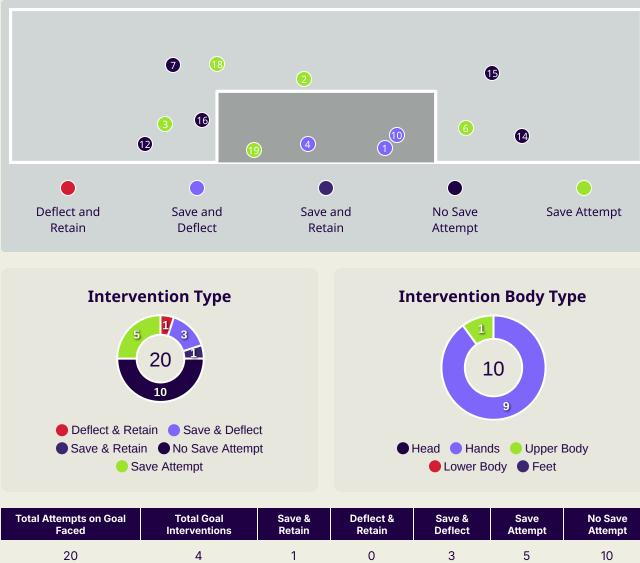




Goal Prevention




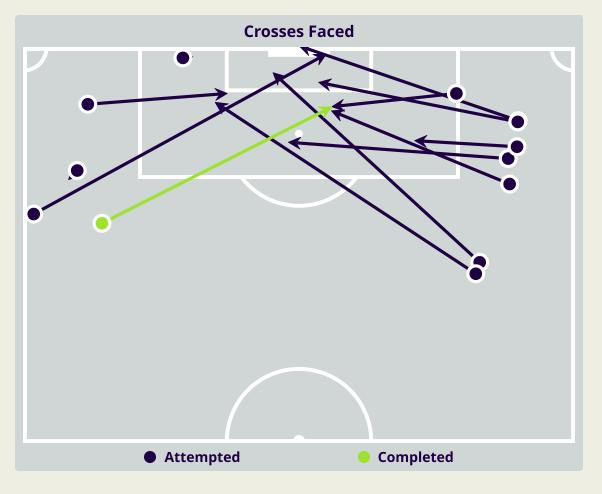




Aerial Control








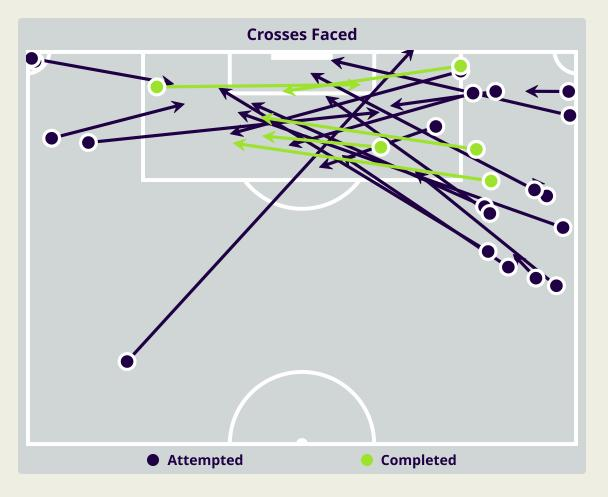
Delivery Types Faced

Total	In Swing	Out Swing	Driven	Driven Lofted		Push	
14	3	5		4	1	1	

Aerial Control







Delivery Types Faced

Total	In Swing	Out Swing	Driven	Lofted	Cutback	Push
35	2	14		14		5



SET PLAYS



Set Plays



Free Kicks	
Туре	Total
Direct	18
Direct (on target)	
Direct (off target)	
Indirect	4



Corners									
Delivery Type	From Left Side	From Right Side	Total						
Direct to Area	2	5	7						
Short	2		2						
Edge of Penalty Area									

Corners	
Delivery Style	Total
Inswing	2
Outswing	5
Driven	

Set Plays



Free Kicks						
Туре	Total					
Direct	10					
Direct (on target)						
Direct (off target)						
Indirect						



Corners									
Delivery Type	From Left Side	From Right Side	Total						
Direct to Area	1		1						
Short		2	2						
Edge of Penalty Area									

Corners	S
Delivery Style	Total
Inswing	
Outswing	
Driven	



INDIVIDUAL DATA IN POSSESSION



In Possession - Distributions





#	Player	Passes Attempted	Passes Completed	Pass Completion %	Switches of Play	Crosses Attempted	Crosses Completed	Line Breaks Attempted	Line Breaks Completed	Line Break Completion %	Ball Progressions	Take Ons	Step Ins	Attempts at Goal	Goals
22	MADANIEH Ahmad	21	12	57%	0	0	0	8	3	37%	0	0	0	0	0
2	OUSOU Aiham	34	29	85%				13	10	76%	3		3	2	
3	ALAJAAN Mouaiad	37	31	84%	1	6		13	8	61%				2	
4	HAM Ezequiel	39	31	79%	2			8	6	75%				4	
11	SABBAG Pablo	2												2	
12	RAMADAN Ammar	14	10	71%				5	4	80%				2	
13	KROUMA Thaer	26	21	81%	2	3	2	10	7	70%	1		1		
18	ELIAS Jalil	55	40	73%	2	9	3	29	17	58%	2	1	1	1	
21	HESAR Ibrahim	21	15	71%	1	3	1	3	1	33%				3	
24	OUES Ampntoul	48	31	65%		7		28	13	46%	7	1	6		
25	ALASWAD Mahmood	27	18	67%		6	1	9	2	22%	2	1	1		
7	KHRBIN Omar	14	11	79%		1		6	5	83%				3	1
9	DALI Alaa Aldin	4	4	100%				1	1	100%				1	
14	MOHAMMAD ANEZ	4	4	100%											

In Possession - Offers & Receptions



		Offer movement types							
# Player	Total Offers	In Front	In Between	Out to In	In to Out	In Behind	No Movement	Offers Received	
22 MADANIEH Ahmad									
2 OUSOU Aiham	6	1	1				4	2	
3 ALAJAAN Mouaiad	21	5	1			6	9	7	
4 HAM Ezequiel	31	16	6	3	1	2	3	11	
11 SABBAG Pablo	21		6			12	3	2	
12 RAMADAN Ammar	42	4	5	7	2	16	8	7	
13 KROUMA Thaer	6					2	4	4	
18 ELIAS Jalil	41	10	12	2	1	8	8	9	
21 HESAR Ibrahim	82	2	29	6	5	28	12	9	
24 OUES Ampntoul	39	9	3	1		5	21	12	
25 ALASWAD Mahmood	39	1	2	7	2	20	7	8	
7 KHRBIN Omar	16		9		3	4		7	
9 DALI Alaa Aldin	11		1			8	2	3	
14 MOHAMMAD ANEZ	1	1						1	

In Possession - Distributions





#	Player	Passes Attempted	Passes Completed	Pass Completion %	Switches of Play	Crosses Attempted	Crosses Completed	Line Breaks Attempted	Line Breaks Completed	Line Break Completion %	Ball Progressions	Take Ons	Step Ins	Attempts at Goal	Goals
1	SINGH Gurpreet	46	26	57%	0	0	0	27	11	40%	0	0	0	0	0
2	BHEKE Rahul	30	22	73%		1		13	7	53%	1		1	3	
3	BOSE Subhasish	46	36	78%				15	9	60%	1		1		
5	JHINGAN Sandesh	17	16	94%				2	1	50%					
6	MISHRA Akash	35	31	89%		1		9	7	77%	1		1		
9	SINGH Manvir	10	5	50%				1							
11	CHHETRI Sunil	18	16	89%				5	5	100%				2	
14	MAHESH Naorem	9	5	56%		1	1	4	2	50%	2	2		1	
17	CHHANGTE Lallianzuala	23	16	70%		6	1	3	1	33%	1		1	1	
19	APUIA RALTE Lalengmawia	26	22	85%		1		5	3	60%				1	
25	TANGRI Deepak	7	6	86%				1	1	100%					
7	THAPA Anirudh	10	9	90%				4	3	75%					
8	WANGJAM Suresh	16	12	75%				5	3	60%					
15	SINGH Udanta	9	8	89%		3		2	2	100%	1	1			
18	SAMAD Sahal Abdul	3	2	67%				1	1	100%				1	
21	POOJARY Nikhil	13	9	69%		1		5	3	60%	1		1		

In Possession - Offers & Receptions





		Offer movement types							
# Player	Total Offers	In Front	In Between	Out to In	In to Out	In Behind	No Movement	Offers Received	
1 SINGH Gurpreet									
2 BHEKE Rahul	3	2					1		
3 BOSE Subhasish	7	1					6	5	
5 JHINGAN Sandesh	4						4	3	
6 MISHRA Akash	13					4	9	3	
9 SINGH Manvir	14		2			12		3	
11 CHHETRI Sunil	6		1	3			2	3	
14 MAHESH Naorem	21		3	3		7	8	4	
17 CHHANGTE Lallianzuala	33	2	7			13	11	10	
19 APUIA RALTE Lalengmawia	32	11	13				8	11	
25 TANGRI Deepak	5	2	1		2			3	
7 THAPA Anirudh	10	4	3			1	2	3	
8 WANGJAM Suresh	16	9	5		1		1	4	
15 SINGH Udanta	31	1	9	3	3	7	8	7	
18 SAMAD Sahal Abdul	7	1	3	1		2		2	
21 POOJARY Nikhil	9	1				6	2	3	



INDIVIDUAL DATA OUT OF POSSESSION



Out of Possession





#	Player	Tackles Made / Won	Blocks	Interceptions	Pressing Direct	Pressing Indirect	Duels Won - Aerial	Duels Won - Physical	Possession Contests won	Clearances	Loose Ball Receptions	Pushing On	Pushing On into Pressing	Possession Regains	Possession Interrupted
22	MADANIEH Ahmad	0 / 0	0	0	0	0	0	0	0	0	2	0	0	6	0
2	OUSOU Aiham	1/0	1	1	2	1	5		5	6	12	2		7	5
3	ALAJAAN Mouaiad	3 / 0	1		5	8	3		3	6	4	13	5	4	5
4	HAM Ezequiel	3 / 1	1	1	3	13	2		2	3	9	32	5	6	2
11	SABBAG Pablo	1/0			1	9	6		6		1	2	2		
12	RAMADAN Ammar		1		3	6	1		1	1	3	9	3	1	2
13	KROUMA Thaer	1/0	2		2	2	3		3	5	9	4	1	4	4
18	ELIAS Jalil	4 / 1	5	3	5	22	3		5	2	13	21	12	10	5
21	HESAR Ibrahim	6 / 2		1	6	8	7		7	2	9	12	5	5	1
24	OUES Ampntoul	2 / 0	2		2	10	2		2	3	10	15	5	3	2
25	ALASWAD Mahmood	4 / 2	2	1	3	14	4		7		4	5	3	7	
7	KHRBIN Omar	1/1			1	6					2	3	2	1	
9	DALI Alaa Aldin				3	8					2	6	3		
14	MOHAMMAD ANEZ	2 / 0				3	2		3	1		4	2	1	2

Out of Possession





#	Player	Tackles Made / Won	Blocks	Interceptions	Pressing Direct	Pressing Indirect	Duels Won - Aerial	Duels Won - Physical	Possession Contests won	Clearances	Loose Ball Receptions	Pushing On	Pushing On into Pressing	Possession Regains	Possession Interrupted
1	SINGH Gurpreet	0 / 0	0	0	0	0	0	0	0	0	2	0	0	12	0
2	BHEKE Rahul	4 / 0		1	4	4	2		2	15	6	10	4	5	10
3	BOSE Subhasish	4 / 0	3		2	1	4		4	15	6	6		6	11
5	JHINGAN Sandesh	1/0	2	1	1	4	3		3	5	2	4	2	4	4
6	MISHRA Akash	5 / 1	1	2	4	13	1		1	4	4	34	12	10	2
9	SINGH Manvir	2/0			5	10	5		5	1	2	11	6		1
11	CHHETRI Sunil	1/0			1	11	2		2	1	4	10	1	1	1
14	MAHESH Naorem	4 / 0	5		9	21	1		2			10	6	5	1
17	CHHANGTE Lallianzuala	5 / 0	1	1	8	27					7	15	10	1	4
19	APUIA RALTE Lalengmawia	2/0	4	1	5	22				4	7	29	5	6	4
25	TANGRI Deepak	6 / 0	4		7	11	2		2	11	1	14	3	8	8
7	THAPA Anirudh	1/0		1	1	3	1		1		1	2		1	1
8	WANGJAM Suresh		1		1	2				2	7	1			2
15	SINGH Udanta					10	4		5	4	2	5	4	1	3
18	SAMAD Sahal Abdul				1	6			1		2	4	2		
21	POOJARY Nikhil	2/0	2		4	6				1	2	8	5	2	1



INDIVIDUAL DATA PHYSICAL



Physical Data





#	Player	Total Distance (m)	Zone 1: 0-7 km/h (m)	Zone 2: 7-15 km/h (m)	Zone 3: 15-20 km/h (m)	Zone 4: 20-25 km/h (m)	Zone 5: 25+ km/h (m)	High Speed Runs (Zone 4)	Sprints (Zone 5)	Top Speed (km/h)
22	MADANIEH Ahmad	4986.2	4028.6	842.0	76.0	36.0	3.6	3.0	1.0	25.7
2	OUSOU Aiham	10023.9	3717.4	4418.9	1166.6	438.8	282.2	59.0	14.0	33.4
3	ALAJAAN Mouaiad	9893.8	4025.8	3635.5	1384.4	668.3	179.8	79.0	14.0	29.8
4	HAM Ezequiel	9816.5	3583.6	4402.1	1375.2	337.8	117.9	49.0	7.0	31.8
11	SABBAG Pablo	5139.9	2160.2	1921.2	573.9	340.6	144.0	42.0	13.0	32.3
12	RAMADAN Ammar	7597.0	2957.2	3194.5	933.3	384.9	127.1	48.0	9.0	32.5
13	KROUMA Thaer	9174.8	4329.5	3314.1	895.5	446.0	189.6	52.0	10.0	29.8
18	ELIAS Jalil	11522.1	3018.1	5389.6	1949.0	1019.0	146.4	91.0	13.0	30.2
21	HESAR Ibrahim	10255.5	3832.0	4157.9	1383.4	719.5	162.7	79.0	14.0	30.0
24	OUES Ampntoul	9729.6	3454.7	4286.0	1254.8	515.7	218.5	74.0	21.0	34.5
25	ALASWAD Mahmood	9806.1	4073.9	3299.4	1263.7	747.9	421.1	95.0	29.0	30.5
7	KHRBIN Omar	4388.5	2020.8	1452.3	552.9	289.7	72.8	42.0	12.0	29.1
9	DALI Alaa Aldin	2064.8	770.8	780.9	229.8	186.6	96.7	21.0	7.0	33.1
14	MOHAMMAD ANEZ	717.4	164.9	356.7	174.5	21.3				22.6

Physical Data





#	Player	Total Distance (m)	Zone 1: 0-7 km/h (m)	Zone 2: 7-15 km/h (m)	Zone 3: 15-20 km/h (m)	Zone 4: 20-25 km/h (m)	Zone 5: 25+ km/h (m)	High Speed Runs (Zone 4)	Sprints (Zone 5)	Top Speed (km/h)
1	SINGH Gurpreet	4482.4	3467.9	940.1	65.8	8.6				21.0
2	BHEKE Rahul	9359.3	3799.0	3924.8	1063.0	402.1	170.3	49.0	16.0	31.5
3	BOSE Subhasish	9412.0	3926.7	3794.7	1177.4	396.1	117.1	50.0	9.0	31.3
5	JHINGAN Sandesh	4743.4	2024.2	1886.4	529.8	196.3	106.6	29.0	9.0	32.0
6	MISHRA Akash	9724.0	3704.4	3560.1	1372.8	647.4	439.3	92.0	27.0	34.2
9	SINGH Manvir	7856.0	2793.3	3327.6	925.7	502.4	307.1	79.0	23.0	32.8
11	CHHETRI Sunil	9711.1	4278.9	3258.9	1402.8	477.3	293.3	67.0	14.0	32.0
14	MAHESH Naorem	5981.0	1922.7	2590.7	972.4	404.0	91.2	51.0	12.0	28.6
17	CHHANGTE Lallianzuala	10659.1	3321.9	4490.2	1689.3	770.5	387.2	99.0	27.0	33.2
19	APUIA RALTE Lalengmawia	9884.9	2918.9	4124.0	1814.5	924.1	103.4	93.0	11.0	29.0
25	TANGRI Deepak	7954.2	2785.7	3521.2	1050.4	527.1	69.9	53.0	7.0	28.6
7	THAPA Anirudh	907.1	244.4	446.7	157.1	55.3	3.6	6.0	1.0	26.1
8	WANGJAM Suresh	2698.8	887.0	1163.2	450.3	187.4	10.9	18.0	1.0	27.1
15	SINGH Udanta	4680.4	1918.7	1791.3	671.2	206.6	92.5	29.0	9.0	31.6
18	SAMAD Sahal Abdul	3009.3	840.4	1354.9	513.1	231.9	69.0	21.0	4.0	31.1
21	POOJARY Nikhil	4760.5	1815.1	1763.1	719.2	254.6	208.6	42.0	15.0	29.3

